

American International Group UK Limited Annual Report and Financial Statements For the year ended 30 November 2021

Company Registration Number: 10737370

American International Group UK Limited
Annual Report and Financial Statements 30 November 2021

# **Contents**

1	Company Introduction	3
'	Strategic Report	4
	Directors' Report	23
2	Governance Report	29
_	Risk Management Report	36
	Independent Auditors' Report	44
	Statement of Comprehensive Income	53
3	Balance Sheet	55
J	Statement of Changes in Equity	57
	Notes to the Financial Statements	5.0

Annual Report and Financial Statements 30 November 2021

# **Company Introduction**

American International Group, Inc. (AIG) is a leading global insurance organisation. AIG member companies provide a wide range of property casualty insurance, life insurance, retirement solutions, and other financial services to customers in approximately 80 countries and jurisdictions. These diverse offerings include products and services that help businesses and individuals protect their assets, manage risks and provide for retirement security. AIG common stock is listed on the New York Stock Exchange.

American International Group UK Limited ("AIGUK") is the legal entity for AIG's UK General Insurance activities. AIG has a history of over 60 years in the UK, where we are one of the largest companies specialising in the UK business insurance market. With offices throughout the country, we insure many of the UK's top businesses, thousands of mid-sized and smaller companies, as well as many public sector organisations and millions of individuals.

AIG's technical expertise and innovative insurance solutions help individuals, businesses and communities reduce their risk, recover from setbacks and realise their dreams.

Annual Report and Financial Statements 30 November 2021

# Strategic Report for the year ended 30 November 2021

### **CEO Statement**

### Mr. Anthony Baldwin

2021 marked another positive step towards realising AIGUK's vision to become the leading specialist insurer in the UK market. The performance of the business further improved while significant progress has been made in refining and embedding a three-year strategy that will propel us to our future goals. The business remained resilient to the continued risks and disruption associated with the COVID-19 pandemic.

We entered 2021 with a clear focus on making further improvements to our core underwriting performance. Our financial performance shows a noteworthy improvement, attributed to a better Accident Year performance across almost all lines of business, and supported by increased premium rate and expense discipline. This gives the company a solid platform for 2022. Our continued focus on driving improvements and embedding technical pricing models, as well as progress in transforming the operating model through a Standardised Commercial Underwriting Platform (SCUP) brings us closer to our vision to be the leading specialist insurer in the UK market.

In the UK, AIG has a unique and differentiated footprint. In addition to AIGUK, London is also home to AIG's Global Specialty headquarters as well as Talbot Underwriting Limited (Talbot). These businesses provide London's broking community with a competitive offering, broad appetite and multi channels to manage client's risks.

As we looked to protect, leverage and grow our core specialist platform, we improved the mix of the business by delivering accelerated growth of higher margin lines while remediating the performance of underperforming segments. We remained focussed on delivering value to our clients and distribution partners by communicating our defined risk appetite via the "Winning With AIG" campaign. We continued to assess opportunities to partner with the Lloyd's market, and we enhanced the value of our collaboration with Talbot by implementing a dual stamp capability across multiple product lines to give better flexibility over how we bind risks within AIG.

In addition to the London platform, AIG also offers products and services to UK businesses with revenues of £500m or less through our regional office network as well as growing digital and facilities trading capabilities. Through 2021 we further enhanced our e-trading broker platform AIG eXtra as we expand our range of products available to brokers digitally. As AIG continues to target profitable growth, we have looked to reach a broader customer base by targeting increased diversification and engagement via our distribution network.

We made significant progress with AlG200, AlG's global, multi-year effort focused on the long-term strategic positioning of AlG. Since its launch in 2019, we have been focused on investing in our core processes and infrastructure to be more competitive in the marketplace and make real transformational change. Within the UK we adopted SCUP, which is delivering underwriting efficiency benefits across multiple lines of business. Meanwhile we prepared for increased investment in improved data analytics and technical pricing capability to drive risk selection and underwriting excellence.

As the challenging times continued through 2021, we recognised how important it is to focus on the wellbeing of our own people. "Being Well at AIG" expanded during the year and some of the additional support provided in 2021 included a range of well targeted presentations offering insights and advice spanning topics such as: how to manage the reality of living through a pandemic; maintaining cyber security while working from home; helping children to cope with the cancellation of exams and subsequently managing the back-to-school process. In addition, we held wellbeing workshops for Company Registration No: 10737370

Annual Report and Financial Statements 30 November 2021

employees, offered financial support to those in need, and extra time off for all employees to focus on their mental health.

I am proud of our focus on developing our employees in 2021 and am pleased to say that we maintained the recently expanded learning and development opportunities for employees during the year.

Through our Diversity, Equity and Inclusion (DEI) framework, BeingYou@AIG, we are creating a workplace that nurtures inclusivity, where everyone feels they belong and can bring their whole selves to work. Some groups remain under-represented in our workforce, and we continue to strive to create equitable access. In 2021 we continued to promote opportunities for our managers and employees to increase their inclusive awareness through our monthly DEI-focused communications. We prepared for the launch of our 8th UK Employee Resource Group (ERG) to launch in early 2022 and an ambitious 230+ events were run by our ERGs during 2021. Following on from the training programme on Racial Sensitivity and Inclusive leadership for all our executives and HR team in 2020, we commenced the roll out of Conscious Inclusion training for managers in 2021.

I'm very proud of the meaningful progress our team has made against these priorities. AIGUK colleagues have shown tremendous strength and flexibility in the face of continued difficult circumstances and remain committed to our journey to excellence in all that we do.

## Strategic Goals

The Vision for AIGUK is to be the leading specialist insurer in the UK marketplace. In achieving this vision, we will serve our customers and partners by delivering innovative and segmented products and value propositions, provide a leading employee experience and delivering sustained top quartile returns for AIG Group. Our right and ability to succeed will be built on the strength of our specialist product and underwriting offering, our leading Multinational and Claims serving capabilities, and an ability to trade flexibly across open market, portfolio, and digital platforms.

Aligned with our strategic pillars outlined below, the following "must win battles" identify the most critical priorities in sustaining our existing strategic advantage and delivering on the vision over the medium-term.

- 1. **Protect, leverage and grow core specialist platforms:** Capture market opportunity in profitable lines, retaining scale with global broking partners and optimise contribution across our major corporate client base;
- Maximise the retail opportunity via regional and digital footprint: Facilitate growth of small commercial with focus on specialist lines and packaged products, digital trading capability and expansion of distribution;
- 3. Expand distribution to diversify income generation: Deliver a segment diversification strategy to increase breadth of channel and access new customers through new partnerships, portfolio expansion and partnership with AIG's Lloyd's managing agent Talbot;
- 4. Execute on the Standardised Commercial Underwriting Platform (SCUP): Deliver improvements to underwriting excellence, operational efficiency, and customer service; and
- 5. Invest in data and analytics to drive risk selection and underwriting excellence: Integrate third-party data in AIG systems with focus on implementing technical modelling enhancements, management information tools and process efficiencies.

In 2022, we will continue to focus on activities in line with our strategic pillars of establishing a culture of underwriting excellence, delivering sustained profitable growth, modernising our operational

Annual Report and Financial Statements 30 November 2021

infrastructure, delivering differentiated value to customers, and implementing a people strategy in line with our business strategy.

**Underwriting Excellence**: Establish a culture of underwriting excellence through improved underwriting decision making, risk selection and continuously developing and improving technical pricing models and usage. We will continue to manage exposure through specific line of business risk appetites while managing gross and net limits in line with both global and regional underwriting strategy.

**Profitable Growth**: Target upper quartile profitability through continuous portfolio optimisation, focusing on growth in profitable lines of business such as Financial Lines, Specialty, International Property and Accident and Health where we have clear differentiation in the market and an established right to win.

**Modernise operational infrastructure**: Refining operating models to maximise the UK's resources, scale and expertise in collaboration across the entire company. The UK will help build a Standardised Commercial Underwriting Platform that will modernise our global underwriting capabilities, simplify processes and create a contemporary data architecture to drive better risk management decisions while improving user experience.

**Segmented customer value proposition**: Focusing on customer insight-led product development. Optimising profit contribution from our core commercial business including global broker partners and major commercial and multinational clients, while diversifying income through international broker growth, collaboration with Talbot and delivering E-Trade solutions.

People Strategy that promotes Inclusion and Growth: Our talented employees continue to be our most valuable asset and we will enhance our training and development programmes for managers, as well as technical training in underwriting and claims. As part of our commitment to promoting and retaining an inclusive workforce, we will build on our BeingYou@AIG framework in 2022, targeting increased membership of Employee Resource Groups and diversity, equity and inclusion efforts.

#### **Future Outlook**

The economic outlook for 2022 remains challenging but AIG continues to show remarkable strength and resilience. We believe our established multi-channel footprint and broad product offering, as well as our experience and commitment to continuous improvement, positions our business for growth under uncertain and challenging economic conditions. Working together with our talented people, we look forward to the new challenges and opportunities which 2022 will bring.

#### Climate Risk

AIG supports the scientific consensus that climate change is a reality of increasing global concern. Climate change, indicated by higher concentrations of greenhouse gases, a warming atmosphere and ocean, diminished snow and ice, and sea level rise, appears to have contributed to unpredictability, increase in the frequency and severity of natural disasters and the creation of uncertainty as to future trends and exposures. As such, climate change potentially poses serious financial implications for the insurance industry in areas such as underwriting, claims and investments.

Climate Change has become an increasing priority for public and private sector organisations across the globe. The UN, EU, UK and other leading nations are now taking a keen interest in addressing the Climate Change agenda and this has been driven at a supranational level by the United Nations Climate Change Conference (COP) and enhanced by the United Nations Climate Change Agreement, 2015 (Paris Agreement).

Company Registration No: 10737370 Page 6 of 109

Annual Report and Financial Statements 30 November 2021

### Regulatory Requirement

Under our Solvency II requirements we have adopted Supervisory Statement: SS3/19: Enhancing banks' and insurers' approaches to managing the financial risks from climate change. Issued by the PRA In April 2019, this set out how the regulator expects firms to address the financial risks from climate change as part of their governance arrangements, existing risk management practices, scenario analysis and disclosures. This remains the core document outlining the UK regulator's requirements relating to Climate Risk. Key expectations from the Supervisory Statement are as follows:

#### Governance

- Board to understand and assess financial risks from climate change that affect the firm and address these within the business strategy and risk appetite.
- Evidence how the firm monitors and manages the financial risks from climate change in line with its risk appetite statement.
- Ensure clear roles and responsibilities for the board and relevant sub-committees in managing the financial risks from climate change.

### Risk Management

- Firms to address the financial risks from climate change through their existing risk management frameworks.
- Firms to understand the financial risks from climate change and how they will affect their business model.
- Firms to consider a range of tools and metrics to monitor exposure to financial risks from climate change.
- Firms are expected to evidence how they will mitigate these financial risks.

#### Scenario Analysis

- To conduct scenario analysis to inform strategic planning and determine the impact of climate change on overall risk profile/business strategy.
- Scenario analysis is to address a range of outcomes relating to different transition paths to a low-carbon economy, and a path where no transition occurs.
- Scenarios are to be used to understand the impact from these risks on their solvency, liquidity, and ability to pay policyholders.
- ORSA is considered to be a useful framework to consider the financial risks from climate change.

### **Disclosure**

- · Firms are expected to disclose information on material risks.
- Firms should consider if further disclosures are necessary to enhance transparency on the approach to managing financial risks from climate change.
- Firms are expected to develop and maintain an appropriate approach to disclosure.
- Firms are expected to engage with wider initiatives on climate-related financial disclosures to allow for the benefits of disclosures that are comparable across firms.

AIG Enterprise Risk Management (ERM) monitors Climate Risk as part of their Emerging Risk work and this features in our 2021 Emerging Risk Report and the Own Risk and Solvency Assessment.

Set out below is a summary of the Climate Plan our Enterprise Risk Management (ERM) has developed to help support management to embed Climate Risk Management in business processes.

Annual Report and Financial Statements 30 November 2021

### Summary of Climate Risk Plan

In response to the PRA's request, ERM have prepared its Climate Plan (updated annually) providing proposed climate actions for the business in 2022 and beyond to address the requirements and to establish a robust and embedded Climate Risk management framework across the business.

Our Climate Plan outlines the key activities for AIGUK's Insurance and Investment operations, as well as references to wider entity and group actions and ERM-specific activities.

#### Senior Management Function Role

As per the requirements we have appointed a Senior Management Function (SMF) role that provides effective oversight of risk management and controls and also expects the board to ensure that adequate resources are devoted to managing the financial risks from climate change.

#### Climate Financial Risk Forum

AlG volunteered to participate as a member of the Climate Financial Risk Forum (CFRF) with an aim to share best practice across financial regulators and industry to advance the financial sector's response to the financial risks from climate change. Our ERM contributed towards the development of the CFRF's Handbook on Climate Scenario Analysis and led the development of the chapter 'Climate Scenarios for the Financial Services Industry'.

#### Stress Testing

AlGUK participated in the Bank of England's 2021 CBES: Climate Biennial Exploratory Scenario. CBES included multiple scenarios covering climate- as well as macro- variables, with a time horizon up to 30 years. The aim of the exercise was to size the potential risks from climate change, and for firms to consider management actions they would take in response.

The Bank announced its intention to run a follow-up round 2 of CBES, to be launched in 2022.

#### Investment Portfolio Analysis

ERM have benchmarked the AIGUK investment portfolio against the wider corporate bond market. As planned, AIGUK's portfolio has shown a reduction in exposure to fossil fuel production and power generation and an increase in exposure to renewable energy generators.

Our investment reports include appropriate ESG data points, and an update on relevant ESG related issues, to inform the ongoing review of the UK investment portfolio.

### Underwriting Risks

In 2021, AIGUK published its three priorities for Climate Aligned Underwriting which have been considered as part of the Climate Risk Plan 2022:

- · Priority 1: Identify Climate Change Impacts and Opportunities to Clients and Industries.
- Priority 2: Determine how UW and Data Collection will Change to Capture Climate Impacts and Risk Factors.
- Priority 3: Medium Term Objective(s) for Your Team to Enhance Your Climate Underwriting Capabilities.

In addition, work is ongoing to assess the overall underwriting portfolio's exposure to clients within 'high risk' industries. This exercise is being performed in parallel to the investment function's benchmarking analysis, to assess the impact of Climate Change on the business of AIGUK.

Company Registration No: 10737370 Page 8 of 109

Annual Report and Financial Statements 30 November 2021

#### **Risks to the Business**

The Company is exposed to a range of financial and other risks in carrying out its core business of the provision of insurance and related activities. The policies and framework that the Company has put in place to identify, monitor and manage these risks are set out in the Risk Management Report on page 36.

In addition, quantitative and qualitative information regarding the components of insurance, financial, credit, liquidity and operational risk are set out in Note 4 to the Financial Statements on page 71. In particular, the Company's exposures to currency risk, credit risk and liquidity risk are separately disclosed in that note. The Company's exposure to cash flow risk is addressed under the headings of 'Credit Risk' and 'Liquidity Risk'.

An analysis of the critical accounting estimates and judgements made by the directors in determining the results and Balance Sheet of the Company is presented in Note 3 on page 67.

### **Anti-Corruption and Anti-Bribery**

We have adopted and follow the AIG Global Anti-Corruption Policy. AIG's Global Anti-Corruption Policy and accompanying Global Anti-Corruption Standards and Due Diligence Procedures for Third Parties, issued by AIG's Corporate Compliance Group and approved by senior management:

- Apply to all employees and ensure that AIG business is conducted in compliance with all applicable anti-corruption laws and regulations in jurisdictions in which AIG operates or does business.
- Set forth minimum requirements for employees to follow to ensure no bribery or corruptionrelated activities occur when employees directly or indirectly interact with Government Officials, Other Persons, and Third Parties acting on AIG's behalf.
- Describe the roles and responsibilities of employees and Compliance as they relate to the Policy, including reporting violations, reviewing potential issues, and oversight of the program.
- Outline potentially permissible expenditures and activities that may be allowed under certain circumstances, including gifts, meals and other hospitality for Government Officials, political contributions, charitable contributions; Government Officials as customers; and Government Officials as employees.
- Require that all third-parties that have, or may have, interactions with Government Officials or Government Entities on AIG's behalf undergo appropriate due diligence prior to being retained or doing business with AIG.

The AIG Gifts and Entertainment procedure for AIGUK adds to the suite of policies that mitigate bribery and corruption risk and all AIG employees complete periodic anti-corruption training. All Anti-Corruption related records are maintained in accordance with applicable record retention, legal and regulatory requirements.

### **Corporate Citizenship**

AIG is committed to making a difference in the communities where we work, live and serve our customers. We make financial contributions to organisations across the globe, working with many charitable partnerships to support programmes that help create a more secure and safe future in accordance with AIG's Human Rights Statement<sup>1</sup>. We also put great focus on employee engagement, encouraging participation with memorable volunteer opportunities and communicating to employees

AIGUK's Statement on Modern Trafficking and Human Rights is available on the website at www.aig.co.uk/content/dam/aig/emea/united-kingdom/documents/aiguk-modern-slavery-statement.pdf Company Registration No: 10737370

Annual Report and Financial Statements 30 November 2021

the value of making a difference in their community, developing new skills and opportunities to expand networks.

During AIG's Global Volunteer Month in April 2021, our employees came together by dedicating time to volunteer virtually. Over 300 employees joined a range of UK led virtual events and gave almost 500 hours, through helping to prepare students for the future, mapping vulnerable locations, creating art for social justice, spending time with people living with dementia, taking on a step challenge, and showcasing how STEM (science, technology, engineering and maths) connects to everything around us through the lens of adventure.

### **Employee Relations**

#### **Employee Focus**

To enhance our competitive position in the global marketplace and represent the clients we serve, the Company is committed to attracting, developing and retaining a diverse workforce and creating a culture of inclusion and belonging. We accomplish this by empowering our management to lead a diverse workforce, enhancing the education and awareness of our employees and building an inclusive, respectful and productive workplace.

### **Diversity and Inclusion**

AlGUK is committed to its Diversity, Equity & Inclusion (DEI) framework "BeingYou@AlG", rolled out in 2018. Diverse talent enriches the business and makes interactions with customers, partners and colleagues more meaningful. We also strive to have a culture of inclusion in our workplace so all our employees can be their authentic self at work. BeingYou@AlG harnesses AlGUK's intent and ambition through a collaborative framework of engagement and through our three DEI areas of focus:

- Workforce Attract, retain, and develop top diverse talent
- Workplace Foster and advance a culture of inclusion and belonging
- Marketplace Enhance the AIG brand in communities where we do business

Representing DEI in its widest context, BeingYou@AIG is a collaborative effort to harness the ambition, acumen and aspirations of our people. We currently have eight Employee Resource Groups (ERGs) that embody the value that inclusion brings to the business. During 2021, our ERGs ran over 230 virtual sessions to engage, support and raise awareness and are on track to deliver a similar number in 2022, including events from small groups to large town halls. Our ERGs also worked with our partners and competitors to co-host events as part of the Dive In Festival, a global 3-day festival focused on improving Diversity, Equity and Inclusion across the insurance industry.

During 2021, we continued with our efforts to support change in the industry through our sponsorship of the *Insurance Insider Progress* initiative and co-hosting quarterly Balance Breakfasts, a network with the aim of empowering leaders for gender change. We signed up to the BITC Race at Work Charter as part of our commitment to further racial equality in the workplace.

Internally we continued our regular BeingYou series of communications and events focused on highlighting different DEI issues and motivating personal action. We started rolling out Conscious Inclusion training to upskill all managers and we continued to roll out mandatory training to line managers with a focus on *Anti-bullying & Harassment* and *Decisive & Inclusive Hiring*.

We continued to partner with Vercida and Bright Network to identify a more diverse pool of candidates, both for our experienced and early careers opportunities and reviewed our succession planning and talent review processes and training to increase our focus on developing diverse talent. We joined with Inclusivity and a wider group of insurance companies to take part in the first Insurance

Company Registration No: 10737370 Page 10 of 109

Annual Report and Financial Statements 30 November 2021

Returners programme, offering two experienced paid 6-month placements to women who were returning to the industry following a career break. We also continued to focus on developing diverse talent through our underrepresented talent programmes. These include the Women's Executive Leadership and Accelerated Leadership Development programmes that are helping to develop current leaders and create the pipeline of future female and underrepresented leaders. We also endeavour to develop external partnerships and sponsorships where we are driving forward to ensure we benchmark our success against the best and contribute towards increasing diversity and inclusion in the wider insurance industry.

#### Disability

We are committed to being an Equal Opportunities employer and creating an environment which embraces differences and fosters inclusion.

We welcome applications by prospective employees with a disability and ensure that no job applicant suffers discrimination because of their disability. We aim to ensure that role outlines accurately reflect the duties and responsibilities of the job, and that specifications only include relevant selection criteria which are job related. Suitability for employment is measured against the stated requirements of the job and no aspect of a person's disability is used to assess how well an applicant will integrate with the workforce.

We ensure that all employees have equal access to training and development opportunities. Decisions about promotion and career progression are made on a fair and non-discriminatory basis. For employees with a disability, every effort is made to understand and support any reasonable adjustments needed to overcome barriers caused by their disability. We provide appropriate training and partner with the Business Disability Network to ensure that managers have the tools they need to support employees with a disability to thrive.

### **Employee Engagement**

In order to engage with employees and promote a two-way communication process between managers and employees, employee engagement committees are in place in our regional offices. The rationale behind these is to promote a local culture of inclusion and participation and provide staff with information and resources that will support and enhance their work life. This aims to foster better communication, promote interaction and improve morale and efficiency in order for employees to feel valued and engaged.

### **Environmental Responsibilities and Climate Change**

We acknowledge our environmental responsibilities and the impact that climate change has on our business and remain committed to playing a role in addressing these challenges. To that end, the AIG Group (AIG Inc. and its global subsidiaries) has developed a sustainability agenda intended to help future-proof our communities — a unified sustainability approach that supports our business strategy and addresses expectations from many of our key stakeholders including investors, regulators, clients and employees. Combating climate change is key to the Company as climate-related risks already present significant challenges to insurance companies, particularly in areas such as underwriting, claims and investments, financial reserving and operations. AIG is well-positioned to leverage its strength and risk expertise to help mitigate greenhouse gas emissions and guide our clients through the risks and opportunities posed by climate change.

The AIG Group have a Sustainability Working Group to assist with the development and execution of AIG's climate strategy. The groups meet regularly to review and assess the Company's position, policies, practicing and reporting with regards to sustainability, which includes climate-related issues. The Enterprise Risk Management teams (ERM) lead the alignment of AIG's sustainability efforts with

Annual Report and Financial Statements 30 November 2021

AIG's enterprise risk management framework. The climate change risks to the Company have been assessed and in doing so split into two categories which are discussed below.

#### Short to medium term risks

Physical risks are the main short to medium term risks. Climate change exposes us to physical risks which may challenge our ability to effectively underwrite, model and price catastrophe risk, particularly if the frequency and severity of catastrophic events, such as pandemics, hurricanes, tornadoes, floods, wildfires, windstorms and other natural disasters, continue to increase. The Company also recognises that there are physical risks at an operational level and therefore assesses the risks and opportunities associated with the physical impacts of climate change, including individual facilities and office locations. AIG has business continuity plans to respond to incidents that may disrupt business operations, such as extreme weather events or more recently in response to the COVID-19 pandemic.

#### Long term risks

Our assessment identified the transition to a low-carbon economy, litigation claims, reputational and technological risks. Whilst we recognise that the transition to a low-carbon economy is a gradual and relatively slow process, we monitor and work closely with our stakeholders to keep abreast of changes in this area. AIG holds long-term investments for future periods and so as efforts to move away from a carbon-intensive economy gather pace we recognise the possibility that financial market participants may fundamentally reassess the value of carbon-intensive assets and the businesses that rely on them. Accordingly, we attempt to consider the relevant and material factors as part of our initial investment underwriting process. In recent years the industry has seen an overall increase in various climate-related litigation claims brought forward for a multitude of reasons. We will continue monitoring litigation trends to assess the potential impact of any developments and overall risk mitigation strategies. Climate change has been identified as a potential source of indirect reputational risk to AIG's corporate brand due to the prospect of a changing customer base or community perceptions of an organization's contribution to or detraction from the transition to a lower-carbon economy.

Technological advancements that support the transition to a lower-carbon, energy-efficient economic system may have a significant impact on a wide range of companies. The economic transition may also materially affect the demand for insurance in specific sectors, most obviously in energy and transport. Although this may not necessarily reduce the overall demand for insurance products and services, it may alter the patterns of demand and the nature of insurance cover required, to which AIG will need to respond in order to remain competitive. One of our approaches to mitigate these risks is to review our reinsurance platform to manage any potential volatility.

### **Environmental Strategies**

#### 1. Climate Risk Plan

During the year the Company has developed a Climate Risk Plan to support management in their duties to incorporate Climate Risk Management into the business processes. Examples of the key activities undertaken thus far are:

- The Company has appointed a Senior Management Function (SMF) role responsible for the identification and management of financial risks from climate change.
- Voluntary participation in the Climate Financial Risk Forum (CFRF) launched by the Prudential Regulation Authority (PRA) and Financial Conduct Authority (FCA) in which representatives of the Company contributed towards the development of the CFRF's Handbook on Climate Scenario Analysis.
- Participation in discussions and round tables regarding new and additional climate testing scenario analysis being introduced by the PRA.

Company Registration No: 10737370 Page **12** of **109** 

Annual Report and Financial Statements 30 November 2021

- Investment portfolio analysis with a view to assess the exposure to fossil fuel production, power generation and renewable energy generations.
- A review of potential impacts on underwriting operations. Initial assessments have been conducted on economic transition risks, which may have an impact on Directors and Officers (D&O) and Liability and also physical risks. The trends of frequency and severity of natural catastrophe events may be evident only after a number of years which heightens the risk that there may be lags in updating of the parameterisation of these perils based on historical data sets.

### 2. Climate Related Opportunities

Our objective is to pursue climate-related market opportunities that are consistent with our core business strategy. For us, these areas of opportunity include developing new products and services to help our clients and customers manage their climate-related risks, partnering with other organisations to leverage our risk expertise and contribute to broader sustainability and resiliency efforts, improving our resource efficiency, and developing investment opportunities both for ourselves and our clients.

### 3. Carbon Footprint Reporting

The Company is committed to reducing its global carbon footprint. We have demonstrated this commitment by increasing the efficiencies of internal company operations and physical assets under the company's control and reducing energy usage. Examples of this include continuous update to our offices, including the use of high efficiency lighting, sustainably manufactured products, and energy-efficient mechanical infrastructure installation of water saving washroom facilities and computer server technologies.

The carbon footprint metrices have been prepared in accordance with our regulatory obligation to report greenhouse gas ("GHG") emissions pursuant to the Companies (Directors' Report) and Limited Liability Partnerships (Energy and Carbon Report) Regulations 2018, which implement the government's policy on Streamlined Energy and Carbon Reporting.

We quantify and report our organisational GHG emissions in alignment with the World Resources Institute's Greenhouse Gas Protocol Corporate Accounting and Reporting Standard and in alignment with the Scope 2 Guidance. We consolidate our organisational boundary according to the operational control approach.

In some cases, where data is missing, values have been estimated using either extrapolation of available data or data from the previous year as a proxy. The Scope 2 Guidance requires that we quantify and report Scope 2 emissions according to two different methodologies ("dual reporting"): (i) the location-based method, using average emissions factors for the country in which the reported operations take place; and (ii) the market-based method, which uses the actual emissions factors of the energy procured.

All material GHG emissions are reported using 'tonnes of CO2 equivalent' ('tCO2e') as the unit of measurement and energy use in kWh. Our report for the period 1st December 2020 to 30th November 2021 is shown below. During the reporting period, our measured Scope 1 and 2 emissions (location-based) totalled 995 tCO2e.

Annual Report and Financial Statements 30 November 2021

Year 2021	Year 2020	
418	309	
577	825	
0	0	
155	1,330	
11	. 5	
311	390	
995	1,134	
418	309	
477	1,725	
0.81	0.95	
0.34	0.26	
1,52	0.94	
0.64	0.26	
	418 577 0 155 11 311 995 418 477 0.81 0.34 1.52	

<sup>1.</sup> Includes WTT emissions from fuels and electricity transmission and distribution losses.

We have enhanced our intensity metrics this year to provide two, one for net premiums written and also one based on average number of full time employees.

This year we have updated our methodology for the allocation of the GHG emissions across other AIG entities and therefore it is not feasible to provide commentary on trends in the data.

All of our electricity is purchased from 100% renewable sources and therefore our market-based emissions are 0 tCO2e.

Our measured Scope 3 emissions totalled 477 tCO2e, with 155 tCO2e being from business travel. We expect emissions from business travel to decrease with employees opting for virtual meetings.

During the year, our total natural gas and electricity consumption totalled 4,971,222 kWh. The split between natural gas and electricity consumption is displayed below.

Energy consumption (kWh)	Year 2021	Year 2020
Electricity	2,717,340	3,537,101
Natural gas	2,213,221	1,476,681
Fuels	40,661	131,320
Total energy use	4,971,222	5,145,102

During 2021, the Company has continued to work with a specialist third party company to optimise the performance of the premises occupied by AIG, delivering material impacts which will result in future long-term reductions to our overall greenhouse gas (GHG) emissions. We have seen reduced occupancy in our buildings due to the restrictions imposed because of COVID-19 and also expect a continued reduction in energy consumption over the forthcoming year.

Our energy efficiency measures to date have been:

<sup>2.</sup> Value of net premiums written for the financial year, expressed in £m.

<sup>3.</sup> Average number of FTE for the financial year

Annual Report and Financial Statements 30 November 2021

- installation of a chiller plant manager with the aim being to reduce electricity use by allowing
  the two chillers (used to generate cold water for office air conditioning) to run individually as the
  building management system demands, rather than running constantly throughout the hours of
  the working week.
- a boiler burner upgrade this should reduce gas usage by allowing the boiler burners to modulate (0 – 100% capacity) when heating is required rather than running at 100% constantly
- floor lighting controls upgrade this should reduce electricity usage by having the system automatically switch off unrequired lighting within the floors.
- installation of LED lighting this should reduce electricity usage when the lights are on, having switched from fluorescent fittings (approximately 8.63 W/m2) to LED fittings (approximately 4.72 W/m2).

The above information has been prepared in accordance with the new environmental and climate change regulations and summarises how we have incorporated climate-related initiatives into our governance, strategy, and risk management approaches, as well as the metrics and targets we use to track performance.

### **Corporate Governance**

During 2021, our corporate governance structure and system of governance remained stable. There were no material changes to the framework which remains fit for purpose in delivering the strategic aims of the company while providing a mechanism for the Board, and the non-executive directors to oversee and challenge the executive management team.

Effective for the year ended 30 November 2021, the Company has continued to follow the Wates Corporate Governance Principles for Large Private Companies ('the Principles'). The structure also continues to comply with the relevant regulatory and legal requirements.

In accordance with The Companies (Miscellaneous Reporting) Regulations 2018, set out below is an explanation of how the Company has applied each of the six Principles:

#### 1. PURPOSE AND LEADERSHIP

AlGUK is part of the AlG Group, and the Company operates to deliver local strategies that sit within the overall aims of the AlG Group. As per the Governance Report, the Board sets strategies and agrees the business plan for the Company and regularly monitors progress towards the Company's strategic goals and business objectives. The Board considers the impact of this strategy on each key stakeholder group, as outlined in detail in the Section 172 statement.

#### 2. BOARD COMPOSITION

The Board is chaired by Philippe Tromp who is an independent non-executive director. The role of the Board Chair is distinct from that of the Chief Executive and each role is clearly defined. All the independent directors are independent as they are not financially dependent on AIGUK, have never been employed by any AIG group company and have not served more than nine years on the Board.

The Board consists of both executive and non-executive directors, with a majority of non-executive directors. The duties of the Board are executed partially through Board Committees, as outlined in the Corporate Governance Report. All Board Committees are chaired by an independent non-executive director (other than the Executive Committee which is chaired by the CEO). All the independent directors sit on the Audit Committee, the Reserves Committee and the Board Risk Committee which enables them to challenge and oversee a broad range of areas and topics across AIGUK.

Company Registration No: 10737370 Page **15** of **109** 

Annual Report and Financial Statements 30 November 2021

The Board possesses a broad range of experience including finance, underwriting and law and the most recent appointment brings a diversity of skills and experience to the Board that further enhances and deepens the overall competence of the Board. In the latter part of 2021, the Company recruited a further independent non-executive director with expertise in technology and technology transformation.

A Board skills matrix is maintained by the Company Secretary and reviewed by the Chair periodically to ensure the Board has the right mix of skills and experience. The skills matrix is reviewed prior to any new director appointments. Directors update their skills, knowledge, and familiarity with the company through regular meetings with senior management, external training courses and specific Board-training sessions coordinated by the Chair and Company Secretary. Directors are also expected to undertake their own continuing professional development through attendance at external events and training sessions. There is an induction process for all new directors, tailored for specific individuals. The Board conducts an effectiveness review on a regular basis.

#### 3. DIRECTOR RESPONSIBILITIES

A statement of directors' responsibilities with regard to financial statements under company law is found in the Directors' Report. In addition to these responsibilities, the Board maintains Terms of Reference outlining the duties of the Board; a fundamental duty being to set the strategic aims and risk appetite of the Company.

The Board delegates authority for day-to-day management to the Chief Executive Officer (CEO), who chairs the Executive Committee. This meets quarterly and supports the CEO in execution of the Board-set strategy. The Executive Committee membership includes leaders of each business area and the heads of the controlled functions.

The other Board Committees, all chaired by independent non-executive directors, execute the business of the Board as delegated under the Committees' Terms of Reference. The Committees meet quarterly or more often as required. Attendance is monitored by the Company Secretary and attendance levels are high.

A Directors' interests register is maintained to identify and manage conflicts of interest. The Board also have a local policy and process which provides guidance on conflicts, including examples of potential conflicts, when they should be declared and how the Chair should address them, should they arise.

#### 4. OPPORTUNITY AND RISK

A statement of principal risks and uncertainties is provided in the Strategic Report. As outlined in the Governance Report, the Board Risk Committee monitors the Company risk management framework and receives a quarterly report on management risks and emerging risks.

In order to promote the long-term sustainability of the company, strategic opportunities are reviewed by the Board. The key strategic pillars and the impacted stakeholders are outlined in the S172 statement.

#### 5. REMUNERATION

As per the Corporate Governance section, the Remuneration Committee ensures that remuneration policies are consistent with sound risk management and do not expose the company to excessive risk. The Remuneration Committee is responsible for ensuring that the remuneration policy of the Company complies with Solvency II and other applicable regulations.

Annual Report and Financial Statements 30 November 2021

#### 6. STAKEHOLDER RELATIONSHIPS AND ENGAGEMENT

As per the Section 172 Statement, the Company has identified a range of key stakeholders, each of whom is integral to the long-term objectives of the Company. The Section 172 Statement outlines in detail how the Board ensures effective engagement with each of these stakeholders and how this engagement contributes to the delivery of the long-term objectives of the Company.

### **Section 172 Responsibilities**

The Board is aware of the Directors' responsibilities under section 172(1)(a-f) of the Companies Act 2006 to act in the way they consider, in good faith, would be most likely to promote the success of the company for the benefit of its members as a whole, and in doing so have regard (amongst other matters) to:

- the likely consequences of any decision in the long term
- the interests of the company's employees
- the need to foster the company's business relationships with suppliers, customers, and others
- the impact of the company's operations on the community and the environment
- the desirability of the company maintaining a reputation for high standards of business conduct
- the need to act as between members of the company

The Company has identified that its key stakeholders are its customers, employees, suppliers, brokers and other intermediaries, regulators, shareholder, the community, and the environment. For all these interactions, the Board will seek to have sufficient engagement with the relevant stakeholders to ensure their interests are considered in the wider decision-making process.

The Board sets a clearly defined long term strategy for success, focusing on five 'strategic pillars' which directly impact our key stakeholders:

#### **Strategic Pillars**

- 1. Underwriting Excellence
- 2. Profitable Growth
- 3. Operational Excellence
- 4. Differentiated Proposition
- 5. People

The Board receives quarterly performance reporting and dedicates time at each quarterly Board meeting to discuss the progress against plan. In addition, the Board meets annually to set the strategy and agree the annual business plan, and through that process ensures key internal and external factors are considered in determining AIGUK's long-term strategy.

For the 2021 reporting year, the Board is satisfied that it has effectively engaged with and paid due regard to the interests of key stakeholders. Below we set out our community of stakeholders and how each are engaged. The Board will continue to review and challenge how AIGUK can continuously improve engagement with key stakeholders.

#### 1. CUSTOMERS

AIGUK has trusted relationships with its customers and aims to ensure all customers are treated fairly and put at the heart of everything we do.

During 2021, the Board supported the continued embedding of the customer conduct initiatives. This included the role of the Customer Conduct Committee whose purpose is to ensure that conduct risks

Annual Report and Financial Statements 30 November 2021

inherent in the UK business model and strategy are identified, mitigated, and monitored, and to provide oversight of Conduct Risk across the business and its adherence with the Conduct Risk appetite and policy. The Customer Conduct Committee also review the work of the other conduct risk management fora, namely the Product Development Forum, the Producer Remuneration Forum and the Third-Party Governance Forum.

The Board received regular reports on adherence to AIG's service levels as well as those of the regulators.

#### 2. EMPLOYEES

We are committed to maintaining a skilled and engaged workforce driving a culture of alignment, accountability, and action. Our primary aim therefore is to implement a People strategy that not only aligns to the business strategy to ensure we have the right people, in the right place, but strives to be an attractive, engaged and rewarding inclusive workplace, that will create the best-in-class employee experience. To deliver on our vision, our priorities for 2022 will continue to focus on attracting, retaining and developing market leading Underwriting, Claims & Multinational capabilities, through best-in-class technical universities and professional and skills-based training. We continue to strive towards being the employer of choice for diverse talent across all levels of our organisation and enhance the employee experience. The importance of employee health and wellbeing remained a top priority in 2021. Staff are kept abreast and informed of progress on our People strategy through frequent virtual 'townhalls' and the cascade of information through the leadership team and the AIG Intranet site. In 2021, the Board agreed to expand the remit of the Renumeration Committee to cover certain elements of the People strategy, and this will be put in effect in 2022.

### COVID-19 response

For the majority of 2021, all staff worked remotely at times. We continued to support, develop and enable employees through various forums and methods of employee engagement whether that be with their line managers, through virtual 'townhalls' or the mid-year performance check-in conversations.

Through the virtual 'town halls' and other communications, staff were kept informed on relevant operational matters including staff welfare tools. Recognising the stress of working from home, balancing childcare and other family and carer commitments, our intranet hosted a range of specific tools for staff to promote health and wellbeing, engagement, and productivity. The Board was pleased to note that Group-wide days off for all staff continued in 2021 where staff were encouraged to step away from work for the day.

#### Talent Management

We have an active Talent Management Framework which seeks to identify talent both internally and externally and retain its current talent through a programme of training and development courses. The key elements and the 2021 achievements reported to the Board were:

- Creation of Talent Management Framework A framework designed to ensure UK functions
  are able to leverage talent processes throughout the year to enhance development, retention,
  and performance.
- Talent Reviews and Succession Planning Work programme underway to ensure all functions have completed Talent Reviews and Succession plans for 2021.
- Career Development Programme Giving employees of all grades an opportunity to study towards professional qualifications and other relevant qualifications to support their role and career path at AIG.

Company Registration No: 10737370 Page 18 of 109

Annual Report and Financial Statements 30 November 2021

- Engagement Initiatives (Global and Local) Working Productively from home campaign on 'Your Learning Journey' and Skills Forum webinars by UK HR both to support the transition of working from home.
- **Early Careers**: AIG Advance Programme Development A new school leaver apprenticeship programme aimed at supporting our talent pipeline.

#### Employee Resource Groups

We have an active Employee Resource Group (ERG) framework on which we place great importance in fostering and advancing a culture of inclusion in our workplace. The ERGs promote and enhance positive cultural change and the Directors actively participate and support these initiatives and groups. The UK ERGs have achieved many successes, awards and thought-provoking events over the years, helping to take AIG on a journey towards workplace inclusion. The eight groups are Working Families and Carers, Generations, Gender Equality Matters, African Caribbean Network, Disabilities and Allies, Asian Leadership Network, Young Professionals and Allies and STEP LGBT and Allies. All ERGs are sponsored by two senior executive committee members.

#### 3. SUPPLIERS

Our Procurement function is closely aligned with the AIG Global Sourcing function. This ensures we are able to leverage the strengths and scale of the wider AIG Group, whilst reacting quickly and appropriately to local demand. The Procurement function works to secure the best value for money for AIG in any dealings with third party vendors (this is not just about price, but includes quality, flexibility, speed to deliver and innovation), to ensure that all transactions are carried out in accordance with AIG governance policies; and to ensure that all material outsourcing engagements comply with local rules and regulations. The Procurement function uses appropriate risk management techniques and evaluations to select appropriate vendors, including exit plans where arrangements fail or do not perform in line with AIG's expectations.

During 2021, AIGUK continued to improve its third-party management framework through the use of new tools and the data captured through those tools.

### 4. BROKERS AND INTERMEDIARIES

Our aim is to engage actively and regularly with key broker partners and other intermediaries to deliver profitable growth aligned to the objectives contained within our strategy and business plans. The key tenets of our Broker engagement are:

- Building a strategic engagement plan aligned at line of business level.
- Increasing our focus on opportunities aligned to appetite and where we can differentiate the Company.
- Improving the broker experience through articulation of risk appetite, improved responsiveness, and pre/post placement servicing.
- Clearly articulating our differentiated proposition via lifecycle delivery of value proposition material; and
- Expanding access to distribution through key retail partnerships and digital products.

Throughout 2021 we maintained high levels of engagement with our broking partners and customers reflective of the increased risks and opportunities presented by the developing market conditions such as CAT activity, remote market and trading access, and COVID-19 impacts including hybrid working.

### 5. REGULATORS

AIGUK maintains positive and constructive regulatory relationships with both regulators based on developing relationships of trust, maintaining a robust governance framework and ongoing communication. The CEO, senior management and the Board are fully engaged in the regulatory Company Registration No: 10737370

Page 19 of 109

Annual Report and Financial Statements 30 November 2021

agenda and have regular dialogue and interactions with both regulators. This is supported by a dedicated Regulatory Affairs team whose role is to co-ordinate and manage regulatory relations, maintain ongoing open dialogue at all levels, ensure that regulatory requests are responded to effectively, identify emerging regulatory issues/changes and assist the Board and Executive management in their interactions with both regulators. There has been close engagement with both regulators over the past year on a range of issues.

#### 6. SHAREHOLDER

We engage regularly with our shareholder through frequent and open dialogue on strategy and business planning, financial performance, and critical staff appointments. We consider it vital to the success of the Company to have an open two-way communication paying regard to the strategic direction and purpose of the AIG Group and its long-term aspirations to deliver sustainable, profitable growth to its shareholder. We continue to maintain appropriate information flows and dialogue through the discussions at Board level with the input from Jon Hancock, CEO International General Insurance, who provides the Board with the view from Group at its quarterly Board meetings and a regular dialogue with Anthony Baldwin, AIGUK's CEO, the Board Chair and other senior AIGUK executives. Staff engage with the AIG Inc. Group through virtual 'town halls' led by various AIG Inc. Executives including the Chairman and CEO, Peter Zaffino.

#### 7. COMMUNITY AND THE ENVIRONMENT

AIG has been committed to making a difference in the communities where we work, live, and serve our customers. We make financial contributions to organisations across the globe, working with many charitable partnerships to support programmes that help create a more secure and safe future. We also put great focus on employee engagement, encouraging participation with memorable volunteer opportunities and communicating to employees the value of making a difference in their community, developing new skills and opportunities to expand networks.

We recognise our duty of care with respect to the environment and consequently will maintain as far as is reasonably practicable, to undertake its activities in such a way as to minimise any impact to the environment, whilst conducting our business. In support of our corporate social responsibility, we have committed to the following environmental objectives:

- Source new technology in order to reduce energy consumption and waste.
- Train all new staff on our environmental programme and empower them to contribute and participate in environmental initiatives.
- Source sustainable items from suppliers that can be 100% recycled at their end of life.
- Reduce, re-use and recycle waste with the target of 0% waste to landfill.
- Minimise environmental impact from the company activities as to avoid damage to the environment.
- Ensure we advise our employees and customers on the best options to reduce carbon emissions
  and waste, and to develop best practice in the way we work to reduce our impact on the
  environment.
- Comply with our legal obligations and with all other applicable statutory provisions and relevant codes of practice.

### Significant Product Lines

#### 1. PERSONAL INSURANCE – net premiums written £212.0 million

Personal Insurance comprises Group Accident and Health, Business Travel, Voluntary Employee Benefits, Individual Personal Accident, Individual Travel, Service Programmes, and Private Client Group. We are a specific segment player with the majority of business sold via corporates or

Company Registration No: 10737370 Page 20 of 109

Annual Report and Financial Statements 30 November 2021

sponsors. Our value proposition and distribution models vary across lines, and these include Brokers, Retailers, Direct Sponsors, MGA's and Banks.

### 2. CASUALTY – net premiums written £265.0 million

Casualty provides both traditional and complex insurance solutions on a primary and/or excess basis for diverse businesses with local or global risk exposures. Dedicated casualty underwriting, risk consultant and claims teams operate in all key regional insurance markets. Our global casualty product offering remains a worldwide leader in primary and excess liability markets, offering public, product, motor fleet and employer's liability cover, with market-leading capacity. Casualty also includes crisis management insurance for product contamination/recall, providing both asset and liability protection following a product recall, malicious product tamper or extortion event, and environmental impairment liability insurance covering both sudden and accidental and gradual pollution legal liability, including third party liabilities, on/off-site clean-up, biodiversity damage, defence costs and contingencies (such as business interruption, transportation).

### 3. FINANCIAL LINES – net premiums written £378.8 million

Financial Lines provides protection for a diverse range of organisations worldwide. Management liability products include Directors' and Officers' Liability, Employment Practices Liability, Pension Trustee Liability and Crime Insurance. Cyber Insurance provides protection against liability arising from computer hacking, viruses, and data breaches in addition to covering income loss, cyber extortion, and forensic/notification/public relation costs after a cyber incident. M&A Insurance includes Warranties and Indemnities Insurance, which offers buyers and sellers involved in mergers, acquisitions, divestitures, or other business transactions protection from financial loss due to inaccuracies in representations and warranties.

Kidnap and Ransom protection aims to support our clients against threats that may impact a business or person anywhere in the world. Professional Liability protects professionals in the event of claims arising from errors and omissions while providing professional services to others. Financial Institutions includes Professional Liability, Directors' and Officers' liability and Crime cover provided to banks, insurance companies and other financial institutions to cover claims alleging failure to render professional services and commitment of errors and omissions in the execution of professional services, claims brought against directors, officers and senior employees for actual or alleged breach of duty, neglect, misstatements, errors or omissions, as well as protection for losses suffered by financial institutions due to crime.

#### 4. PROPERTY - net premiums written £103.3 million

Property offers insurance cover for material damage and business interruption on an 'all-risks' and 'specific perils' basis. The business insures some of the world's largest and most complex organisations.

### 5. SPECIALTY - net premiums written £276.0 million

Our Specialty product lines comprise the following businesses:

- Aerospace insurance solutions for global aviation.
- Energy provides comprehensive property insurance cover for offshore and onshore oil
  exploration, power generation including renewables, oil, and petrochemical, chemicals, and
  pharmaceuticals, mining, and construction.
- Marine cargo transportation products and handling services worldwide.
- Package products are designed for the Small and Medium Sized Enterprises ("SME")
  market and provide an extensive ranges of covers, most purchased being property and
  casualty.

Annual Report and Financial Statements 30 November 2021

- **Political Risk** risk transfer solutions to enable companies to manage the risk of disruption/loss after a political event.
- **Trade Credit** is a leading Excess of Loss Credit Insurer protecting corporates and trade finance funders against non-payment of trade receivables.

We also underwrite risk management business for our clients, primarily in the Property and Energy sectors.

#### **Financial Performance**

#### Overview

The Company has reported a profit on ordinary activities before tax of £228.2 million. The full results of the Company are on pages 53 and 54. The Total Comprehensive Income for the year of £66.8 million (2020: £14.5 million) has been transferred to equity. As at 30 November 2021, total equity of the Company shown on page 57 totalled £1,897.4 million (2020: £1,828.0 million).

The Key Performance Indicators used by the Directors' to manage the Company are below:

8	2021	2020
	£'m	£'m
Net Premiums Written (1)	£1,235.1	£1,187.2
Profit/(Loss) Before Tax	£228.2	(£6.1)
Net Loss Ratio (2)	70.8%	86.7%
Combined Ratio (3)	96.4%	111.1%
Underwriting Result (4)	£42.9	(£130.0)

- 1 Net Premiums Written is derived from the Gross Premium Written in period less premium ceded to reinsurers in period.
- 2. The Net Loss Ratio is derived from Net insurance claims as a percentage of Net earned insurance premium revenue,
- 3. The COR is derived from the Net insurance claims, Commissions (which include acquisition costs, change in deferred acquisition costs, reinsurance commissions receivable, change in deferred reinsurance commissions and policy fee income), and Administration expenses as a percentage of Net earned insurance premium revenue.
- 4. The Underwriting Result is a sum of the Net earned insurance premium revenue, less Net insurance claims, Commissions (as detailed above) and Administration expenses. The difference between the Underwriting Result and the Balance on the Technical Account for General Business reflects the inclusion of policy fee income as disclosed in Note 11to the Financial Statements and the allocated investment return transferred from the non-technical account.

### **Profitability**

The combined operating ratio ("COR") is 96.4%, which is driven by the strengthening of prior year reserves in Financial Lines. The Company has also achieved lower commission and expense costs during the year.

#### **Financial Strength**

The Company continues to report capital strength with an improved equity position of £1,897.4 million compared to £1,828.0 million in the previous year. This robust position has allowed the Company to meet all its regulatory capital requirements and has a surplus over Solvency Capital Requirement (SCR) ratio of 146% (on a technical reported view).

Mr. Anthony Baldwin

Chief Executive Officer

03 May 2022

Company Registration No: 10737370

in Kolder

Page **22** of **109** 

Annual Report and Financial Statements 30 November 2021

# Directors' Report for the year ended 30 November 2021

The Directors present the annual report and financial statements of American International Group UK Limited ("the Company") for the year ended 30 November 2021. The Company was incorporated on 24 April 2017.

### **Principal Activity**

The principal activity of the Company is to provide general insurance across a wide range of classes of business, principally in the UK. The Company consists of three divisions: American International Group UK Limited ("AIGUK"), American International Group Ireland Branch and Lexington.

### **Board of Directors**

P Tromp	appointed 27 October 2017	
A Baldwin.	appointed 24 April 2017	
R O'Malley	appointed 12 December 2018	Resigned 4 February 2022
J Hancock	appointed 14 December 2020	
P Malvasio	appointed 10 October 2018	Resigned 30 June 2021
P Shaw	appointed 1 June 2020	_
D Smith	appointed 1 January 2020	

### **Secretary**

K Hillery

### **Company Registration Number**

The company registration number for American International Group UK Limited is 10737370.

### **Registered Office**

The AIG Building 58 Fenchurch Street London EC3M 4AB

### **Registered Auditors**

Mazars LLP
Chartered Accountants and Statutory Auditors
30 Old Bailey
London
EC4M 7AU

### **Principal Bankers**

Citibank N A
Citigroup Centre
Canada Square
Canary Wharf
London E14 5LB

Annual Report and Financial Statements 30 November 2021

### **Independent Auditors**

Mazars LLP were appointed as auditors by the members of the Company effective from February 2021. In accordance with EU legislation on the mandatory firm rotation ("MFR") of external auditors, the Audit Committee approved the appointment of Mazars for the year ending 30 November 2021.

#### **Dividends**

No dividends were declared or paid during the period (2020: £nil).

### Approach to Risk

The process of risk acceptance and risk management is addressed through a framework of policies, procedures, and internal controls. All policies are subject to Board approval and ongoing review by management, the Risk Committee and Internal Audit. Compliance with regulation, legal and ethical standards is a high priority for the Company. As part of the AIG Inc. Group, the Company conforms to a formal internal control framework which exists to manage financial risks and ensures that controls operate effectively.

In relation to the use of financial instruments, the management of the Company's financial risk in this regard is outlined in the Risk Management Report and also in Note 4 and Note 6.

### **Events after the Reporting Year**

For known events occurring after 30 November 2021, details can be found in Note 29 to these Financial Statements.

### **Going Concern**

The Directors have considered all available information, which includes a review of the Company's current and future performance, solvency position, liquidity, funding capital maintenance and risks and uncertainties. The forecasts prepared and reviewed consider the Company's 3-year strategy through to 2024. The Directors assessment also considers the available financial resources which are supported by prudent investment principles, a high quality of invested assets, sound underwriting procedures, a strong control and risk mitigation environment (including, but not limited to, the use of reinsurance) and the support of a financially strong parent company and therefore believe that the Company is well placed to manage its business and operational risks successfully. The principal risks of the Company, which have been considered as part of the going concern assessment, are outlined in the Risk Management Report in the Directors Report and also in Note 4 – Management of Insurance and Financial Risk. The assumptions used in the Going Concern assessment are consistent with those being used for other areas in the Financial Statements some of which are outlined in Note 3 – Critical Accounting Estimates and Judgements.

The Company has remained resilient to the continued risks and disruption associated with the Covid-19 pandemic and there is confidence that the Company has the strength, liquidity, and strategy to improve on the performance in the coming years and with the benefits, experience, and scale of the AIG group. The Company has considerable financial resources together with long-term contracts with customers and suppliers across the UK.

The Company has considered both quantitative and qualitative data for their going concern assessment one qualitative criteria being considered is the importance of the Company to promote diversity, equity and inclusion initiatives. The Company recognises this to be an important focus area for the insurance industry and financial services going forward. With tangible economic benefits of a diverse and inclusive workforce proven, it is now also seen as an enabler to product innovation in line with evolving customer needs and an enabler to attracting talent, improving culture and reducing industry risk.

Company Registration No: 10737370 Page **24** of **109** 

Annual Report and Financial Statements 30 November 2021

Following the Russian invasion of Ukraine on 24 February 2022, the impact of the current economic and political uncertainty on individuals and businesses could lead to policyholder claims across a number of lines of business. The Company has potential exposure to this in various lines of business, including but not limited to, Marine, Aviation, Transport, Fire and other damage to property, Third Party Liability, Credit and Assistance. There is a high degree of uncertainty in relation to the value of potential insured losses.

There has also been volatility in financial markets due to this event. Whilst there is uncertainty as to the future economic impact of this event, the Company does not hold any investments directly in Russia or Ukraine.

There have been no material uncertainties identified in relation to any events, conditions nor the significant judgements exercised during the going concern assessment. As a consequence, the Directors are confident that the Company is well placed to manage its business risks and has adequate resources to continue in operational existence for a period of at least twelve months from the date these financial statements are signed. Accordingly, the Company continues to prepare its financial statements on a going concern basis.

### **Future Developments**

Likely future developments in the business are discussed in the Strategic Report.

### **Environmental Responsibilities**

The Company's gas emissions information is disclosed in the Strategic Report.

### Financial Risk Management

Further information can be found in Note 4.2.

### **Corporate Governance Arrangements**

Details of Corporate Governance Arrangements are contained in governance arrangements on page 15 and 29.

#### Interaction with Employees

Further information can be found in the Strategic Report under Section 172 Responsibilities.

#### **Engagement with Others**

Further information can be found in the Strategic Report under Section 172 Responsibilities.

### **Directors' Indemnities**

As permitted by the Articles of Association, the Directors have the benefit of an indemnity which is a qualifying third-party indemnity provision as defined by Section 234 of the Companies Act 2006. The indemnity was in force throughout the last financial year and is currently in force. The group company (AIG Inc., 175 Water Street, New York, NY 10038, United States) purchased and maintained throughout the financial year Directors' and Officers' liability insurance in respect of itself and its Directors.

#### Statement of Directors' Responsibilities

The Directors are responsible for preparing the Annual Report and the Financial Statements in accordance with applicable law and regulation.

Company law requires the Directors to prepare financial statements for each financial year. Under that law the Directors have prepared the financial statements in accordance with United Kingdom Generally

Company Registration No: 10737370 Page 25 of 109

Annual Report and Financial Statements 30 November 2021

Accepted Accounting Practice (United Kingdom Accounting Standards, comprising FRS 102 "The Financial Reporting Standard applicable in the UK and Republic of Ireland", and applicable law). Under company law the Directors must not approve the financial statements unless they are satisfied that they give a true and fair view of the state of affairs of the company and of the profit or loss of the company for that period. In preparing the financial statements, the Directors are required to:

- select suitable accounting policies and then apply them consistently.
- state whether applicable United Kingdom Accounting Standards, comprising FRS 102, have been followed, subject to any material departures disclosed and explained in the financial statements.
- make judgements and accounting estimates that are reasonable and prudent; and
- prepare the financial statements on the going concern basis unless it is inappropriate to presume that the company will continue in business.

The Directors are also responsible for safeguarding the assets of the company and hence for taking reasonable steps for the prevention and detection of fraud and other irregularities.

The Directors are responsible for keeping adequate accounting records that are sufficient to show and explain the company's transactions and disclose with reasonable accuracy at any time the financial position of the company and to enable them to ensure that the financial statements comply with the Companies Act 2006.

The Directors are responsible for the maintenance and integrity of the company's website. Legislation in the United Kingdom governing the preparation and dissemination of financial statements may differ from legislation in other jurisdictions.

### **Directors' Confirmations**

In the case of each Director in office at the date the Directors' Report is approved:

- so far as the director is aware, there is no relevant audit information of which the company's auditors are unaware; and
- they have taken all the steps that they ought to have taken as a director in order to make themselves aware of any relevant audit information and to establish that the company's auditors are aware of that information.

On behalf of the Board

Mr. Anthony Baldwin
Chief Executive Officer

03 May 2022

Company Registration No: 10737370

Page **26** of **109** 

Annual Report and Financial Statements 30 November 2021

### **Meet the Directors**

The names of the current directors are listed on page 23. As at the date of this report the Board comprises the Chair and Independent Non-Executive Director, two Executive Directors, three Independent Non-Executive Directors (INEDs) and one Non-Executive Director. Details of the current Directors are set out below.

### Mr P. Tromp

Chair and Independent Non-Executive Director

Philippe Tromp joined the board of AlGUK's predecessor, AEL on 25 June 2012. Mr Tromp was appointed as AlGUK Board Chair on 1 January 2020 having previously served as Chair of the Audit Committee. Mr Tromp is also Chair of the Remuneration Committee with effect from 1 January 2020.

Mr Tromp has over 36 years' experience across the financial services industry. Mr. Tromp has a broad range of experience gained in debt capital markets, asset-backed securitisation, infrastructure finance, market infrastructure, financial technology, and general insurance.

From 2010 to 2013, he led a start-up behind the development of a multi-dealer institutional electronic trading platform for credit products. Previously he spent 16 years in senior roles in the international business of operations of the monoline insurer Financial Security Assurance and led the international business operations through the downsizing following the 2008 financial crisis. Mr. Tromp also serves the boards of Euroclear UK & International as Chair of its Risk Committee and of Visa Europe as Chair of its Risk Committee, with both roles utilising his understanding of commercial, risk management, regulatory and governance issues.

#### Mr A. Baldwin

Chief Executive Officer

Anthony Baldwin is Chief Executive Officer (CEO), which covers all AIG's UK general insurance activities. Prior to this Mr Baldwin was CEO for AEL, AIG's core pan European general insurance subsidiary which merged into AESA on 1 December 2018.

Mr Baldwin is based in London and leads the Executive Committee of AlGUK. He works closely with the Board and UK senior management to formulate AlG's profitable growth strategies for the UK and ensure that AlG has the structure, resources, talent, and regulatory governance to execute these strategies successfully.

His prior roles at AIG were as Managing Director and Head of Distribution, EMEA, leading the execution of AIG's distribution strategy in the region, and working closely with Commercial and Consumer teams to deliver sustainable client value. He has also served as Managing Director of AIG's European Country Operations, overseeing operations across 26 European countries.

Mr Baldwin has over 22 years of experience at AIG. He joined AIG's Financial Lines division in 1995 as Financial Institutions Manager for the UK and Ireland. He later became Chief Underwriting Officer for Financial Lines UK and Ireland in 2004, and two years later, was appointed Financial Lines Manager UK and Ireland. In 2008, he was appointed Senior Vice President of AIG's International Commercial Lines division, with responsibility for AIG's international Financial Lines portfolio.

### Mrs R. O'Malley

Chief Financial Officer

Romaney O'Malley joined AIG in January 2010 as the CFO for Africa providing leadership across that continent in all matters financial, regulatory, management reporting and rating agency relationship management. She was also a member of the operating subsidiary boards. In addition to the CFO role, Mrs O'Malley added Head of Capital Management and Restructuring in AIG's Emerging Markets space comprising 21 countries throughout Africa, the Middle East and the Eastern European countries.

Company Registration No: 10737370 Page 27 of 109

Annual Report and Financial Statements 30 November 2021

Mrs O'Malley is a qualified accountant with 22 years' industry experience both in senior finance and insurance business management roles both at AIG and also other large insurers such as Liberty and Swiss Re. Prior to her current role as CFO of AIGUK, Mrs O'Malley was leading AIG's UK Regions, a role that was accountable at the P&L level for all of AIG's UK branch distribution and underwriting operations outside of London. Prior to this Mrs O'Malley was the General Manager for Belgium and Luxembourg. Mrs O'Malley resigned on 4 February 2022.

### Mrs P. Shaw

Independent Non-Executive Director

Penny Shaw joined AIG as an independent non-executive director on 1 June 2020.

Mrs Shaw has over 25 years of experience in the insurance industry, she is a qualified actuary and risk professional. She most recently held the position of Group Chief Risk Officer for The Hanover Group and its subsidiary Chaucer, latterly supporting Chaucer through their owner transition, leaving in March 2020. She was responsible for the overall performance, direction and management of enterprise risk management, underwriting risk management, exposure management as well as responsibility for legal, compliance and corporate governance functions.

Before joining the Hanover Group in 2014, Mrs Shaw was Group Chief Risk Officer for Hiscox. Prior to this, she was with ACE (now Chubb) for 10 years as European Head of Risk Management and Capital and various senior actuarial roles.

Mrs Shaw is currently an independent non-executive director for Assured Guaranty Europe plc and Catalina UK Companies and is a Chartered Director.

### Mr D. Smith

Independent Non-Executive Director

David Smith joined AIG as an independent non-executive director on 1 January 2020.

Mr Smith is a Chartered Engineer and spent his early career in engineering consultancy and technical services. He served 27 years in varying roles at Zurich Insurance, including Managing Director of the UK Commercial and Personal Insurance Lines businesses, leaving as CEO in April 2015.

From 2004 to 2015 he was an independent non-executive director at Polaris UK Ltd, the insurance industry standards and software body, chairing the Board from 2013 to 2015. He is currently the Chairman at Lockton Companies LLP, an independent non-executive director at Bupa Insurance Ltd, and a Member of the Board at the Chartered Insurance Institute.

#### Mr J. Hancock

Group Non-Executive Director

Jon Hancock is Chief Executive Officer of International General Insurance and serves on AIG's General Insurance Executive Leadership Team.

Mr Hancock leads AIG's International General Insurance operations, which include gross premiums of approximately \$18 billion of commercial and personal insurance businesses in Asia Pacific, Japan, United Kingdom, Europe, Middle East and Africa and Latin America and Caribbean. In this role, he is responsible for the operation and long-term strategy to deliver profitable growth and enhanced service to clients and distribution partners across AIG's extensive international footprint.

Mr Hancock has more than 30 years of insurance industry and international operating experience. He joined AIG in June 2020 from Lloyd's, where he was Performance Management Director with responsibility for overseeing performance and risk management globally across the Lloyd's market. He also served as a member of the Lloyd's Franchise Board.

Prior to Lloyd's, Mr Hancock enjoyed a career of more than 25 years at RSA Insurance Group, including as Managing Director of UK Commercial, which encompassed RSA's European Specialty businesses, Company Registration No: 10737370

Page 28 of 109

Annual Report and Financial Statements 30 November 2021

and Global Broker Relationship Director. Previously, he served as RSA's Chief Executive Officer, Asia and Middle East, and held chief underwriter and risk roles in a variety of developed and emerging markets.

# Governance Report for the year ended 30 November 2021

### Summary

The Company believes a strong system of governance supports the delivery of its strategic objectives and provides an effective and controlled decision-making process for the benefit of its customers, staff and all stakeholders. An established risk governance structure exists which provides oversight over the Company's decision-making framework within which material risks are continually identified, assessed, monitored and managed. The Board delegates clearly defined responsibilities to various committees. The Company believes that good governance is about much more than committees: it is about ensuring the stability, consistency and innovativeness of our business in order to make sure our customers' expectations are met and exceeded.

### **Governance Structure**

The Directors sit on a broad range of Committees forming the AlGUK Governance Structure as illustrated and discussed on page 40.

	Philippe	Anthony	Romaney	Penny	David
	Tromp	Baldwin	O'Malley	Shaw	Smith
Main Board	С	М	M	M	M
Audit Committee	M		-	M	M
Board Risk Committee	M	M		M	С
Executive Committee		С	M		
Underwriting and Reserves Committee	Μ.	1.4	M	С	M
Remuneration Committee	С				
Risk and Capital Committee			М		

M - indicates membership of that board or committee

### **Principal Committees**

The AIG Board and the five key committees are listed below and provide an overview of the governance arrangements for the Company.

		The Board		
Audit Committee	Board Risk Committee	Executive Committee	Reserves and Underwriting Committee	Remuneration Committee
Chaired by Mr P Tromp (interim position). Composed of Independent Non- Executive	Chaired by Mr D Smith. Composed of Independent Non-Executive Directors, Directors and Senior	Chaired by Mr A Baldwin. Composed of Senior Management across key business	Chaired by Mrs P Shaw. Composed of Independent Non-Executive Directors, Directors and Senior	Chaired by Mr P Tromp. Composed of additional Independent Non- Executive Directors.
Directors.	Management.	functions.	Management.	ě-

C - indicates chairmanship of that board or committee

Annual Report and Financial Statements 30 November 2021

#### The Board

#### **Fundamental Purpose**

The Board has overall responsibility for the management of AIGUK. Its role is to provide entrepreneurial leadership of the Company within a framework of prudent and effective controls which enables each of the risks faced by the Company to be assessed and managed. The Board is responsible for promoting the long-term success of the Company whilst securing an appropriate degree of protection for policyholders and, in particular, for setting the Company's strategic aims, monitoring management's performance against those strategic aims, setting the Company's risk appetite, ensuring the Company is adequately resourced and that effective controls are in place.

#### **Composition and Frequency of Meetings**

The Board meets at least six times a year (quarterly plus additional meetings to review the annual report and the following year's business plan and budget), with more frequent meetings as required. It is composed of a mix of Executive Directors and Independent Non-Executive Directors, so as to achieve a balance of skills, experience, challenge, and debate and so that no individual or small group of individuals can dominate its decision taking.

#### Agenda and Management Information

There are various core standing items that form the Board's agenda. These include:

- Business Review
- Strategy
- Finance
- Investments
- Actuarial & Reserving
- Risk
- Audit
- Legal & Compliance
- Human Resources
- Data Management

Other ad hoc items can be added as business needs require by way of prior co-ordination with Company Secretariat.

#### **Audit Committee**

#### **Fundamental Purpose**

The role of the Audit Committee is to:

- Assist the Board in discharging its responsibilities for the integrity of the Company's financial statements;
- Provide independent and objective assurance and oversight of the effectiveness of the systems
  of internal controls (financial, operational, compliance and risk management), including those
  systems and controls reviewed by Internal Audit;
- Provide oversight of the qualifications, independence and performance of External Audit; and
- Monitor the Company's compliance with legal and regulatory requirements.

#### **Composition and Frequency of Meetings**

The Audit Committee is composed of the independent non-executive directors. The CFO, General Counsel, Head of Internal Audit and lead partner of AlGUK's External Auditors are standing invitees. The Committee meets at least quarterly, with more frequent meetings as required.

Company Registration No: 10737370 Page 30 of 109

Annual Report and Financial Statements 30 November 2021

### Agenda and Management Information

The regular feeds into the Audit Committee to enable it to fulfil its terms of reference are:

- Finance
- Internal Audit
- External Audit
- Internal Control & Risk Management
- Governance
- Private Sessions for the Committee to meet with the External Auditor and Executive Management being the CEO, CFO, Head of Internal Audit and Head of Compliance.

#### **Board Risk Committee**

#### **Fundamental Purpose**

The role of the Board Risk Committee is to challenge, oversee and monitor the management of risks within the Company to ensure they are being managed within the risk governance requirements and risk appetite approved by the Board.

### **Composition and Frequency of Meetings**

The Board Risk Committee is composed of the independent non-executive directors plus the Chief Executive Officer, the Chief Risk Officer, the Chief Operating Officer and the General Counsel. It meets quarterly, including to ensure that risks to the business plan and the capital implications are adequately identified and assessed as part of the business planning process and that appropriate mitigants are in place.

### Agenda and Management Information

The regular feeds into the Board Risk Committee to enable it to fulfil its terms of reference are:

- Capital Management
- Risk & Capital Report
- Enterprise Risk Management Report
- Operational Risk
- Credit Risk
- Market Risk
- Insurance Risk
- Stress & Scenario Testing Reports
- IT & Systems Update
- Internal Model Update

#### **Executive Committee**

### **Fundamental Purpose**

The Executive Committee has responsibility for developing and implementing strategy for and managing operational issues. It is responsible to the Board for day-to-day management of the Company. It develops strategy (for example, through annual business and capital plans), proposes the strategy to the AIGUK Board and once approved, implements it.

#### **Composition and Frequency of Meetings**

Typically, the Executive Committee meets quarterly. It is composed of the CEO and a mix of senior executives.

### **Agenda and Management Information**

The meeting looks at operational, people and governance performance and regulatory reports using its core standing items to form the agenda. Other ad hoc items can be added as business needs require by way of prior co-ordination with Company Secretariat. It receives reports from each core business unit to enable it to monitor progress against the strategic plan, and, where applicable, develop and

Company Registration No: 10737370 Page **31** of **109** 

Annual Report and Financial Statements 30 November 2021

propose material adjustments to the Board. It also maintains an oversight of transformation projects and other strategic initiatives.

### Reserves and Underwriting Committee

#### **Fundamental Purpose**

The role of the Reserves and Underwriting Committee is to ensure that the Company maintains reasonable and adequate technical reserves and provides oversight and challenge of underwriting governance.

### **Composition and Frequency of Meetings**

The Reserves and Underwriting Committee is composed of three independent non-executive directors, the CFO, the Chief Actuary, the UK Chief Claims Officer and key Profit Centre Managers ("PCM's"). The Committee meets at least quarterly.

### **Agenda and Management Information**

The Reserves and Underwriting Committee is accountable to the Board. The Committee is also subject to oversight and independent challenge of the Board Risk Committee. The main responsibilities of the Committee are to:

- review and if appropriate approve the relevant Global Reserve Policy(s);
- set the reserves (including Unearned Premium Reserves, Incurred But Not Enough Reported, Incurred But Not Reported, Unallocated Loss Adjustment Expenses and ad-hoc reserves) within the range of actuarial reasonable best estimates provided, in line with the Company's reserving policy.
- track underwriting across the Company to ensure it is consistent with the Company's risk appetites, strategic objectives and business plan;
- review the rating and price achieved versus the technical price and consider the impact on the combined ratio set out in the Annual Business Plan; and
- carry out 'deep dives' into particular areas of underwriting both technical and operations.

Core components of the regular feeds into the Reserves and Underwriting Committee includes input from:

- Internal and external actuaries (e.g. on assumptions used to calculate technical reserves and sensitivity of projections),
- Underwriting on changes to areas such as policy conditions and pricing that could affect reserving levels,
- Claims on large loss events, weather events and other catastrophes, and
- Reports on social, legal and economic environmental changes that could impact future reserving levels.

#### **Remuneration Committee**

#### **Fundamental Purpose**

The Remuneration Committee has delegated responsibility from the Board to oversee the on-going appropriateness of the AIG Compensation Philosophy and its application to the company, pay and benefits of each of the executive directors, the Executive Committee and other Key Function Holders in line with the remuneration policy of the AIG Group.

The Remuneration Committee also considers and advises the Board on the application of the remuneration policy in relation to the executive directors and other Material Risk Takers, specifically ensuring avoidance of incentive programmes that encourage employees to take unnecessary or excessive risk.

The Remuneration Committee also considers and advises the Board on the application of the remuneration policy of the AIG Group generally.

Company Registration No: 10737370 Page **32** of **109** 

Annual Report and Financial Statements 30 November 2021

### **Composition and Frequency of Meetings**

The Remuneration Committee is composed of three independent non-executive directors. The General Counsel, Chief Risk Officer and the Head of HR are standing invitees. The Committee meets at least twice per year.

### Agenda and Management Information

The Remuneration Committee reviews the design of the applicable AIG Group remuneration structure to ensure it is designed to:

- promote the long-term success of the Company;
- ensure performance-related elements are transparent, stretching and rigorously applied;
- be in accordance with standard market practice;
- · be consistent with good risk management;
- meet regulatory requirements; and
- match the current financial situation and future prospects of the Company.

Core components of the regular feeds into the Remuneration Committee to enable it to fulfil its terms of reference include input:

- reviewing and endorsing on behalf of the Board the application of the AIG Group's approved remuneration policy relating to the total remuneration (and its individual components) paid to the executive directors and Material Risk Takers;
- reviewing the AIG Group remuneration policy from time to time as approved by the AIG Group;
- monitoring the management, level and structure of remuneration for Executive Committee and other Material Risk Takers;
- considering the policy and principles designed by the AIG Group to be applied by management in relation to any annual performance-related pay schemes, including Long Term Incentive Plans ('LTIP'), operated by the Company.
- reviewing and considering reports from the Human Resources Executive on the operation of the AIG Group's remuneration policy and its effectiveness as it affects AIGUK;
- reviewing reports from the HR Executive concerning the operation of the HR Department in relation to the setting of objectives and the monitoring of performance to support the application of the compensation philosophy, particularly in terms of good risk management.
- ensuring Material Risk Takers remuneration in all its forms compares appropriately with the equivalent markets;
- reporting to the Board at regular intervals on the matters it has reviewed, making recommendations when requested or when they consider appropriate.

### **Internal Audit**

The Board, senior management, Internal Audit, other second line functions, business managers and all colleagues have a shared commitment to maintain and enhance the integrity of the Company's control environment. Within the context of the control framework, auditing is an independent risk assessment function established within the organisation to evaluate, test, and report on the adequacy and effectiveness of management's systems of internal control, providing a third line of defence.

The purpose of these evaluations and tests is to:

- Assist the Audit Committee in executing their oversight responsibilities and,
- Provide an independent assessment of the Company's system of internal control, through reviewing how effectively key risks are being managed, and assist management in the effective discharge of its responsibilities by carrying out independent appraisals and making recommendations for improvement.

Company Registration No: 10737370 Page 33 of 109

Annual Report and Financial Statements 30 November 2021

The Internal Audit function is responsible for establishing, implementing and maintaining an effective and efficient audit programme, taking into account the Company's activities, system of governance and risk management processes.

The Internal Audit function reports to the Audit Committee.

#### **Maintaining Audit Independence**

The Internal Audit function reports on the audit programme, its status, and the condition of the control environment directly to the Board through the Audit Committee. This reporting relationship which also includes audit plans, financial budgets and staffing considerations is designed to ensure the ongoing independence of the Internal Audit function in order to provide for the objectivity of its findings, recommendations and opinions.

The Head of Internal Audit is authorised by the Audit Committee to have full and complete access to any of the organisation's records, properties and personnel and is authorised to designate members of the audit staff to have such full and complete access in the discharging of their responsibilities.

Consistent with generally accepted professional internal auditing standards relating to independence, objectivity and authority, internal auditors are not to engage in developing or installing procedures or preparing records, or in any other activity which would normally be the subject of audits. Internal auditors are not to have direct responsibility or any authority over any of the activities or operations that they review. Internal auditors will assist management in maintaining adequate and effective systems of controls through objective appraisals, recommendations and control consultations.

### Management of Accounting Policies and Significant Areas of Focus

#### **Principal Accounting Policies**

The Company actively manages and reviews its accounting policies in order to prepare its financial statements in accordance with Company law. The principal accounting policies of the Company are:

- 1. Basis of Preparation
- 2. Foreign Currency
- 3. Insurance Contracts

Further detail on all the adopted accounting policies can be found in Note 2 on page 58.

#### **Principal Areas of Management Focus**

The Company, largely through the Board Risk and Audit Committees, considers the following issues of most significance in the management of its business.

### Loss Reserves

The Company's reserves provide for the estimated value of unsettled and unreported claims at the reporting date based on a thorough evaluation process undertaken using market-wide actuarial techniques and expert judgement, informed by historical data, claims expertise and external benchmarks.

The Company has ensured that management exercise appropriate judgement and control in estimating insurance contract liabilities including assessing the impact of claims trends and other influencing factors and continuing to enhance the analytics underlying the reserve estimates.

However, the nature of these liabilities is inherently uncertain, in timing of reporting, settlement and quantum, and therefore it is likely that the final outcome will prove to be different from the original liability established, perhaps materially so.

This uncertainty manifests significantly in lines of business with longer reporting and settlement delays as well as those for which low-frequency large or catastrophic losses can occur, including new products. There is also systemic uncertainty arising from exposure to economic inflation, financial market Company Registration No: 10737370

Page 34 of 109

Annual Report and Financial Statements 30 November 2021

movements, medical and technological developments, legislative changes and changes in policyholder behaviour.

We also note that the following specific areas of reserve uncertainty for the Company are as follows:

- Financial Lines: This is a key area of uncertainty given the current macro environment, and increased market and regulatory scrutiny of the banks which the Company insures.
- Liabilities: Ministry of Justice reforms and LASPO (Legal Aid, Sentencing and Punishment of Offenders Act), PPO claims, abuse and disease claims.
- General volatility in respect of specific large claims.
- Claims experience is subject to natural catastrophes across the world given the global exposure
  of risks underwritten by the Company. The frequency and severity of such events have a high
  degree of uncertainty associated with them;
- The impact of COVID-19 on claims behaviour and the wider impact on the global economy; and
- There is a higher level of uncertainty for the more recent accident years given their early stage in development.

#### **Valuation of Investments**

The majority of the Company's financial investments are carried at fair value. The fair value of a financial instrument is the amount that would be received from the sale of an asset or paid to transfer a liability in an orderly arm's length transaction between willing and knowledgeable market participants at the measurement date. This policy applies to all available for sale debt instruments. For short term investments and loans receivable, amounts are reported at cost in accordance with IAS 39. Further details can be found in Note 6.

### **Revenue Recognition**

Insurance contracts are recognised, measured and reported in accordance with FRS 103 'Insurance Contracts'. A contract is recognised as an insurance contract if it involves the assumption by the Company of significant insurance risk. Insurance risk is transferred to the Company where it agrees to compensate a policyholder if a specified uncertain event, other than those caused by changes in a financial variable such as interest and foreign exchange rates, adversely affects the policyholder. Once a contract has been classified as an insurance contract, it remains an insurance contract until derecognised, even if the insurance risk becomes insignificant during this period.

Premiums written relate to business incepted during the year, both direct and assumed, together with any difference between premiums booked for prior years and those previously accrued. Premiums are stated net of insurance premium taxes and duties levied. Unearned premiums represent the proportion of premiums written that relate to periods of insurance coverage to be provided in periods subsequent to the reporting date. Unearned premiums are earned as revenue over the period of the contract and are principally calculated on a daily pro rata basis, unless there is a marked unevenness in the incidence of risk over the coverage period. In these cases, premiums are recognised based on the assessed incidence of risk.

Further detail can be found in Note 2.3.

The Company makes an estimate of premiums written during the year that have not yet been notified by the financial year end based on prior year experience and current year business volumes. The pipeline premium is booked together with an assessment of the related unearned premium reserve and an estimate of claims incurred but not reported. A test is performed of actual premium received against prior year pipeline premium accruals and the estimation process adjusted if necessary to increase the accuracy of the current year estimate.

Company Registration No: 10737370 Page 35 of 109

Annual Report and Financial Statements 30 November 2021

# Risk Management Report for the year ended 30 November 2021

### **Risk Management Framework**

#### Overview

AIGUK believes that a strong, effective and embedded Risk Management Framework is crucial to maintaining successful business operations and delivering sustainable, long-term profitability. We achieve this through a strong risk culture articulated by effective Enterprise Risk Management (ERM) senior leadership and embodied by management at all levels through our governance structure and risk management processes.

AIGUK's approach to risk-taking is quantified through its risk appetite statement which aligns the company's strategic business goals against the risks it faces, ensuring that these risks are maintained at levels consistent with the company's financial resources. This, in tandem with continuous management and monitoring of the company's capital position, ensures that the Company continues to manage its business in an environment of controlled, proportionate risk-taking to generate sustainable earnings and deliver long-term value for AIG's shareholder.

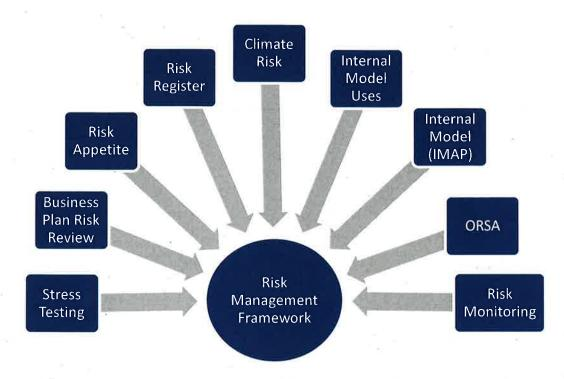
The Company's adherence to its quantified risk parameters is supported by ongoing risk identification exercises conducted across the company, the outputs of which are documented within a standing risk register framework which captures the material risks that the company faces. Identified risks are then managed through the application of a set of policies aligned to AlG's global corporate policies that define risk management processes and controls adopted across our business.

The impact of these risk management and risk mitigation activities is given appropriate context through the utilisation of risk management information, which includes the results of our stress testing programs as well as periodical risk reporting assessments provided to executive risk committees, thereby allowing senior management to take the appropriate decisions required to manage the Company as a risk-aware business.

The Board, via the Board Risk Committee, has ultimate responsibility for development and oversight of the Risk Management Framework; the Board delegates the management of risks within AIGUK's risk appetite and the risk governance framework to the Risk and Capital Committee (RCC). The RCC escalates matters of importance to the Board Risk Committee as needed. A diagram covering the key aspects of the Risk Management Framework is provided below:

Company Registration No: 10737370 Page **36** of **109** 

Annual Report and Financial Statements 30 November 2021



- Risk Appetite: Management's approach to risk-taking will be quantified through the company's risk
  appetite statement which will define the level of risk that the company is prepared to accept in pursuit
  of its business objectives. It describes the relationship between risk and reward.
- **Risk Register:** Risks identified will be documented within the Company's Risk Register. The Company will have in place a three-tier structure for the capture, discussion and assessment of risks. The three tiers will comprise of entity level risks (tier 1), executive committee level risks to be managed by the respective risk committees (tier 2) and control risks (tier 3).
- **Solvency II Internal Model:** The primary function of the Internal Model is as a tool for risk management which will be designed to ensure that all material quantifiable risks which the company is exposed to will be captured. Other key uses of the model will include capital management, insurance portfolio management, reinsurance management and investment management.
- ORSA: An Own Risk and Solvency Assessment ('ORSA') will be produced for the company at least once a year for use by management and for the regulator. The ORSA will provide an assessment of the risk profile and capital needs of the company including a forward-looking view over the planning horizon, including stress testing results.
- Risk Monitoring: ERM continuously monitor the risks identified in the risk management information, which will include results of stress testing programs as well as periodical risk reporting assessments, that will be provided to the company's management thereby allowing them to take the appropriate decisions required to manage the company as a risk-aware business.
- Stress Testing: As part of its Risk Management Framework, the Company undertakes stress and scenario testing across the business to determine the profit and loss impact on the company. Stress testing provides valuable input for the Company through informing senior management of how simulated 'real life' events create risks that ultimately impact the Company's capital position.
- Business Plan Risk Review: ERM perform a detailed annual review of the company's Business
  Plan which will include retrospective review of prior year's Budget against actuals, assessment of
  the Company's capital adequacy over the planning horizon, stress and scenario testing and
  qualitative deep dives across each of the Company's key risk areas. The outputs of this review will
  be submitted to the Board alongside the annual Business Plan. Risk hotspots identified from this

Annual Report and Financial Statements 30 November 2021

assessment will be recorded, graded and subject to ongoing monitoring and reporting to the RCC and Board Risk Committee.

Climate Risk: The Company recognises the scientific consensus that climate change is a reality of
increasing global concern and potentially poses serious financial implications for AIGUK. The
Company assumes climate risks through its normal course of business, including a range of
insurance, investment, and other financial services activities.

The Risk Management Framework supports the identification, measurement, management, monitoring and reporting of our major risk groupings, which include but are not limited to:

- Insurance Risk
- Market Risk
- Liquidity Risk
- Operational Risk
- Credit Risk
- Technology Risk
- Business & Strategy Risk

## **Risk Culture**

AIGUK has an ongoing commitment towards maintaining an effective risk culture as it is critical to our success in maintaining and developing an effective risk management system. The five key elements which underpin the risk culture are:

## 1. Visible Leadership

Senior management takes an active role in promoting the Risk Management Framework. The Company has a framework of risk committees, risk reporting and controls embedded in the business. The principal risk committees of the Board and management are designed to support AIGUK's efforts in embedding a strong risk culture through the integration of risk management with business activities.

## 2. Communication

Internal communication to all levels of management and staff to describe and inform (to an appropriate level of detail) the risk framework (strategy and governance), risk policies/procedures and the company risk profile. The Risk Governance Framework strives to provide information on the impact of risk management operations and the current risk profile. Without effective communication of the Company's Risk Profile, key stakeholders within the business will not be able to make appropriate decisions required to manage the company as a risk-aware business.

## 3. Involvement

Appropriate contribution at all levels of management and staff to the processes of identifying, assessing, managing, monitoring and reporting risks. All employees have a responsibility to manage risk. AIGUK utilises the "Three Lines of Defence" model for risk management:

Three Lines of Defence	
First Line of Defence	Composed of those profit centres and corporate functions that originate risks and have primary responsibility for managing risks, including identifying, assessing, controlling, monitoring, and reporting risk quantities.
Second Line of Defence	Composed of ERM and other assurance functions, such as Compliance, which perform independent risk assessments and ERM, as an independent function which undertakes a review and challenge covering the First Line of Defence.

Annual Report and Financial Statements 30 November 2021

## Third Line of Defence

The Internal Audit Group (IAG) comprises the independent assurance provided to the Audit Committee. IAG undertakes a programme of risk-based audits covering aspects of the First and Second Line of Defence.

## 4. Compensation

Alignment of incentives to risk management objectives and use of risk adjusted performance measures to evaluate performance.

## 5. Professional Development

Provision of information and appropriate levels of training to elevate individual competencies, and thereby organisational capabilities, in risk management across the Company.

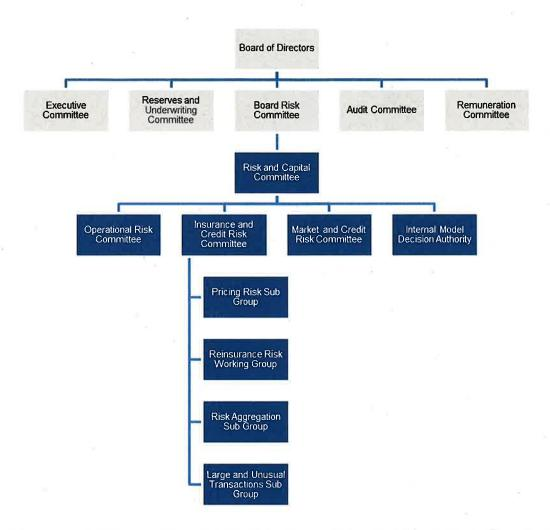
The Board believes that an effective risk culture is achieved by an effective blend of both constraints and incentives.

## **Risk Governance**

Underpinning the company's risk culture is a Risk Governance structure that encompasses its principal business operations and risk areas, and defines a framework of risk committees, risk reporting and risk controls embedded throughout the business.

The current risk governance structure provides an oversight and decision-making framework within which material risks are continually identified, assessed, monitored and managed at a regional level, utilising outputs from the Economic Capital Model (ECM) where appropriate. The organisation chart below provides a high-level overview of the risk governance structure:

Annual Report and Financial Statements 30 November 2021



The governance structure has three distinct levels of committees, Board committees, Executive Risk committees and working groups and is designed to support the Company's efforts in embedding a strong risk culture through the integration of risk management with regulatory requirements and business activities such as strategy and planning. Each of these committees and working groups have a distinct role to play within the Risk Governance Framework.

## Responsibilities of the Executive Risk Committees

The Executive Risk Committees currently comprise the RCC, which reports to the Executive Committee and the Board Risk Committee. The RCC is authorised by the Board Risk Committee to implement, manage and control the Risk Management Framework.

In order to fulfil this wide-ranging responsibility, the RCC has delegated responsibility to three risk-specific committees (Insurance, Market & Credit and Operational) to monitor and manage the Company's risk profile in each of these areas at a more granular level. Credit Risk has its relevant components reported at the Insurance and Market & Credit Risk Committees respectively. Each Committee is chaired by a member of the Executive Committee. Other members include relevant business heads, risk experts from ERM and actuarial expertise from the ECM team.

Annual Report and Financial Statements 30 November 2021

The Executive Risk Committees share three core responsibilities:

## 1. General Risk Oversight

The Executive Risk Committees are responsible for the identification of new and emerging risks, reviewing Risk MI to determine the likelihood of risks crystallising, continually reviewing and updating risks and associated mitigating controls within the Risk Register, and discussing loss events, with a view to determining remediation plans in order to minimise the severity and frequency of such events.

## 2. Internal Model Oversight and Validation

The Executive Risk Committees are furthermore responsible for providing oversight over the ECM, with a view to ensuring that the model's design, implementation and resultant outputs are and continue to be appropriate for direct business decision making and are in alignment with business knowledge and recent experience.

In addition, the Executive Risk Committees also share a responsibility for providing oversight over the Internal Model (IM), with a view to ensuring that the IM expert judgements and resultant outputs are in line with expectations based on business performance, as well as making recommendations on the maintenance of and changes to the Internal Model.

## 3. Monitoring of the Risk Profile

Executive Risk Committees are required to monitor and take business decisions on the current and future risk profile that relates to their respective risk area. This ensures that compliance with the company's risk appetite is maintained. The Committees address this responsibility through execution of the following activities:

- The monitoring of risk exposures through Risk Management Information provided to each meeting.
- To review and determine changes in risk limits and the appetite for loss within their specific risk area, utilising the latest ECM outputs, and to pass their recommendations up for approval.
- Continuous re-assessment of all relevant risks and associated mitigating controls to identify whether
  the control framework around each is sufficient to keep each risk within the risk appetite.

The RCC also delegates responsibility to the Internal Model Decision Authority (IMDA) to cover specific aspects of risk management that are concerned with the effective operation and utilisation of the ECM:

 The IMDA acts as an advisory panel for the RCC, providing detailed technical oversight of ECMrelated activities and any issues that may emerge. The IMDA also advises the RCC on technical aspects of the ECM to aid in shaping the risk profile of the company.

In addition, the Product Development Forums oversee profit centres' adherence to product development controls and processes, thus helping to ensure that associated Conduct Risk issues pertaining to development and launch of new products is appropriately managed. ERM is also represented in these forums.

## **Responsibilities of Working Group Committees**

There are several working groups that focus on aspects of Insurance Risk and report up to the Insurance Risk Committee on any recommendations and findings undertaken as a result of the execution of their responsibilities. The responsibilities of each committee are as follows:

- **Pricing Sub-Group** To ensure underwriting adherence to technical pricing, to drive improvements in rating strength and pricing integrity and to monitor and analyse the pricing risk profile.
- **Reinsurance Sub-Group** To set the reinsurance strategy and to recommend reinsurance treaty structures.
- Risk Aggregation Sub-Group The aggregation and analysis of risk accumulation of key perils.

In addition, a Large and Unusual Transaction (LUT) referral group is in place, which convenes to consider transactions that meet or exceed set trigger levels in relation to the Risk Profile before the Company becomes committed. The LUT is an ad hoc meeting of the RCC.

Company Registration No: 10737370 Page **41** of **109** 

Annual Report and Financial Statements 30 November 2021

## Risk Appetite

The Company believes that strong, effective and embedded risk management is crucial to maintaining successful business operations and delivering sustainable, long-term profitability. The Company achieves this through a strong risk culture articulated by its senior leadership and embodied by management at all levels of the organization through AIG's governance structure and risk management processes and frameworks, including its Risk Appetite Framework.

The Risk Appetite Framework integrates stakeholder interests, strategic business goals and available financial resources. It is intended to balance these interests, goals and resources by taking measured risks that generate repeatable, sustainable earnings and produce long-term value.

The Risk Appetite Framework also includes a Statement of Risk Appetite and a set of supporting tools employed to manage its risk profile and financial resources. Specifically:

- A Statement of Risk Appetite that articulates the company's philosophy and principles of risk taking in relation to its strategic and business objectives,
- A set of Risk Tolerances on capital and liquidity measures as quantitative measures of its aggregate risk taking.
- A Risk Limits Framework to quantitatively monitor, measure and control risks that are core to our operations,
- Control measures including policies and procedures that set standards on practices for the taking and management of the company's risks, including risks that are inherent to its operations but are not compensated for. The company has adopted the AIG Group's policies and procedures.

The Risk Appetite Framework needs to be flexible and reactive to the changing market conditions, AIG and the Company's financial strength, and the competitive landscape. Therefore, the Statement of Risk Appetite, Risk Tolerances and Risk Limits will be reviewed and updated at least annually.

The risk appetite aligns to the wider AIG Risk Appetite Framework, through a consistent articulation of risk types, capital thresholds and risk tolerances and limits.

## Risk Register

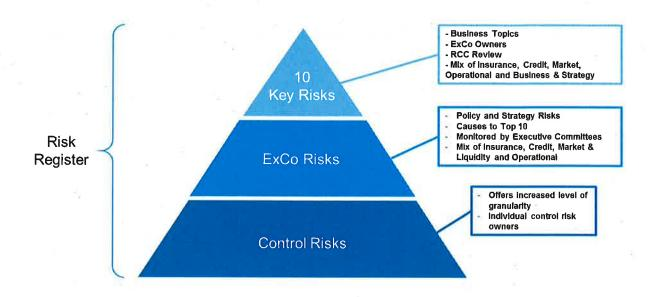
There is a three-tier structure in place for the capture, discussion and assessment of risks. The current three-tier structure is described below:

- Tier 1: Comprises of the entity level key risks, spanning the whole of the Company's operations. These risks are owned at the RCC level.
- Tier 2: Comprises of granular executive owned risks which are managed through the Executive Risk Committees reporting up to the RCC (being the Insurance, Market and Operational Risk Committees).
- Tier 3: Comprises of control risks; these support executive owned risks with enhanced granularity
  and are designed to mitigate the frequency and/or severity of a given risk. The more effective a key
  control is, the greater its ability to mitigate the impact of the risk it is linked to. The reverse is also
  true.

The risks identified at Tier 2 and Tier 3 levels are designed to align to the entity level key risks identified for Tier 1. This enables the company to maintain a dynamic, interactive, risk register structure, where issues or developments within specific risks at a certain level are discussed and considered for relevant risks within the other tiers. This also allows the company to better reflect the dynamic, ever-changing, risk landscape that it currently operates within. A diagram of the three levels of risk is provided below for illustration purposes:

Company Registration No: 10737370 Page 42 of 109

Annual Report and Financial Statements 30 November 2021



## Tier 1: Entity Level Key Risks

The entity level Key Risks are designed to align to the five main risk categories of Insurance, Market, Operational, Credit and Business/Strategy Risk. This allows the company to produce risk dashboards for the RCC, Executive Committee and Board Risk Committee covering all these key risks, as well as a more detailed report for each relevant Risk Committee.

#### Tier 2: ExCo Risks

The entity level key risks within Tier 1 are then broken down into more granular Executive Committee risks. These Executive Committee risks are managed by the respective Insurance, Market and Operational risk committees, with cross-cutting Business/Strategy Risks managed at the RCC. Each of these risks has several potential causes and controls which require review and management, interacting with global and regional support functions. These Executive Committee risks are supported by specific tailored Key Risk Indicators for use in committee decision making.

#### **Risk Register Platform**

The Company Risk Register incorporates risk assessments for all of the entity-level key risks and second-tier ExCo-level risks, as well as details of risk owners, sub-owners and underlying controls for the ExCo-level risks with the ability to view a real-time overview of the risk profile. The Register is updated quarterly by the Heads of Insurance, Market, Credit and Operational Risk in consultation with relevant risk and control owners and is discussed within individual executive risk committees before being incorporated within reporting to the RCC and the Board Risk Committee.

Annual Report and Financial Statements 30 November 2021

# Independent auditors' report to the members of American International Group UK Limited

## **Opinion**

We have audited the financial statements of American International Group UK Limited (the 'company') for the year ended 30 November 2021 which comprise the Statement of Comprehensive Income, Balance Sheet, Statement of Changes in Equity and notes to the financial statements, including a summary of significant accounting policies.

The financial reporting framework that has been applied in their preparation is applicable law and United Kingdom Accounting Standards, including FRS 102 "The Financial Reporting Standard applicable in the UK and Republic of Ireland" and FRS 103 "Insurance Contracts" (United Kingdom Generally Accepted Accounting Practice).

In our opinion, the financial statements:

- give a true and fair view of the state of the company's affairs as at 30 November 2021 and of its profit for the year then ended;
- have been properly prepared in accordance with United Kingdom Generally Accepted Accounting Practice; and
- have been prepared in accordance with the requirements of the Companies Act 2006.

## **Basis for opinion**

We conducted our audit in accordance with International Standards on Auditing (UK) (ISAs (UK)) and applicable law. Our responsibilities under those standards are further described in the "Auditor's responsibilities for the audit of the financial statements" section of our report. We are independent of the company in accordance with the ethical requirements that are relevant to our audit of the financial statements in the UK, including the FRC's Ethical Standard as applied to public interest entities, and we have fulfilled our other ethical responsibilities in accordance with these requirements. We believe that the audit evidence we have obtained is sufficient and appropriate to provide a basis for our opinion.

## Conclusions relating to going concern

In auditing the financial statements, we have concluded that the directors' use of the going concern basis of accounting in the preparation of the financial statements is appropriate.

Our audit procedures to evaluate the directors' assessment of the company's ability to continue to adopt the going concern basis of accounting included but were not limited to:

- Undertaking an initial assessment at the planning stage of the audit to identify events or conditions that may cast significant doubt on the company's ability to continue as a going concern;
- Obtaining an understanding of the process relating to the directors' going concern assessment;
- Making enquiries of the directors to understand the period of assessment considered by them, the assumptions they considered and the implication of those when assessing the company's future financial performance

Company Registration No: 10737370 Page 44 of 109

Annual Report and Financial Statements 30 November 2021

- Challenging the appropriateness of the directors' key assumptions in their future performance forecasts, as described in note 2, assessing the directors' consideration of severe but plausible scenarios and considering the existence of contradictory evidence in relation to key assumptions.;
- Conducting a retrospective review of the historical forecasts prepared by the directors;
- Considering the consistency of the directors' forecasts with other areas of the financial statements and our audit;
- Reviewed management's assessment of the impact of the Russia-Ukraine war on the company;
   and
- Evaluating the appropriateness of the directors' disclosures in the financial statements on going concern.

Based on the work we have performed, we have not identified any material uncertainties relating to events or conditions that, individually or collectively, may cast significant doubt on the company's ability to continue as a going concern for a period of at least twelve months from when the financial statements are authorised for issue.

Our responsibilities and the responsibilities of the directors with respect to going concern are described in the relevant sections of this report.

## Key audit matters

Key audit matters are those matters that, in our professional judgement, were of most significance in our audit of the financial statements of the current period and include the most significant assessed risks of material misstatement (whether or not due to fraud) we identified, including those which had the greatest effect on: the overall audit strategy; the allocation of resources in the audit; and directing the efforts of the engagement team. These matters were addressed in the context of our audit of the financial statements as a whole, and in forming our opinion thereon, and we do not provide a separate opinion on these matters.

We summarise below the key audit matters in forming our opinion above, together with an overview of the principal audit procedures performed to address each matter and our key observations arising from those procedures.

These matters, together with our findings, were communicated to those charged with governance through our Audit Completion Report.

## **Key Audit Matter**

Valuation of Gross Claims Outstanding, specifically, claims incurred but not reported (IBNR) reserves and related reinsurance recoveries on claims IBNR

Gross claims IBNR - £2.62 billion; 2020 - £2.34 billion;

Recoverable from reinsurers on claims IBNR - £0.84 billion; 2020 - £0.78 billion

Refer to Note 3.1 "Critical Accounting Estimates and Judgements – Liability for unpaid claims and loss adjustment expenses", Note 2.3.6

#### How our scope addressed this matter

Our audit procedures included, but were not limited to:

- Met with senior management involved in the reserving process to perform inquiries regarding the reserving methodology, management controls on the relevant models, changes in assumptions from the previous year-end, and questions arising from review of internal and external reserving reports;
- With the support from our IT specialists, tested the relevant IT general controls, IT application controls, and assessed and

Company Registration No: 10737370

Page **45** of **109** 

Annual Report and Financial Statements 30 November 2021

"Claims Provisions and Related Reinsurance Recoveries" and Note 22 "Technical Provisions"

As part of the company's overall gross claims outstanding, the account represents the largest liability for the company. As such, the true and fair presentation of the company's financial position and operating results depends, to a significant degree, on the reasonableness and consistency of IBNR.

The valuation of gross claims outstanding, specifically IBNR, is highly judgmental, and involves the use of a variety of actuarial estimation techniques and assumptions that have high estimation uncertainty. Small movements in those assumptions can have material effect on valuation of IBNR.

documented the flow of data used in the reserving process;

- Assessed the design and implementation, and where effective, tested the operating effectiveness, of controls around the reserving process;
- Obtained an understanding of the report of the Chief Actuary on the adequacy of reserves;

With the involvement of our actuarial specialists, we have:

- Performed independent projections on selected classes of business that have the highest estimation uncertainty based on Q2 2021 data and compared the results with the reserves recorded by the company both at a class and aggregate level;
- Challenged actuarial methodologies and assumptions used in the valuation of IBNR for classes with high estimation uncertainty but which are of less significance including performing diagnostic tests (e.g. paid and incurred loss ratio, paid to incurred ratio, average cost per claim analyses etc) based on Q2 2021 data;
- Analysed movements in ultimate losses and actual vs. expected analyses based on Q2 2021 data for the remaining classes of business;
- Performed independent projections, methodology and assumptions review, and movements analysis as outlined above but using Q3 2021 data for the Lexington business;
- Conducted a roll-forward to Q4 on the classes independently projected, and classes analysed through methodology and assumptions by analysing actual experiences. Where there was an increase in uncertainty during the roll-forward period we reperformed our analysis;
- Considered the historical net to gross of reinsurance claims ratios and the in-force reinsurance arrangements to provide a view on the net of reinsurance IBNR for classes independently projected and where we have reviewed their methodology and assumptions;
- Reviewed the reserving approach for specialist claims assessed separately such as PPOs, Mesothelioma, Abuse claims;
- Assessed management's methodology and outputs to determine the requirements of Unexpired Risk Reserves / Liability Adequacy Tests; and
- Assessed the impact of climate change risks, inflation and any further remaining

Annual Report and Financial Statements 30 November 2021

impact of Covid-19 on the company's reserving estimates.

In addition to the above, we also performed the following:

- Tested the completeness and accuracy of the relevant data used in the reserving models. This included testing a sample of premiums, claims paid and reported but not settled claims by agreeing them to supporting documentation. Additionally, we also tested a sample of prior year premiums and claims data to prior year audited information;
- Assessed the appropriateness of the accounting policy and disclosures relating to technical provisions – gross claims outstanding including gross claims incurred but not reported.

## Our observations

Based on these procedures, we found that the valuation of gross claims IBNR and related reinsurance recoveries on claims IBNR are reasonable.

Risk of inappropriate revenue recognition (including mandatory fraud risk)

Accrual for pipeline premiums – £177 million; 2020 - £185 million;

Refer to Note 3.2 "Critical Accounting Estimates and Judgements – Pipeline premiums and associated loss reserve" and Note 2.3.2 "Revenue Recognition – Gross Premiums Written"

The risk of fraud in revenue recognition is presumed to be a significant risk on all audits due to the potential to inappropriately shift the timing and basis of revenue recognition as well as the potential to record fictitious revenues or fail to record actual revenues.

For AIG UKL, the risk of fraud in the recognition of premiums particularly relates to the estimation of Pipeline Premiums / Late Travelling Premiums ("LTP").

The company recognises a material amount of Pipeline Premiums in its financial statements. Actuarial techniques are adopted with significant judgements and assumptions made to estimate the valuation of Pipeline Premiums, for which

Our audit procedures included, but were not limited to:

- We obtained an understanding of the process of calculating Pipeline Premiums and tested the design and implementation of relevant key controls.
- We performed look back procedures to test and assess the accuracy of management's previous estimates.
- With the assistance of actuarial specialists, we evaluated the methodology and assumptions adopted in the calculation of Accrued Pipeline Premiums including evaluating the appropriateness of development factors used and tested the calculation of Accrued Pipeline Premiums as at year-end
- We also tested the completeness and accuracy of the data inputs used in the calculation.

## Our observations

Based on these procedures, we found that the accrual for pipeline premiums is reasonable

Annual Report and Financial Statements 30 November 2021

small changes in assumptions can result in material impacts to the company's results.

## Our application of materiality and an overview of the scope of our audit

The scope of our audit was influenced by our application of materiality. We set certain quantitative thresholds for materiality. These, together with qualitative considerations, helped us to determine the scope of our audit and the nature, timing and extent of our audit procedures on the individual financial statement line items and disclosures and in evaluating the effect of misstatements, both individually and on the financial statements as a whole. Based on our professional judgement, we determined materiality for the financial statements as a whole as follows:

Overall materiality	£24.4 million (2020: £22.2 million)
How we determined it	1% of Gross written premiums (2020: 1% of gross premiums earned)
Rationale for benchmark applied	In determining our materiality, we considered financial metrics which we believed to be relevant, and concluded that gross written premium was the most relevant benchmark. Gross written premiums is a key measure used by the shareholders in assessing the performance of the company and provides a consistent and stable basis on which to determine materiality.
Performance materiality	Performance materiality is set to reduce to an appropriately low level the probability that the aggregate of uncorrected and undetected misstatements in the financial statements exceeds materiality for the financial statements as a whole.
	We set performance materiality at £14.6 million, which represents 60% of overall materiality.
± 19	The primary factors we considered in determining the level of performance materiality include the fact that this is an initial audit engagement; our understanding of the company's control environment; the level and nature of errors detected in previous audits by the predecessor auditor and our expectation of the number of errors in the current year audit.
Reporting threshold	We agreed with the Audit Committee that we would report to them misstatements identified during our audit above £1.1 million as well as misstatements below that amount that, in our view, warranted reporting for qualitative reasons.

As part of designing our audit, we assessed the risk of material misstatement in the financial statements, whether due to fraud or error, and then designed and performed audit procedures responsive to those risks. In particular, we looked at where the directors made subjective judgements, such as assumptions on significant accounting estimates.

We tailored the scope of our audit to ensure that we performed sufficient work to be able to give an opinion on the financial statements as a whole. We used the outputs of our risk assessment, our understanding of the company, its environment, controls, and critical business processes, to consider Company Registration No: 10737370

Page 48 of 109

Annual Report and Financial Statements 30 November 2021

qualitative factors to ensure that we obtained sufficient coverage across all financial statement line items.

Based on the outputs of our risk assessment, we identified that the company is comprised mainly of the company's UK operations and its Lexington division. Given its significance due to its overall size, we performed a full-scope audit of the company's UK operations. For the company's Lexington division, we identified certain account balances which were considered to be significant in size or audit risk at the financial statement line item level in relation to the company and therefore scoped the audit of the Lexington division by performing audit procedures over those specific line items.

The Company has also established certain operational shared service centers overseas. This includes shared services in the US, such as investment management, and performance of certain financial control activities to support the production of the company's financial information including IT functionality and controls. Specified audit procedures were performed by a US-based shared-service organisation auditor over these shared service centers in accordance with our instructions.

We determined the level of involvement we needed as the company's auditor in the audit work of the shared-service organisation auditors to be able to conclude whether sufficient and appropriate audit evidence was obtained to provide a basis for our opinion on the financial statements as a whole. We maintained regular and timely communication with the shared-service organization auditors, including discussions, phone calls and written instructions, and reviewed their work, where appropriate.

## Other information

The other information comprises the information included in the annual report other than the financial statements and our auditor's report thereon. The directors are responsible for the other information. Our opinion on the financial statements does not cover the other information and, except to the extent otherwise explicitly stated in our report, we do not express any form of assurance conclusion thereon.

Our responsibility is to read the other information and, in doing so, consider whether the other information is materially inconsistent with the financial statements or our knowledge obtained in the course of audit or otherwise appears to be materially misstated. If we identify such material inconsistencies or apparent material misstatements, we are required to determine whether this gives rise to a material misstatement in the financial statements themselves. If, based on the work we have performed, we conclude that there is a material misstatement of this other information, we are required to report that fact.

We have nothing to report in this regard.

## Opinions on other matters prescribed by the Companies Act 2006

In our opinion, based on the work undertaken in the course of the audit:

- the information given in the strategic report and the directors' report for the financial year for which the financial statements are prepared is consistent with the financial statements; and
- the strategic report and the directors' report have been prepared in accordance with applicable legal requirements.

Company Registration No: 10737370 Page 49 of 109

Annual Report and Financial Statements 30 November 2021

## Matters on which we are required to report by exception

In light of the knowledge and understanding of the company and its environment obtained in the course of the audit, we have not identified material misstatements in the strategic report or the directors' report.

We have nothing to report in respect of the following matters in relation to which the Companies Act 2006 requires us to report to you if, in our opinion:

- adequate accounting records have not been kept by the company, or returns adequate for our audit have not been received from branches not visited by us; or
- the company financial statements are not in agreement with the accounting records and returns;
   or
- certain disclosures of directors' remuneration specified by law are not made; or
- we have not received all the information and explanations we require for our audit.

## **Responsibilities of Directors**

As explained more fully in the directors' responsibilities statement set out on page 26, the directors are responsible for the preparation of the financial statements and for being satisfied that they give a true and fair view, and for such internal control as the directors determine is necessary to enable the preparation of financial statements that are free from material misstatement, whether due to fraud or error.

In preparing the financial statements, the directors are responsible for assessing the company's ability to continue as a going concern, disclosing, as applicable, matters related to going concern and using the going concern basis of accounting unless the directors either intend to liquidate the company or to cease operations, or have no realistic alternative but to do so.

## Auditor's responsibilities for the audit of the financial statements

Our objectives are to obtain reasonable assurance about whether the financial statements as a whole are free from material misstatement, whether due to fraud or error, and to issue an auditor's report that includes our opinion. Reasonable assurance is a high level of assurance but is not a guarantee that an audit conducted in accordance with ISAs (UK) will always detect a material misstatement when it exists. Misstatements can arise from fraud or error and are considered material if, individually or in the aggregate, they could reasonably be expected to influence the economic decisions of users taken on the basis of these financial statements.

The extent to which our procedures are capable of detecting irregularities, including fraud is detailed below.

Irregularities, including fraud, are instances of non-compliance with laws and regulations. We design procedures in line with our responsibilities, outlined above, to detect material misstatements in respect of irregularities, including fraud.

Based on our understanding of the company and its industry, we considered that non-compliance with the following laws and regulations might have a material effect on the financial statements: non-

Company Registration No: 10737370 Page **50** of **109** 

Annual Report and Financial Statements 30 November 2021

compliance with the Prudential Regulation Authority's ("PRA") and Financial Conduct Authority's ("FCA") regulations.

To help us identify instances of non-compliance with these laws and regulations, and in identifying and assessing the risks of material misstatement in respect to non-compliance, our procedures included, but were not limited to:

- At the planning stage of our audit, gaining an understanding of the legal and regulatory framework applicable to the company and the industry in which it operates, and considering the risk of acts by the company which were contrary to the applicable laws and regulations, including fraud;
- Inquiring of the directors, management and, where appropriate, those charged with governance, as to whether the company is in compliance with laws and regulations, and discussing their policies and procedures regarding compliance with laws and regulations;
- Inspecting correspondence with relevant licensing or regulatory authorities including the PRA, FCA and the HMRC;
- · Reviewing minutes of directors' meetings in the year; and
- Discussing amongst the engagement team the laws and regulations listed above, and remaining alert to any indications of non-compliance.

We also considered those laws and regulations that have a direct effect on the preparation of the financial statements, such as the Companies Act 2006, UK tax legislation, and pension legislation.

In addition, we evaluated the directors' and management's incentives and opportunities for fraudulent manipulation of the financial statements, including the risk of management override of controls, and determined that the principal risks related to posting manual journal entries to manipulate financial performance, management bias through judgements and assumptions in significant accounting estimates, in particular in relation to valuation of claims IBNR, revenue recognition (which we pinpointed to the valuation of Accrued Pipeline Premiums).

Our procedures in relation to fraud included but were not limited to:

- Making enquiries of the directors and management on whether they had knowledge of any actual, suspected or alleged fraud;
- · Gaining an understanding of the internal controls established to mitigate risks related to fraud;
- Discussing amongst the engagement team the risks of fraud;
- Addressing the risks of fraud through management override of controls by performing journal entry testing;
- Incorporating an element of unpredictability in our testing, in particular, on our testing of premiums
  we reviewed the listing of premiums written during the year for unusual items such as blank policy
  details and selected those for testing;
- Critically assessing accounting estimates impacting amounts included in the financial statements for evidence of management bias; and
- Considering significant transactions outside of the normal course of business. Our approach
  included reviewing Board minutes, review of correspondences of regulators (where applicable),
  and substantively testing the transaction and related disclosure where considered material.

The primary responsibility for the prevention and detection of irregularities, including fraud, rests with both those charged with governance and management. As with any audit, there remained a risk of non-detection of irregularities, as these may involve collusion, forgery, intentional omissions, misrepresentations or the override of internal controls.

Company Registration No: 10737370 Page **51** of **109** 

Annual Report and Financial Statements 30 November 2021

The risks of material misstatement that had the greatest effect on our audit are discussed in the "Key audit matters" section of this report.

A further description of our responsibilities is available on the Financial Reporting Council's website at <a href="https://www.frc.org.uk/auditorsresponsibilities">www.frc.org.uk/auditorsresponsibilities</a>. This description forms part of our auditor's report.

## Other matters which we are required to address

Following the recommendation of the audit committee, we were appointed by the Board of Directors on 11 May 2021 to audit the financial statements for the year ending 30 November 2021 and subsequent financial periods. The period of total uninterrupted engagement is 1 year, covering the year ended 30 November 2021.

The non-audit services prohibited by the FRC's Ethical Standard were not provided to the company and we remain independent of the company in conducting our audit.

Our audit opinion is consistent with our additional report to the audit committee.

## Use of the audit report

This report is made solely to the company's members as a body in accordance with Chapter 3 of Part 16 of the Companies Act 2006. Our audit work has been undertaken so that we might state to the company's members those matters we are required to state to them in an auditor's report and for no other purpose. To the fullest extent permitted by law, we do not accept or assume responsibility to anyone other than the company and the company's members as a body for our audit work, for this report, or for the opinions we have formed.

Lionel Cazali (Senior Statutory Auditor) for and on behalf of Mazars LLP

Chartered Accountants and Statutory Auditor

30 Old Bailey

London

EC4M 7AU

Date: 03 May 2022

Company Registration No: 10737370 Page **52** of **109** 

American International Group UK Limited
Annual Report and Financial Statements 30 November 2021

# **Statement of Comprehensive Income** For the year ended 30 November 2021

**Technical Account** 

	Notes	Year ended 30 November 2021	Year ended 30 November 2020
		£'m	£'m
Technical Account - General Business			
Gross premiums written	8	2,445.4	2,249.7
Outward reinsurance premiums		(1,210.3)	(1,062.5)
Net premiums written	5	1,235.1	1,187.2
Change in the gross provision for unearned premiums		(119.5)	(29.1)
Change in the provision for unearned premiums - reinsurers' share		65.1	11.3
Earned premiums - net of reinsurance		1,180.7	1,169.4
Allocated investment return transferred from the non-technical account	10.2	178.1	113.3
Claims paid - gross	8	(1,156.1)	(1,446.4)
Claims paid - reinsurers' share	22.2	473.0	546.1
Change in the provision for claims - gross	= 8	(266.1)	140.5
Change in the provision for claims - reinsurers' share		113.0	(254.4)
Claims Incurred - net of reinsurance		(836.2)	(1,014.2)
Acquisition Costs	9.1	(394.9)	(345.4)
Change in deferred acquisition costs	9.2	(15.1)	11.1
Administrative expenses	9.3	1 (113.2)	(105.6)
Reinsurance commissions		213.9	146.8
Net operating expenses	9	(309.3)	(293.1)
Balance on technical account for general business		213.3	(24.6)

Annual Report and Financial Statements 30 November 2021

## **Statement of Comprehensive Income (continued)**

## For the year ended 30 November 2021

**Non-Technical Account** 

	Notes	Year ended 30 November 2021	Year ended 30 November 2020
	a 14	£'m	£'m
Non-Technical Account	_		
Balance on the technical account for general business		213.3	(24.6)
Income from other investments	10.1	106.0	113.6
Gains on the realisation of investments		94.9	17.5
Investment Income		200.9	131.1
Investment expenses and charges		(22.7)	(17.8)
Allocated investment return transferred to the general business technical account	10.2	(178.1)	(113.3)
Other income	11	14.8	18.5
Profit/(Loss) on ordinary activities before tax		228.2	(6.1)
Tax charge on profit/(loss) on ordinary activities	12	(61.2)	(1.7)
Profit/(Loss) on ordinary activities after tax		167.0	(7.8)
Profit/(Loss) for the financial year		167.0	(7.8)
Statement of Other Comprehensive (Loss)/Income			
Unrealised (losses)/gains on investments		(136.9)	76.4
Currency translation differences		6.7	(36.5)
Actuarial gains on defined benefit pension schemes		2.6	3.5
Other Comprehensive Losses		(5.5)	(17.8)
Taxation in respect of items of other comprehensive income	12.3	32.9	(3.3)
Other comprehensive income for the year		(100.2)	22.3
Total comprehensive income for the year		66.8	14.5

Total comprehensive income for the year is entirely attributable to the sole shareholder of the Company and is derived from continuing operations. All amounts included within other comprehensive income, with the exception of actuarial gains and losses on defined benefit schemes and associated tax, are potentially items that may be reclassified subsequently to the Statement of Comprehensive Income.

The notes on pages 58 to 109 form an integral part of these Financial Statements.

American International Group UK Limited
Annual Report and Financial Statements 30 November 2021

## **Balance Sheet**

## As at 30 November 2021

	Notes	30 November 2021 £'m	30 November 2020 £'m
Assets			¥
Intangible Assets	14	12.4	9.8
Investments			
Property and Equipment	15	101.9	107.9
Investments in group undertakings and participating interests	16	19.0	19.0
Other Financial Investments			
Debt securities and fixed income securities	17	4,391.6	4,273.0
Loans	17	286.5	268.0
Reinsurers' Share of Technical Provisions			
Claims outstanding including IBNR and LAE	18	1,680.6	1,563.8
Provision for unearned premiums	18	474.5	408.7
Debtors			
Debtors arising out of direct insurance operations	19	889.3	745.5
Debtors arising out of reinsurance operations	19	215.9	138.7
Other debtors	19	74.3	51.1
Taxation			
Current tax asset	23	-	4.5
Deferred tax asset	23	3	41.0
Other Assets			
Cash at bank and in hand	20	193.3	198.0
Other	20	361.6	85.1
Prepayments and Accrued Income			
Accrued interest and rent		39.7	37.3
Deferred acquisition costs		154.9	145.9
Total Assets		8,895.5	8,097.3

Annual Report and Financial Statements 30 November 2021

## **Balance Sheet (continued)**

## As at 30 November 2021

		30 November	30 November
en,	Notes	2021	2020
		£'m	£'m
Capital and Reserves			_
Called up share capital	21	15.3	15.3
Share premium account	21	1,063.7	1,063.7
Other reserves	21	(16.7)	86.1
Profit and loss account	21	835.1	662.9
Total Equity		1,897.4	1,828.0
Liabilities			
Technical Provisions			
Claims outstanding including IBNR and LAE	22	4,694.7	4,427.5
Provision for unearned premiums	22	1,200.3	1,082.2
Provisions for Other Risks		.,	.,
Other provisions		10.7	15.7
Taxation			
Current tax liability	23	6.3	. =
Deferred tax liability	23	8.9	44.9
Deposits received from reinsurers		81.0	56.8
Creditors			
Creditors arising out of direct insurance operations	24	117.1	79.2
Creditors arising out of reinsurance operations	24	410.9	330.0
Other creditors including taxation and social	24	468.2	222.0
security	24	400.2	233.0
Total Liabilities		6,998.1	6,269.3
Total Equity and Liabilities		8,895.5	8,097.3

The notes on pages 58 to 109 form an integral part of these Financial Statements.

The Financial Statements on pages 53 to 109 were approved by the Board of Directors on 3 March 2022 and were signed on its behalf by:

Chief Executive Officer

3 May 2022

Annual Report and Financial Statements 30 November 2021

## **Statement of Changes in Equity**

## For the year ended 30 November 2021

	Called Up Share Capital	Share Premium Account	Other Reserves	Profit and Loss Account	Total Shareholders' Funds
	£'m	£'m	£'m	£'m	£'m
At 1 December 2019	15.3	1,063.7	, 67.3	663.1	1,809.4
Loss for the year	-	-	-	(7.8)	(7.8)
Total comprehensive income	3 ×=	-	18.8	3.5	22.3
Equity settled share based					
payment schemes	-	-	-	4.1	4.1
At 30 November 2020	15.3	1,063.7	86.1	662.9	1,828.0
Profit for the year	-	-	-	167.0	167.0
Total comprehensive loss		-	(102.8)	2.6	(100.2)
Equity settled share based					
payment schemes			8	2.6	2.6
At 30 November 2021	15.3	1,063.7	(16.7)	835.1	1,897.4

The notes on pages 58 to 109 form an integral part of these Financial Statements.

Annual Report and Financial Statements 30 November 2021

Notes to the Financial Statements for the year ended 30 November 2021

## 1 GENERAL INFORMATION

American International Group UK Limited (the "Company") is a private company incorporated in the United Kingdom and registered in England and Wales and is limited by shares. The Company's immediate and ultimate parents are AIG Holdings Europe Limited and American International Group, Inc ("AIG") respectively. The Company is a multiple line general insurance company writing substantially all lines of property and casualty insurance. Major lines of insurance written include commercial, personal insurance, accident and health and specialty coverage.

The registered office and principal place of business is: The AIG Building, 58 Fenchurch Street, London EC3M 4AB. These Financial Statements have been authorised for issue by the Board of Directors on 3 March 2022.

## 2 SIGNIFICANT ACCOUNTING POLICIES

The principal accounting policies adopted in the preparation of these Financial Statements are set out below. These policies have been consistently applied to all the years presented unless otherwise stated. The financial statements incorporate the assets, liabilities and results of the Company and are drawn up to 30 November each year.

## 2.1 Basis of Preparation

The Financial Statements have been prepared in compliance with the Companies Act 2006 and the requirements set out in Schedule 3 of the Large and Medium-sized Companies and Groups (Accounts and Reports) Regulations 2008 (SI 2008/410) as they relate to insurance companies. The Company's financial statements have been prepared in compliance with Financial Reporting Standard ("FRS") 102, The Financial Reporting Standard Applicable in the UK and Republic of Ireland (FRS 102) and FRS 103, Insurance Contracts (FRS 103).

The Financial Statements have been prepared under the historical cost basis except that certain assets and liabilities are measured at revalued amounts or fair values, as described in the accounting policies below.

The Company is incorporated and domiciled in the United Kingdom and registered in England and Wales. The primary economic environment within which the Company operates is the United Kingdom; and, therefore, its functional and presentational currency is Pounds Sterling. Items included in the Company's Financial Statements are measured and presented in millions of Pounds Sterling.

The Financial Statements are separate Financial Statements and contain financial information related to the Company as an individual Company and do not contain consolidated financial information related to the Company being the parent of a group.

The Company has taken advantage of section 401 of the Companies Act 2006 (the Act), which exempts an intermediate parent company that is a subsidiary of a parent established outside the UK from the requirement to prepare consolidated financial statements if it and all of its subsidiary undertakings are included in the consolidated financial statements of a larger group drawn up in a manner equivalent to consolidated financial statements produced in accordance with Part 5 of the Act and in accordance with accounting standards which are equivalent to UK-adopted international accounting standards, as determined pursuant to Commission Regulation (EC) No 1569/2007 of 21 December 2007 establishing a mechanism for the determination of equivalence of accounting standards applied by third country issuers of securities pursuant to Directives 2003/71/EC and 2004/109/EC of the European Parliament and of the Council.

The Company and all of its subsidiary undertakings are included in the consolidated financial statements of American International Group Inc., a company incorporated in the State of Delaware, United States of America. It has been determined that, for the years presented, these consolidated Financial Statements, prepared in accordance with US GAAP, are drawn up in a manner equivalent to

Company Registration No: 10737370 Page 58 of 109

Annual Report and Financial Statements 30 November 2021

Notes to the Financial Statements for the year ended 30 November 2021

the requirements of section 401 of the Act. The Company has therefore not prepared consolidated Financial Statements.

The Financial Statements have been prepared considering the Application Guidance in FRS 100, Application of Financial Reporting Requirements. The Company is considered to be a qualifying entity and has applied the exemptions available under FRS 102.

The Directors have considered all available information, including an assessment of available financial resources supported by prudent investment principles, a high quality of invested assets, sound underwriting procedures, a strong control and risk mitigation environment (including, but not limited to, the use of reinsurance) and the support of a financially strong parent company and believe that the Company is well placed to manage it business and operational risks successfully.

As set out in the Strategic Report, the Company has remained resilient to the continued risks and disruption associated with the Covid-19 pandemic and there is confidence that the Company has the strength, liquidity and strategy to improve on the performance in the coming years and, with the benefits, experience and scale of the AIG group, the Company has considerable financial resources together with long-term contracts with customers and suppliers across the UK.

The Directors have considered all available information, which includes a review of the Company's current and future performance, solvency position, liquidity, funding capital maintenance and risks and uncertainties. The forecasts prepared and reviewed consider the Company's 3-year strategy through to 2024.

The Company has considered both quantitative and qualitative data for their going concern assessment.

There have been no material uncertainties identified in relation to any events, conditions nor the significant judgements exercised during the going concern assessment. As a consequence, the Directors are confident that the Company is well placed to manage its business risks and has adequate resources to continue in operational existence for a period of at least twelve months from the date these financial statements are signed. Accordingly, the Company continues to prepare its financial statements on a going concern basis.

## 2.2 Foreign Currencies

The Lexington division is a self-contained and integrated operation and has distinct and separate activities, so is treated as a foreign operation:

- The division is separately managed and operated and the integrated operations and activities are distinguishable and tracked separately for management reporting purposes.
- Lexington holds its own relevant assets and liabilities, including a separate investment portfolio, and is self-sufficient for funding purposes.
- The division's financial position/performance is distinguishable from other divisions, being recorded in a separate general ledger.

The functional currency of the Lexington division is US Dollar, taking into account the following considerations:

- Risk location for business is predominantly in the United States of America.
- Business is mainly transacted in US Dollar, with the majority of cash flows in US Dollar.
- Investments held for Lexington are predominantly in US Dollar.
- 2.2.1 Functional Currencies The functional currency of the Company and its UK division is UK pound sterling. The functional currency of the Ireland Branch is Euros and the Company's Lexington business division has a functional currency of US dollar. Translation of foreign operations to presentational currency is outlined below in Note 2.2.3. Transactions and balances in currencies other than the functional currency are treated as foreign currency items.

Annual Report and Financial Statements 30 November 2021

Notes to the Financial Statements for the year ended 30 November 2021

2.2.2 Foreign Currency Transactions and Balances - Foreign currency transactions during the year are translated into the functional currency using the rates of exchange prevailing at the date of the transaction. Monetary assets and liabilities denominated in foreign currencies are translated into the functional currency at the rates of exchange ruling at the reporting date. Non-monetary assets and liabilities are translated into functional currency at the rates of exchange prevailing at the date of the transaction or most recent date of valuation where they are held at fair value.

Foreign exchange gains and losses resulting from the settlement of foreign currency transactions and the translation of foreign currency denominated monetary assets and liabilities at year end exchange rates are recognised in the Statement of Comprehensive Income except as noted below.

For foreign currency denominated monetary assets designated as available-for-sale, such as debt securities, translation differences calculated with reference to the asset's amortised cost are recognised in the Statement of Comprehensive Income, whereas foreign exchange differences arising on the cumulative fair value gains and losses are recognised in other comprehensive income and included within the fair value reserve within equity. Translation differences on non-monetary available-for-sale financial assets, such as equity securities, are recognised within other comprehensive income as part of the fair value gains and losses in the year.

- **2.2.3 Translation to Presentational Currency** The operating results and financial position of the non-sterling functional currency division are translated into sterling as follows:
  - Assets and liabilities for each Balance Sheet category presented are translated at the exchange rate at the date of each Balance Sheet;
  - Income and expenses for each Statement Of Other Comprehensive Income presented are translated at the average exchange rates for each year; and
  - All resulting exchange differences are recognised in other comprehensive income and accumulated as a separate component of equity.

For large, one-off transactions, such as branch acquisitions, the transactions are recorded at the exchange rates prevailing at the date of the transaction.

## 2.3 Insurance Contracts

The Company follows the FRS 103 'Insurance Contracts' standard where this is relevant to insurance contracts (both direct and assumed business) that the entity issues and reinsurance contracts that the entity holds, and to other financial instruments that the entity issues with a discretionary participation feature. The value of the financial instruments issued by the Company with discretionary participation was nil in the current and prior year.

Under this standard, all balances are specifically stated as being monetary items for the purposes of accounting for non-functional currency denominated transactions.

2.3.1 Product Classification - A contract is recognised as an insurance contract if it involves the assumption by the Company of significant insurance risk. Insurance risk is transferred to the Company where it agrees to compensate a policyholder if a specified uncertain event, other than those caused by changes in a financial variable, such as interest and foreign exchange rates, adversely affects the policyholder. Once a contract has been classified as an insurance contract, it remains an insurance contract until derecognised, even if the insurance risk becomes insignificant during this period.

Any contract that does not involve the transfer of significant insurance risk is accounted for as an investment contract. Transactions under investment contracts are not recognised through the Statement of Comprehensive Income, with the exception of any fee income and related claims handling costs associated with these contracts, but are included within Debtors arising out of direct insurance operations or Creditors arising out of direct insurance operations as appropriate.

Annual Report and Financial Statements 30 November 2021

Notes to the Financial Statements for the year ended 30 November 2021

- 2.3.2 Gross Premiums Written Gross premiums written, both direct and assumed, relate to business incepted during the year, together with any difference between premiums booked for prior years and those previously accrued. Premiums are stated net of insurance premium taxes and duties levied. As premium refunds become payable, they are accounted for as adjustments to gross premiums written in the year in which the refund is payable. Pipeline premiums which are an estimate of premiums written during the year that have not yet been notified by the financial year end and premiums collected by intermediaries but not remitted to the Company are determined based on estimates from underwriting or prior experience and are included in premiums written during the year. Further detail on the treatment of pipeline premiums can be found in Note 3.2.
- 2.3.3 Unearned Premiums Unearned premiums represent the proportion of premiums written that relate to periods of insurance coverage to be provided in periods subsequent to the reporting date. Unearned premiums are earned as revenue over the period of the contract and are principally calculated on a daily pro rata basis, unless there is a marked unevenness in the incidence of risk over the coverage period. In these cases, premiums are recognised based on the assessed incidence of risk.
- 2.3.4 Insurance Claims Insurance claims incurred in the year comprise claims paid in the year, changes in the provisions for outstanding claims, whether reported or not, any related loss adjustment expenses less, where applicable, an allowance for salvage and other recoveries, together with any adjustments to claims outstanding from previous years. This includes both direct and assumed claims.
- **2.3.5 Acquisition Costs** Acquisition costs, which represent commissions and other related costs, are deferred and amortised over the period in which the related premiums are earned.
- 2.3.6 Claims Provisions and Related Reinsurance Recoveries Provision is made at the year-end for the estimated cost of claims incurred but not settled at the reporting date, including the cost of claims incurred but not yet reported to the Company. Although the Company takes all reasonable steps to ensure that it has appropriate information regarding its claim exposures, given the uncertainty in establishing claims provisions it is likely that the final outcome will be different from the original liability established.

Claims provision is made for the full cost of settling outstanding claims at the balance sheet date, including claims incurred but not yet reported at that date, net of salvage and subrogation recoveries. Outstanding claims provisions are not discounted for the time value of money except for claims to be settled by Periodical Payment Orders (PPOs) established under the UK Courts Act 2003 and Future Policy Benefits relating to long-duration contracts.

The Incurred But Not Reported (IBNR) reserve is generally subject to a greater degree of uncertainty than the estimation of the cost of settling claims already notified to the Company, where more information about the claim event is generally available. It includes an allowance for any consistent under or over-estimation in the case reserves. The IBNR review is conducted on a class of business basis. The in-house actuarial team conducts the assessment which is subject to an internal and external peer review process. Standard actuarial methodologies are used to evaluate and determine the IBNR reserves for all areas of the business including loss development methods and the analysis of individual cases in more volatile lines as appropriate. The Company's actuaries determine and select the most appropriate actuarial method to adopt for each business class. They also determine the appropriate segmentation of data from which the adequacy of the reserve can be established. A point estimate is determined from these detailed reviews and the sum of these point estimates for each class of business provides the overall actuarial point estimate for the IBNR reserve for the Company.

The ultimate process by which the actual carried reserves are determined takes into account both the actuarial point estimate and numerous other internal and external factors such as claims initiatives and economic conditions in the respective country. The majority of the IBNR reserve relates to the longer-tail classes of business and the actuaries conduct sensitivity analysis so that

Annual Report and Financial Statements 30 November 2021

Notes to the Financial Statements for the year ended 30 November 2021

senior management understand the key areas of uncertainties which could potentially lead to the final actual outcome being materially different. The Company's actuaries determine their best estimate of the undiscounted IBNR reserve and report to the Reserves Committee. The general insurance loss reserves can generally be categorised into two distinct groups. One group is short-tail classes of business consisting mainly of property, personal insurance lines, marine and energy. The other group is long-tail commercial lines of business which includes excess and primary liability, Directors and Officers (D&O), professional liability, employers' liability, general liability and related classes.

Short-tail classes do not have a significant delay from the date of accident to date of report to the Company and then settled by the Company. The estimates for these classes are more reliant on the case estimate on individual claims and utilises loss development methodologies in the projection of the future development of these case estimates.

Long-tail classes generally relate to claims where liability has to be established or where there is an element of bodily injury. For these classes it may take some time from the date of accident for the claim to emerge and for claims to be settled from notification date due to the time taken to establish liability. Estimation of ultimate net indemnity losses and loss expenses for long-tail lines of business is a complex process and depends on a number of factors, including the class and volume of business involved, as well as premium rate changes, changes in exposure and claim inflation. The actuarial methods used by the Company for most long-tail commercial lines include loss development methods and expected loss ratio methods, including the Bornhuetter-Ferguson method. Exceptional large claims or events, to the extent that these distort the historical development, are removed from the analysis and considered separately.

- 2.3.7 Liability Adequacy At each reporting date, the Company reviews its unexpired risks and performs a liability adequacy test. Provision is made for any unexpired risks arising where the expected value of claims and expenses attributable to the unexpired periods of policies in force at the reporting date exceeds the provision for unearned premiums in relation to such policies after the deduction of any deferred acquisition costs. The expected value is determined by reference to recent experience and allowing for changes to the premium rates. The provision for unexpired risks is calculated separately by reference to classes of business that are managed together and after taking account of relevant investment returns.
- 2.3.8 Reinsurance The Company cedes reinsurance in the normal course of business with retention limits set for each line of business. Limits are set by using the principles laid out by the Board with respect to the risk appetite. The level the limits are set at will depend on the capital requirement impact of the retention, the target capital position and the surplus above capital requirements, the planned level of underwriting profit and the cost and availability of reinsurance. Other considerations will include stress and scenario testing and recent claims experience with the aim being to reduce the volatility of results.

The contracts entered into by the Company with reinsurers, under which the Company is compensated for losses on one or more contracts issued by the Company and that meet the classification requirements for insurance contracts, are classified as reinsurance contracts. Onwards reinsurance premiums are recognised in the same accounting year as the related premium income.

Unearned reinsurance premiums represent the proportion of ceded premiums written that relate to periods of reinsurance coverage to be provided in periods subsequent to the reporting date. Unearned premiums are earned over the period of the contract and are principally calculated on a daily pro rata basis, unless there is a marked unevenness in the incidence of risk over the coverage period. In these cases, premiums are recognised based on the assessed incidence of risk.

Reinsurance claims recoveries are recognised in the same accounting year as the related insurance claims are accounted for.

Annual Report and Financial Statements 30 November 2021

Notes to the Financial Statements for the year ended 30 November 2021

The amounts recoverable from reinsurers are estimated based upon the gross provisions, having due regard to their collectability. The reinsurance recoveries in respect of estimated claims incurred but not reported are assumed to be consistent with the historical pattern of such recoveries, adjusted to reflect changes in the nature and extent of the reinsurance programme over time. The recoverability of reinsurance recoveries is assessed having regard to market data on the financial strength of each of the reinsurers. The reinsurers' share of claims incurred in the Statement of Comprehensive Income reflects the amounts received or receivable from reinsurers in respect of those claims incurred during the year.

The reinsurance liabilities are primarily premiums payable for reinsurance contracts and are recognised in the Statement of Comprehensive Income as outward reinsurance premiums. Reinsurance contracts that principally transfer financial risk to another party are accounted for directly through the Balance Sheet and are not included in reinsurance assets or liabilities. A deposit asset or liability is recognised, based on the consideration paid or received less any explicitly identified premiums or fees to be retained by the reinsured.

## 2.4 Property and Equipment

Owner occupied properties are held at revalued amounts, being the fair value at the date of revaluation less any subsequent accumulated depreciation and subsequent accumulated impairment losses. Other items of property and equipment are stated at historical cost less accumulated depreciation and any accumulated impairment losses. Owner occupied properties are revalued on a regular basis at open market valuation by an independent, professionally qualified expert. These valuations are in accordance with the requirements of the International Valuation Standards Council and the revaluation model within FRS 102.

Any revaluation increase arising on revaluation is recognised in other comprehensive income and accumulated in equity, except to the extent that it reverses a revaluation decrease for the same asset previously recognised in the Statement of Comprehensive Income, in which case the increase is credited to profit or loss to the extent of the decrease previously expensed. A decrease in the carrying amount arising on a revaluation is recognised in profit or loss to the extent that it exceeds the balance, if any, held in the properties revaluation reserve relating to a previous revaluation of that asset.

Property and equipment are depreciated to their residual values over their useful lives. Depreciation is calculated on a straight-line basis to reduce the carrying value to the residual amount over the following years:

Land: Not depreciated

Property 40 years
Leasehold Improvements 5 years
Fixtures and Fittings 4 years

The residual values, length of the economic lives and depreciation method applied are reviewed on a regular basis, and at least at every reporting date, and adjusted as appropriate. Where the carrying amount of an asset is greater than its estimated recoverable amount, it is written down immediately to its recoverable amount. Gains and losses on disposal of property and equipment are determined by reference to their carrying amount.

## 2.5 Intangible Assets

Intangible assets include capitalised software costs. Capitalised software costs represent costs directly related to obtaining, developing or upgrading internal use software. Such costs are capitalised and amortised on a straight-line basis over the software's useful life which is a period not exceeding five years.

Goodwill is defined as the excess of the consideration transferred for the acquisition of a new business entity over the net asset value of the identifiable assets. In such cases, goodwill is capitalised and amortised over the useful economic life, not exceeding 5 years.

Company Registration No: 10737370 Page 63 of 109

Annual Report and Financial Statements 30 November 2021

Notes to the Financial Statements for the year ended 30 November 2021

Acquired brands comprise of termination agreements relating to commission rights attached to the Direct Marketing portfolio which was historically distributed through third parties, primarily financial institutions. Each of these termination agreements involved an upfront fee of commission and such costs are capitalised and amortised on a straight-line basis over the acquired brands useful life.

Intangible assets are reviewed annually for impairment to assess whether an impairment indicator or changes in circumstances indicate that the carrying amount may not be recoverable.

## 2.6 Investments in Group Undertakings

Investments in group undertakings are stated at cost less impairment. Investments are reviewed for impairment whenever an impairment indicator or changes in circumstances indicate that the carrying amount may not be recoverable. Where the carrying amount is more than the recoverable amount, an impairment charge is recognised in the Statement of Comprehensive Income.

## 2.7 Financial Assets and Liabilities

The company has chosen to apply the recognition and measurement provisions of FRS 102, the Financial Reporting Standard applicable in the UK and Republic of Ireland.

- 2.7.1 Recognition and derecognition A financial asset is initially recognised on the date the Company becomes committed to purchase the asset at its fair value plus directly related acquisition costs, except for those assets classified as fair value through profit or loss where acquisition costs are recognised immediately in the Statement of Comprehensive Income. A financial asset is derecognised when the rights to receive cash flows have been transferred and the risks and rewards of ownership have been substantially transferred by the Company. On initial recognition, the Company classifies its financial assets into one of the following categories: financial assets at fair value through income; loans and receivables; or available-for-sale financial assets. For financial instruments classified in categories that require them to be measured at their fair value at the reporting date, fair value is determined with reference to the quoted market bid prices, or by using an appropriate valuation model.
- 2.7.2 Financial Assets at Fair Value Through Statement of Comprehensive Income Statement Financial assets may be classified on initial recognition as being at fair value through profit or loss if such designation: (a) eliminates or significantly reduces a measurement or recognition inconsistency; (b) applies to a group of financial assets, financial liabilities or both that the Company manages and evaluates on a fair value basis; or (c) relates to an instrument that contains an embedded derivative which is not closely related to the host contract. Gains and losses on financial assets designated at fair value through profit or loss are recognised directly in the Statement of Comprehensive Income.
- 2.7.3 Loans and Receivables Non-derivative financial assets with fixed or determinable repayments that are not quoted in an active market are classified as loans and receivables, except for those that are classified as available-for-sale or designated as at fair value through income. They are subsequently measured at amortised cost using the effective interest method less any impairment losses. The effective interest method is a method of calculating the amortised cost of a financial asset or a financial liability (or group of financial assets or financial liabilities) and of allocating the interest income or interest expense over the relevant period. The effective interest rate is the rate that exactly discounts estimated future cash payments or receipts through the expected life of the financial instrument or, when appropriate, a shorter period to the net carrying amount of the financial asset or financial liability.
- 2.7.4 Available-For-Sale Non-derivative financial assets that are not classified as designated at fair value through profit and loss are classified as available-for-sale. Financial assets can be designated as available-for-sale on initial recognition. They are subsequently measured at fair value with changes in fair value reported in a separate component of shareholders' equity until disposal, when the cumulative gain or loss is recognised in the Statement of Comprehensive Income. Impairment losses and exchange differences resulting from the retranslation of the

Annual Report and Financial Statements 30 November 2021

Notes to the Financial Statements for the year ended 30 November 2021

amortised cost of foreign currency monetary available-for-sale financial assets are recognised in income together with interest calculated using the effective interest method.

2.7.5 Financial Liabilities - A financial liability is initially recognised on the date the Company becomes a party to the contractual provisions of the instrument. Financial liabilities are initially recognised at fair value including, other than for financial liabilities at fair value through profit or loss, transaction costs directly attributable to the issue of the instrument. Other than derivatives which are subsequently measured at fair value, all other financial liabilities are subsequently measured at amortised cost using the effective interest method. A financial liability is derecognised from the Balance Sheet when the obligation is discharged, cancelled, or expires.

## 2.8 Offsetting of Financial Assets and Liabilities

Financial assets and liabilities are offset and the net amount reported in the Balance Sheet when there is a legally enforceable right to offset the recognised amounts and there is an intention to settle on a net basis or realise the asset and settle the liability simultaneously.

## 2.9 Investment Income

Net investment income to be recognised in the Statement of Comprehensive Income includes investment income (comprising of interest, dividends and the amortisation of any discount or premium on available-for-sale debt securities). Net Investment Income also includes realised gains and losses and movements in unrealised gains and losses on financial assets held at fair value through profit or loss, net of interest payable, investment expenses and impairment losses on financial assets. Interest income is recognised as accrued based on the effective interest method. Dividend income is recognised as the Company's right to those dividends becomes unconditional. Rental income is recognised on a straight-line basis.

The total actual investment return on investments which support our general insurance technical provisions and associated equity is reallocated from the non-technical account to the technical account. This was first performed for the year ended 30 November 2020 and is presented in Note 10.

## 2.10 Impairment of Financial Assets

The Company assesses at each reporting date whether there is any objective evidence that a financial asset or group of financial assets classified as either loans and receivables or available-for-sale is impaired. A financial asset or group of financial assets is impaired, and an impairment loss recognised, if there is objective evidence that an event, or events has occurred subsequent to the initial recognition of the financial asset or group of financial assets that has adversely affected the amount or timing of future cash flows from the asset.

- **2.10.1 Loans and Receivables** Where there is evidence that the contractual cash flows of a financial asset classified as loans and receivables will not be received in full, an impairment charge is recognised in income to reduce the carrying value of the financial asset to its recoverable amount.
- 2.10.2 Available-For-Sale Financial Assets Where a decline in the fair value of a financial asset classified as available-for-sale has been recognised in the fair value reserve and there is objective evidence that the asset is impaired, the cumulative loss is transferred out of the fair value reserve in equity and recognised in the Statement of Comprehensive Income. The cumulative impairment loss recognised is the difference between the acquisition cost (net of principal repayments and amortisation for debt securities) and its current fair value, less any impairment loss previously recognised in profit or loss. Impairment losses previously recognised for debt securities are reversed if there is a subsequent increase in their fair value and that this increase can be objectively linked to an event subsequent to the recognition of the impairment. Impairment losses on available-for-sale equity instruments are not reversed once it has been recognised through the Statement of Comprehensive Income.

## 2.11 Employee Benefits and Share Based Payments

2.11.1 Short-term employee benefits - Short-term employee benefits, including compensated absences, are benefits to be paid within one year after the end of the reporting year in which the related services are rendered. A liability and expense are recognised for the undiscounted

Company Registration No: 10737370 Page 65 of 109

Annual Report and Financial Statements 30 November 2021

Notes to the Financial Statements for the year ended 30 November 2021

amount expected to be paid for short-term employee benefits in the year in which the employee renders services in exchange for the benefits.

- **2.11.2 Other long-term employee benefits** Other long-term employee benefits are accounted for similarly to short-term employee benefits. However, unlike short-term employee benefits, the amounts are discounted in the measurement of the liability.
- 2.11.3 Termination Benefits A liability for termination benefit is recognised at the earlier of when the Company can no longer withdraw from the offer of the termination benefit and when the entity recognises any related restructuring costs.
- 2.11.4 Employee share-based payments Equity-settled plans are measured at fair value of the equity instruments on the grant date and recognised as an expense, with a corresponding increase to shareholders' equity, on a straight-line basis over the vesting period. In determining the expense, the Company estimates the number of equity instruments that are expected to eventually vest. Such estimates are revised at the end of each reporting year, with the impact of any revisions recognised in profit or loss, with a corresponding adjustment to the equity-settled employee benefits reserve.

## 2.12 Leases

The determination of whether an arrangement is or contains a lease is based on the substance of the arrangement and requires an assessment of whether the fulfilment of the arrangement is dependent on the use of a specific asset or assets and the arrangement conveys a right to use the asset. Operating lease payments, where the lessors effectively retain substantially all of the risk and benefits of ownership of the leased items, are recognised as an expense in the Statement of Comprehensive Income in accordance with the patterns and benefits derived from the leased items. Payments made relating to operating leases are charged to the Statement of Comprehensive Income on a straight-line basis over the lease term. Any lease incentives, such as rent free periods, are amortised on a straight line basis over the lease term. The cost of improvements to or on leasehold property is capitalised, disclosed as leasehold improvements, and amortised over the unexpired period of the lease, not exceeding 7 years.

The Company also subleases some of its property and receives rental income for the amounts due. These amounts are recognised in the Statement of Comprehensive Income in accordance with the charges agreed in the sublease agreements.

## 2.13 Taxation

The charge for tax is based on the results for the year determined in accordance with the relevant tax laws and regulations, together with adjustments to provisions for prior years. Deferred tax is provided in full on all timing differences arising between the carrying amounts in the financial statements and the tax bases of the assets and liabilities. Deferred tax assets are recognised to the extent that it is regarded as probable that they will be recovered. Deferred tax is calculated based on the tax rates that have been enacted or substantially enacted at the end of the reporting period and which are expected to be in force when the relevant deferred tax asset is realised or the relevant deferred tax liability is settled. Deferred tax balances are not discounted. Current and deferred tax assets and liabilities are shown gross to reflect the fact that they can only be offset where there is a legally enforceable right to do so, particularly in respect of taxes relating to the same fiscal authority.

#### 2.14 Pension Costs

The Company operates pension benefit plans. These include both defined benefit and defined contribution plans. Payments to defined contribution plans and state-managed retirement benefit plans, where the Company's obligations under the plans are equivalent to a defined contribution plan, are charged as an expense as the employees render service. The defined benefit pension costs and the present value of defined benefit obligations are calculated at the reporting date by the plans' actuaries using the Projected Unit Credit Method.

Annual Report and Financial Statements 30 November 2021

Notes to the Financial Statements for the year ended 30 November 2021

Amounts charged (or credited) in the Statement of comprehensive income for post-retirement benefits in respect of defined benefit plans include:

- The current service cost representing the present value of additional benefits accruing in relation to employee services provided during the year;
- Past service costs arising from plan amendments and curtailments. Such costs are
  recognised in the statement of profit or loss at the earlier of the effective date of the plan
  amendment or curtailment, or when the Group recognises the related restructuring costs or
  termination benefits;
- · Administration costs of operating the pension plans; and
- Net interest on the net deferred pension obligation liability (asset) determined by applying
  the discount rate to the net defined benefit liability (asset) at the start of the reporting year and
  any movements in the net defined benefit liability (asset) during the year from contributions
  made and benefits paid.

Actuarial gains and losses comprise experience adjustments (the effects of differences between the previous actuarial assumptions and what has actually occurred), as well as the effects of changes in actuarial assumptions. Actuarial gains and losses are recognised in other comprehensive income in the year in which they arise.

## 2.15 Provisions and Contingent Liabilities

Provisions are recognised when the Company has a present obligation as a result of a past event, it is probable that the Company will be required to transfer economic benefits in settlement, and a reliable estimate can be made of the amount of the obligation. A provision is measured at the best estimate that the Company would pay to settle the obligation or transfer it to a third party at the reporting date.

A contingent liability is either: a present obligation arising from past events where it is probable that an outflow of resources will be required to settle the obligation or the amount of the obligation cannot be reasonably estimated; or, a possible obligation that arises from past events and whose existence will be confirmed only by the occurrence or non-occurrence of one or more uncertain future events not wholly within the control of the Company. Contingent liabilities are disclosed if there is more than a remote possibility that an outflow of resources will be required to settle the obligation.

In many cases, it is not possible to determine whether a liability has been incurred or to estimate the ultimate or minimum amount of that liability until years after the contingency arises, in which case no accrual is made until that time.

## 2.16 Guarantees

A guarantee is whereby the Company has guaranteed payment, against the non-payment of contractual obligations, for another entity within the AIG Group.

## 3 CRITICAL ACCOUNTING ESTIMATES AND JUDGEMENTS

UK GAAP requires management to select suitable accounting policies, apply them consistently and make judgements and estimates which are reasonable and prudent when preparing the financial statements. These judgements and estimates are based on management's knowledge of current factors and circumstances and prediction of future events and actions. Actual results may differ from those estimates, possibly significantly.

The table below illustrates the critical accounting estimates and judgements for the reporting year and the relevant accounting policy and note disclosure:

Company Registration No: 10737370 Page 67 of 109

Annual Report and Financial Statements 30 November 2021

Notes to the Financial Statements for the year ended 30 November 2021

Accounting Estimates	Accounting Policy	Disclosure Note
3.1 - Liability for unpaid claims and loss adjustment expenses	2.3.6	22
3.2 - Pipeline premiums and associated loss reserve	2.3.2	
3.3 - Estimate of reinsurance recoveries	2.3.6	22
3.4 - Pensions	2.14	20.3
3.5 - Taxation	2.13	23
3.6 - Share Based Payments	2.11.4	25

Judgements	Accounting Policy	Disclosure Note
3.7 - Deferred acquisition costs	2.3.5	9.2
3.8 - Impairment of available for sale financial instruments	2.10	17
3.9 - Impairment of investments in group undertakings	2.6	16

Management considers the accounting estimates and assumptions discussed below to be its critical accounting estimates and, accordingly, provides an explanation of each below:

## 3.1 Liability for unpaid claims and loss adjustment expenses

Provision is made at year end for the estimated cost of claims incurred but not settled at the reporting date. The liability for outstanding claims includes the cost of claims reported but yet to be paid, claims incurred but not reported ('IBNR'), and the estimated expenses to be incurred in settling claims.

The process of establishing liability estimates is subject to considerable variability as it requires the use of informed estimates and judgements. These estimates and judgements are based on numerous factors, and may be revised as additional experience becomes available or as regulations change. The Company takes all reasonable steps to ensure that it has appropriate information regarding its claims exposures. However, given the uncertainty in establishing claims provisions, it is likely that the final outcome will prove to be different from the original liability established.

The estimation of IBNR is generally subject to a greater degree of uncertainty than the estimation of the cost of settling claims already notified to the Company. Classes of business which have a longer reporting tail, and where the IBNR proportion of the total reserve is therefore higher than classes of business with a shorter reporting tail will typically display greater variations between initial estimates and final outcomes. For the short-tailed classes, claims are typically reported soon after the claim event, and tend to have less uncertainty within the unpaid liability estimate. In calculating the required levels of provisions, the Company uses a variety of estimation techniques used widely across the market, generally based upon statistical analyses of historical experience, which assume that the development pattern of the current claims will be consistent with past experience. In arriving at booked claims provisions, management also make allowance for changes or uncertainties which may create distortions in the underlying statistics or which might cause the cost of unsettled claims to increase or reduce when compared with the cost of previously settled claims including:

- changes in patterns of claim incidence, reporting, processing, finalisation and payment;
- changes in the legal environment;
- the impact of inflation (both economic/wage and superimposed);
- changes in the mix of business;
- the impact of large losses;
- movements in industry benchmarks:
- number of claims that have a high likelihood of becoming periodic payment orders;
- current accident year experience;
- medical and technological developments;
- the impact of COVID-19 on claims behaviour; and
- changes in policyholder behaviour.

Annual Report and Financial Statements 30 November 2021

Notes to the Financial Statements for the year ended 30 November 2021

The methods used to analyse past claim experience and to project future claim experience are largely determined by the available data and the nature of the portfolio. The projections given by the different methodologies assist in setting the range of possible outcomes. The most appropriate estimation technique, or combination of techniques, is selected taking into account the characteristics of the business class and the extent of the development of each accident year.

Large claims impacting each relevant business class are considered on a case by case basis and projected separately, where appropriate, in order to allow for the possible distortive effect of the development and incidence of these large claims.

We also note that the following specific areas of reserve uncertainty for the Company are as follows:

- Financial Lines: This is a key area of uncertainty given the current macro environment, and increased market and regulatory scrutiny of the banks which the Company insures
- Liabilities: Legal changes such as the Ogden discount rate, Ministry of Justice reforms and LASPO (Legal Aid, Sentencing and Punishment of Offenders Act), PPO claims, abuse and disease claims
- General volatility in respect of specific large claims
- Claims experience is subject to natural catastrophes across the world given the global exposure
  of risks underwritten by the Company. The frequency and severity of such events have a high
  degree of uncertainty associated with them; and
- There is a higher level of uncertainty for the more recent accident years given their early stage in development.

The Company's response to COVID-19-related claims forms part of a globally co-ordinated cross-functional approach involving AIG's global and local claims, legal, underwriting and actuarial functions.

There are currently no court proceedings against the Company in relation to COVID-19 related losses. The Company considers that it is not liable to cover business interruption losses caused by the COVID-19 pandemic and government action in response. Nevertheless, it is possible that claims which the Company does not consider valid will be pursued, and that issues of coverage or quantum in relation to some claims will be the subject of court proceedings. This would inevitably expose the Company to litigation risk, despite the Company's assessment of the merits of the claims.

## 3.2 Pipeline premiums and associated loss revenue

The Company makes an estimate of premiums written during the year that have not yet been notified by the financial year end based on prior year experience and current year business volumes. The pipeline premium is booked together with an assessment of the related unearned premium reserve and an estimate of claims incurred but not reported, as well as any associated acquisition costs. A test is performed of actual premium received against prior year pipeline premium accruals and the estimation process adjusted if necessary to increase the accuracy of the current year estimate. The late travelling premium Actuarial accrual on a written basis as at year end was £177m gross and £63m net.

## 3.3 Estimate of reinsurance recoveries

The Company's estimate of reinsurance recoveries is based on the relevant reinsurance programme in place for the calendar year in which the related losses have been incurred. Amounts recoverable from reinsurers are estimated in a manner consistent with the claim reserves associated with the reinsured policy. An estimate for potential reinsurance failure and possible disputes is provided to reduce the carrying value of reinsurance assets to their net recoverable amount.

Annual Report and Financial Statements 30 November 2021

Notes to the Financial Statements for the year ended 30 November 2021

## 3.4 Pensions

The Company operates pension schemes, whose members receive benefits on either a defined benefit or defined contribution basis. The defined benefit obligation is calculated by independent actuaries using the projected unit credit method.

The pension obligation is measured as the present value of the estimated future cash outflows, using a discount rate based on market yields for high-quality corporate bonds that are denominated in the currency in which the benefits will be paid and that have terms to maturity approximating to the terms of the related pension liability. The sensitive nature of key assumptions, such as discount and mortality rates, can have a material impact on the closing valuation of the schemes and these rates are subject to judgement to ensure reasonableness and accuracy. The resultant net surplus or deficit recognised as an asset or liability on the Balance Sheet is the present value of the defined benefit obligation at the end of the reporting year less the fair value of plan assets. The carrying value of the net scheme asset is £32m (2020: £29m).

## 3.5 Taxation

The Company's tax charge on ordinary activities is the sum of the total current and deferred tax charges. The calculation of the Company's total tax charge necessarily involves a degree of estimation and judgement in respect of certain items whose tax treatment cannot be finally determined until resolution has been reached with the relevant tax authority.

The recognition of deferred tax assets is based upon whether it is probable that sufficient and suitable taxable profits will be available in the future against which the reversal of temporary differences can be deducted. Where the deferred tax assets relate to tax losses, the availability of the losses to offset against forecast taxable profits is also considered. The recovery of the deferred tax asset is sensitive to changes in the underwriting result and investment yield assumptions as these are the material drivers of future taxable profits. Recognition therefore involves judgement regarding the future financial performance of the tax group in which the deferred tax asset has been recognised. The carrying value of the position in the Balance Sheet is £6.3m current tax liability and £8.9m deferred tax liability (2020: current tax asset £4.5m, net deferred tax liability £3.9m).

## 3.6 Share Based Payments

Equity-settled plans are measured at fair value of the equity instruments on the grant date and recognised as an expense, with a corresponding increase to shareholders' equity, on a straight-line basis over the vesting period. In determining the expense, the Company estimates the number of equity instruments that are expected to eventually vest. Such estimates are revised at the end of each reporting year, with the impact of any revisions recognised in profit or loss, with a corresponding adjustment to the equity-settled employee benefits reserve.

## 3.7 Deferred acquisition costs

The amount of acquisition costs to be deferred is dependent on judgements as to which issuance costs are directly related to and vary with the acquisition of policies.

## 3.8 Impairment of available-for-sale financial instruments

The Company determines that available-for-sale financial assets are impaired when there has been a significant or prolonged decline in the fair value below its cost. This determination of what is significant or prolonged requires judgement. In making this judgement the Company evaluates among other factors, the normal volatility in share price, the financial health of the investee, industry and sector performance, changes in technology, and financing and operational cash flows.

Annual Report and Financial Statements 30 November 2021

Notes to the Financial Statements for the year ended 30 November 2021

## 3.9 Impairment of investments in group undertakings

The Company reports the value of its investments in group undertakings at cost less any impairment. Management exercise judgement in the annual impairment review, which is taken when there is an indication of impairment in accordance with the guidelines of FRS102 Chapter 27.

## 4 MANAGEMENT OF INSURANCE AND FINANCIAL RISK

The management of risk is a fundamental concern of the Company's management. This note, together with the Risk Management Report on page 36, summarises the key risks to the Company and the policies, procedures and objectives put in place by management to manage them. The Risk Management Report sets out a high level overview of the risk governance structure adopted by the Company.

The components of insurance, financial, business and strategy and operational risk are considered below:

## 4.1 Insurance Risk

Insurance Risk refers to fluctuations in the timing, frequency, and severity of insured events relative to the expectations at the time of underwriting. Insurance Risk can also refer to fluctuations in the timing and amount of claim settlements and reserves.

Insurance Risk is historically the single most significant risk area within the Company. It is split between four principal key risks which are all managed through the application of controls, as well as the use of reinsurance to offset exposures through the transfer of risk. These four key risks are as follows:

- Failure of Pricing. Product or Strategy: The Company's underwriting operations inherently carry the risk of inappropriately pricing of products resulting in financial losses or reduced profit through being set too high (therefore losing market share) or too low (therefore resulting in an unacceptable profit contribution for that product). It also covers scenarios where an inappropriate strategy or product is introduced or continued for a specific business line or the Company as a whole there is an increased risk that material financial and reputational losses will occur. The Company seeks to manage this through the setting and review of pricing guidelines relevant to each business line and the application of a strict hierarchy of pre-binding rules and underwriting authorities to ensure that policies are underwritten with management oversight. In addition, annual processes and controls are in place over the production, review and analysis of annual business plans and the introduction of new products for each line of business, prior to launch. The Product Development Forum plays a key role in ensuring that product development controls and processes are adhered to. Large and unusual transactions are referred to the Large and Unusual Transactions (LUT) group, primarily comprised of members of the Company's Insurance Risk Committee, for consideration from a Balance Sheet, liquidity and risk portfolio point of view before the Company becomes committed. This helps to ensure compliance with the Boardapproved risk appetite. The Company also mitigates exposures to pricing risk through the purchase of reinsurance. The Company regularly runs exposure concentration analyses as part of general portfolio modelling and underwriting metrics and any results would feed into our selection of concentration zones for LUT, and non-modelled risk evaluations.
- Failure to Manage Natural Catastrophe Risk Aggregation/Accumulation: The Company may be exposed to an increased likelihood of disproportionate Natural Catastrophe losses for specific perils if insured risks are overly focused on a specific geographical area or type of policy cover. The Company seeks to manage this through the use of pre-bind rules and authorities to manage significant within-line and cross-line exposures, as well as Realistic Disaster Scenario runs to determine whether aggregate exposures are being adequately managed within the parameters of approved business plans for each line of business. In addition, large and unusual transactions that may have a material impact on risk aggregation exposures for an individual line of business are referred to the LUT for further consideration.

Company Registration No: 10737370 Page **71** of **109** 

Annual Report and Financial Statements 30 November 2021

Notes to the Financial Statements for the year ended 30 November 2021

- Failure to Manage Man-Made Catastrophe Risk Aggregation/Accumulation: The Company may be exposed to an increased likelihood of disproportionate Man-Made losses for specific perils if insured risks are overly-focused on a specific geographical area or type of policy cover. The Company seeks to manage this through the use of pre-bind rules and authorities to manage significant within line and cross-line exposures, as well as Realistic Disaster Scenario runs to determine whether aggregate exposures are being adequately managed within the parameters of approved business plans for each line of business. In addition, large and unusual transactions that may have a material impact on risk aggregation exposures for an individual line of business are referred to the LUT for further consideration.
- Adverse Reserve Development: The Company may be exposed to reserve shortfalls or distortions through failing to set sufficient case reserves or through failing to adopt a robust and consistent reserve strategy across products offered to insureds and countries. The Company seeks to manage this through monitoring adherence to established policies and procedures governing its claims reserving practices. In addition, the Company's Actuarial Team conducts quarterly reserve reviews of the Company's overall book to determine appropriate reserve levels and quarterly reviews of the Company's expected IBNR adequacy. The Company also employs external consultants to perform reviews of its reserves to provide an independent review of their adequacy.

## 4.2 Financial Risk

#### 4.2.1 Market Risk

Market risk is the risk that the Company is adversely affected by movements in the fair value of its financial assets arising from market movements, such as credit spreads, interest rates and foreign exchange rates or other price risks. A description of the Company's principal risk relating to Market Risk is shown below; along with a summary description of controls the Company applies in seeking to mitigate this risk:

• Unexpected Loss in Fair Value of Investment Portfolio: The adequacy of investment assets held by the Company may be adversely affected as a result of interest rate, inflation, foreign exchange, equity, real estate and credit spread movements and the deterioration in the credit quality of invested assets, impacting on the Company's capital position and liquidity profile. The Company seeks to manage this risk through the monitoring of adherence to an established set of investment guidelines, which are reviewed and updated periodically by the Market Risk Committee. The guidelines contain restrictions on areas such as asset class concentrations, business sector concentrations, the duration of investments against our insurance liabilities, the level of assets held with single obligors with a credit rating lower than AAA and the overall average credit rating target of the investment portfolio. The Company's Treasury Department also has processes and procedures in place in order to review, assess and, if necessary, take action on foreign exchange rate movements.

## 4.2.2 Liquidity Risk

Liquidity risk is defined as the risk that the Company will encounter difficulty in meeting obligations associated with its financial liabilities, primarily insurance claims as they fall due. This risk is mitigated through investment in predominately tradeable financial assets and constant monitoring of expected asset and liability maturities. The Company further manages this risk through reviews of Liquidity Risk Management Reports provided by the Treasury function, as well as review and approval of stress scenarios designed by Treasury to assess liquidity risk of the Company in extreme situations. The Company's Treasury department is also operationally responsible for ensuring that sufficient funding required for a stressed scenario is available and that the sources of funding are appropriately diversified. The Company's Treasury department maintains a Contingent Funding Plan that is triggered in the event of breaches in the liquidity risk limits. There has been no material change in the Company's processes in respect of liquidity risk over the year.

## **Maturity Analysis of Financial Liabilities**

Below is an analysis of the maturity profile of financial liabilities, including insurance liabilities, which are subject to fixed and variable interest rates:

Annual Report and Financial Statements 30 November 2021

Notes to the Financial Statements for the year ended 30 November 2021

	Less than	One to	Two to three years	Three to four years	Four to	Five to ten years	Over ten years	Carrying value in the Balance Sheet
At 30 November 2021	£'m	£'m	£'m	£'m	£'m	£'m	£'m	£'m
Insurance liabilities:								
Claims outstanding including IBNR and LAE	1,246,6	796.8	578.3	425.5	324.7	809.7	513.1	4,694.7
Provision for unearned premiums	335.6	1 207.8	142.0	104.4	78.8	203.2	128.5	1,200.3
Creditors	993.4	2.8						996.2
Total	2,575.6	1,007.4	720.3	529.9	403.5	1,012.9	641.6	6,891.2

	Less than	One to	Two to three years	Three to four years	Four to five years		Over ten years	Carrying value in the Balance Sheet
At 30 November 2020	£'m	£'m	£'m	£'m	£'m	£'m	£'m	£'m
Insurance liabilities:								
Claims outstanding including IBNR and LAE	1,192.0	766.5	530.9	390.0	295.7	740.1	512.3	4,427.5
Provision for unearned premiums	286.0	194.8	129.6	94.8	72.5	181.5	123,0	1,082.2
Creditors	638.5	3.7				•	-	642.2
Total	2,116.5	965.0	660.5	484.8	368.2	921.6	635.3	6,151.9

#### 4.2.3 Credit Risk

Credit Risk is defined as the risk that one party to a financial instrument will fail to discharge an obligation and cause the other party to incur a financial loss. The Company has exposure to credit risk principally through its holdings of debt securities, structured assets and reinsurance assets. A description of each of the Company's principal risks attached to credit risk is shown below along with a summary description of controls the Company applies in seeking to mitigate these risks:

- Unexpected Credit Loss Owing to Reinsurer Failure: The Company faces a risk of material losses if their main reinsurers fail or are unable to pay their contractual share of claims payable. The Company seeks to manage this through annual review of the financial strength and creditworthiness of reinsurance counterparties, as well as tracking overall exposures to individual reinsurers. In addition, a list of approved reinsurers is maintained and an established process is in place to ensure that approval is obtained before reinsurance cover is taken out with a reinsurer not on the approved list (this may include requiring collateralisation).
- Unexpected Credit Loss (All Other Counterparties Including Group): The Company faces a
  risk of material losses and cash flow issues if other internal or third party obligors are unable to
  pay amounts due. The Company seeks to manage this risk through the utilisation of processes
  and procedures to ensure that the Company only utilises approved bank operating accounts and
  investment counterparties. In addition, the Company has controls in place to ensure that third
  party service providers and brokers used are subject to credit checks prior to and during the year
  where they provide services to the Company, where it is possible to do so.
- Captives: Under a captive arrangement AIG provides insurance coverage and subsequently seeks reimbursement of losses or draws on collateral from the client. Credit exposure emanating from high frequency/low severity lines (e.g. casualty) is largely offset by either cash or provision of third party indemnity (bank issued letters of credit). Catastrophe-type risks (e.g. property/energy) ceded to captives is typically indemnified by the insured Parent unless the captive is of sufficient credit quality (i.e. investment grade). Where appropriate, arrangements are made to cash collateralise significant reserving requirements emanating through policies/programmes.

Annual Report and Financial Statements 30 November 2021

Notes to the Financial Statements for the year ended 30 November 2021

• **Debt Securities**: The Company has recently introduced a Strategic Asset Allocation (SAA) initiative which is designed to optimise the Company's investment portfolio within both its risk appetite and concentration limits. The purpose of the SAA has been to rebalance the investment grade corporate bonds to reduce the credit risk of the Company.

The following table provides an analysis of the major categories of financial assets with credit risk exposure and the credit rating of those financial assets based upon the ratings published by Standard & Poor's or an equivalent recognised rating organisation:

* _ * _ * _ *					Below investment	Not Rated/Non-	
	AAA	AA	Α	BBB	grade	Applicable	Total
At 31 November 2021	£'m	£'m	£'m	£'m	£'m	£'m	£'m
Financial investments							
Debt securities **	1,231.7	935.5	1,391.9	656.8	140.4		4,356.3
Equity instruments	() <b>≠</b> ()			-		35.3	35.3
Loan participations	(€)	34.4	122.5	36.8	92.8	· •	286.5
Reinsurers' Share of Technical Provisions	3#3	304.0	419.4	665.4	409.2	357.1	2,155.1
Debtors	121	47.5	639.4	174.9	4.4	313.3	1,179.5
Accrued interest and rent	9.2	5.8	15.2	7.6	1.9		39.7
Cash in bank	±±0	0.3	185.3	1.5	+	: ±3	187.1
Short term deposits	9 <b>=</b> 8	-	6.2			e=0	6.2
Other assets -other		<b>=</b> 0	7	-	7.	361.6	361.6
Total	1,240.9	1,327.5	2,779.9	1,543.0	648.7	1,067.3	8,607.3

					Below investment	Not Rated/Non-	
	AAA	AA	A	BBB	grade		Total
At 30 November 2020	£'m	£'m	£'m	£'m	£'m	£'m	£'m
Financial investments							
Debt securities	1,225.4	928.3	1,361.0	580.5	100.8	•	4,196.0
Equity instruments			8	- 3	5	77.0	77.0
Loan participations	320	8.0	140.0	28.7	91.3	020	268.0
Reinsurers' Share of Technical Provisions	. <del></del>	139.5	142.0	679.7	603.6	407.7	1,972.5
Debtors	E (#)	6.1	28.7	150.4	152.9	597.2	935.3
Accrued interest and rent	9.0	6.6	12.9	7.3	1.5	( <del>e</del> :	37.3
Cash in bank	1 (2)	4.0	170.0	13.4			187.4
Short term deposits	20	3.0	7.6	• -	13	921	10.6
Other assets -other	( <del>-</del> )		¥	=	¥	85.1	85.1
Total	1,234.4	1,095.5	1,862.2	1,460.0	950.1	1,167.0	7,769.2

The following table analyses the credit quality of financial assets with credit risk exposure that are neither past due nor impaired and those that have been impaired by category of asset:

# American International Group UK Limited Annual Report and Financial Statements 30 November 2021

Notes to the Financial Statements for the year ended 30 November 2021

	Fina	inciai assets	tnat are pa	st due but no	
				Financial	Carrying
χ.	Neither			assets	value in
	past due			that have	the
	nor			been	Balance
	impaired	0-90 days	91+ days	impaired	Sheet
At 30 November 2021	£'m	£'m	£'m	£'m	£'m
Financial investments					
Debt securities	4,356.3	Ē	3		4,356.3
Equity instruments	35.3	75	=		35.3
Loan participations	277.4	π.	=	9.1	286.5
Reinsurers' Share of Technical Provisions	2,155.1		· ·	-	2,155.1
Debtors	168.5	836.6	174.4	(S)	1,179.5
Accrued interest and rent	39.7	<u>=</u>	≘	<b>=</b> 0	39.7
Cash in bank	187.1	Ξ.	-	40	187.1
Short term deposits	6.2		8	-	6.2
Other assets -other	361.6	5		50	361.6
Total	7,587.2	836.6	174.4	9.1	8,607.3

	Fina	ancial assets	that are pa	st due but no	t impaired
-				Financial	Carrying
	Neither			assets	value in
	past due			that have	the
	nor			been	Balance
	impaired	0-90 days	91+ days	impaired	Sheet
At 30 November 2020	£'m	£'m	£'m	£'m	£'m
Financial investments					
Debt securities	4,196.0	£	0 8	-	4,196.0
Equity instruments	77.0	-	5	(5.1)	77.0
Loan participations	268.0	18	=	<u>.=</u> 0;	268.0
Reinsurers' Share of Technical Provisions	1,972.5	-	*	38	1,972.5
Debtors	360.2	567.2	7.8		935.2
Accrued interest and rent	37.4	-	<u>=</u>	-	37.4
Cash in bank	187.4	-	* 8	-	187.4
Short term deposits	10.6		5	190	10.6
Other assets -other	85.1	W =	-		85.1
Total	7,194.2	567.2	7.8	<b>€</b>	7,769.2

#### 4.2.4 Interest Rate Risk

Interest rate risk arises primarily from the Company's fixed maturity securities and discounted claims provisions which are exposed to fluctuations in interest rates. The Company mitigates this risk by matching the duration between assets and liabilities; asset duration should equal liability duration within a tolerance of plus or minus one year. At 30 November 2021, the effective duration for the Company's fixed maturity portfolio was 3.5 years (2020: 3.4 years).

Annual Report and Financial Statements 30 November 2021

Notes to the Financial Statements for the year ended 30 November 2021

### **Sensitivity Analysis**

# Fixed Maturity Portfolio

At 30 November 2021, the sensitivity of the carrying value of the Company's fixed maturity portfolio was as follows. Subject to any impairment charges that may result under the scenarios, the fair value reserve would be reduced by £160.1 million (2020: £150.2 million) for a 100 basis point increase in interest rates. Conversely, a 100 basis point decrease in interest rates would increase the fair value reserve by £168.8m (2020: £157.4m). For an increase of 150 basis points in interest rates the fair value reserve would reduce by £236.9m (2020: £222.6m) and for a decrease of 150 basis points in interest rates the fair value reserve would increase by £256.4m (2020: £238.8m).

#### **Discounted Claims Provisions**

With respect to discounted claims provisions a 100 basis point increase in interest rates would reduce net claims provisions by £10.0m (2020: £10.5 million) while a 100 basis point decrease in interest rates would increase net claims provisions by £13.6m (2020: £14.3 million). For an increase of 150 basis points in interest rates the net claims provision would reduce by £13.9 million and for a decrease of 150 basis points in interest rates they would increase by £22.8 million.

# 4.3 Business and Strategy Risk

Whilst AIGUK identifies and manages its Insurance, Market (including Liquidity Risk), Credit and Operational Risks, the Company is aware that these individual risk types are framed to some degree by the Company's and AIG Group's business operations and strategic direction. The Company's operations and strategy also influence or are impacted by Group Risks arising from its participation in the wider AIG group.

A description of each of the Company's principal risk components attached to Business and Strategy Risk is shown below along with a summary description of controls the Company applies in seeking to mitigate these risks:

- Strategic Risk: This represents the risk of losses due to the inability to implement appropriate business plans and strategies, make decisions, allocate resources, or adapt to changes in the business environment. The risks include general macroeconomic pressures, misalignment of the Company's objectives to those of AIG Group, as well as risks associated with one-off business-specific events, such as significant mergers and acquisitions. The Company seeks to manage this risk through the application of a business-planning process to ensure that the Company has a sustainable strategy that is aligned to AIG's global objectives, as well as post-date monitoring of the Company's performance against its set budget and adherence to its strategic objectives. AIGUK ERM also actively supports this process through conducting risk assessments of the business-planning process, monitoring identified risks from these assessments and conducting scenario analysis and stress testing on the company's one- and five-year budgets.
- Capital Adequacy Risk: This represents the risk of not maintaining the capital levels required to meet both regulatory and rating agency standards and the impacts of breaches in these capital requirements. Intra-group transactions, such as dividend payments to the AIG Group, and ceding insurance risk to internal counterparties are also connected to this risk. Key controls in the management of this risk revolve around the application of and adherence to a clearly defined capital management policy and an annual Capital Management Plan. This sets out target capital parameters and a strategy to maintain this over the life of the company's business planning period, in order to meet rating agency requirements, as well as meeting dividend payments to the AIG Group. In addition, AIGUK utilises capital support agreements between the Company and its ultimate parent.
- Reputational Risk (Including Group Reputational Risk): This represents the risk that adverse publicity regarding business practices and associations, whether accurate or not, will cause a loss of confidence in the integrity of AIG Group, which includes AIGUK. The Company seeks to manage this risk through the application of and adherence to a suite of corporate policies in place to control AIGUK's exposure to scenarios that could damage the AIG brand or AIGUK's

Annual Report and Financial Statements 30 November 2021

Notes to the Financial Statements for the year ended 30 November 2021

immediate reputation as a company, as well as subjecting activities that carry material reputational risk to additional levels of governance and oversight.

# 4.4 Operational Risk

Operational risk is defined as the risk of loss resulting from inadequate or failed internal processes, people, systems, or from external events. The definition of Operational Risk includes legal risk and the impact from business and strategy risks.

Operational risk is considered a key risk area of the Company and it is inherent in each of its business units. Operational risks can have many impacts, including, but not limited to, unexpected economic losses or gains; reputational harm due to negative publicity; regulatory action from supervisory agencies; operational and business disruptions; and damage to customer relationships.

Operational risk is characterised under the following Level 1 risk categories:

- **IT System Disruption** The risk of IT systems or applications failing or not performing reliably (includes application development, infrastructure maintenance and disaster recovery capability).
- Outsourcing and third-party performance and engagement The risk that third-party capabilities
  and service level agreements do not match business requirements and expose AIGUK to
  unintended risk. This also includes errors and delays in the on-boarding of new vendors and
  business partners.
- **Legal and Regulatory Risk** Applies to local non-US insurance rules and regulations and the failure of adhering to them.
- **Business Disruption & Systems Failure** Risks associated with the interruption of business activity due to system or communication failures, the inaccessibility of information or the unavailability of utilities.
- **Financial Reporting Misstatements** This is the risk of financial statements containing material misstatements and/or errors in tax accounting.
- Claims The risk of inadequate handling of claims by AIGUK resulting in claims leakage or inappropriate denials.
- Staffing Resources The risk of losses arising due to insufficient capability of staff resources (including the failure to provide a safe environment for employees).
- Fraud Risk of loss due to fraud perpetrated internally or externally.
- Administration Execution Covers execution administration errors in policy servicing (timeliness, incorrect data, communication breakdowns), leading to customer detriment, reputational and operational impacts.
- Cyber The risk of cyberattacks leading to information theft and denial of service.
- **Project Execution** Covers the risk of program execution failure with large projects not delivered correctly, on time, on budget, or causing other unforeseen impacts or errors. Also includes the risk of the incorrect prioritisation of projects.
- **Reinsurance** Risk of loss due to inadequate reinsurance processes. Includes the failure of placing reinsurance when requested.
- Receivables Risk of not recovering receivables from brokers, policy holders and other applicable debtors.
- **Business Continuity** The risk of ineffective business continuity plans negatively impacting company operations as a result of natural disasters, political events, terrorism or accidents.
- Data The risk that required data is not sufficiently available or of high enough quality (both because of systems and supporting processes) to support business decisions.
- Conduct Risk The risk of not ensuring fair customer outcomes through the product life cycle, both from internal or external (outsourced) processes. The risk overlaps with other key risks (e.g. data quality, programme execution, TPA management, claims, Data Privacy, Cyber, Local insurance rules, product design.
- **Modelling Risk** The risk of errors or deficiencies in the data used to build models, flawed assumptions, choice of specification, or undue influence of outliers caused by human error. Also includes the lack of a model.

Annual Report and Financial Statements 30 November 2021

Notes to the Financial Statements for the year ended 30 November 2021

 Mergers and Acquisitions – Risks associated with mergers and acquisitions (M&A) and more specifically the prospect of insufficient due diligence before finalised M&As.

The Company's Operational Risk Management ("ORM") facilitates the identification, assessment, monitoring, and measurement of operational risk, and promotes a culture where each employee has responsibility for managing operational risk. The ORM Framework establishes a structure within which the ORM process evolves commensurate with changes in the regulatory and business environment.

The Company has no appetite for operational risks related to regulatory breaches and internal fraud. However, other operational risks (including conduct risk) are expected to be incurred while conducting business, such as inadvertent errors that may occur in day-to-day operations. The Company strives to reduce the probability and impact of operational risks as much as reasonably practicable while maintaining the ability to conduct a viable business.

ORM reviews all risk events reported and communicates management actions for significant events to all relevant governance forums and committees. Risk identification is further supported by the execution of Risk and Control Self-Assessments across the Company. These involve workshops facilitated by ORM and cover all processes within the target business unit. The process is continuously reviewed for further simplification and standardisation.

ORM conducts an independent validation of the operational risk component of the internal model and it leads to a comprehensive review and refresh of key scenarios and the library of key Operational Risks, aligning this to a global top-down risk assessment.

#### 4.5 Concentration Risk

The Company considers the following areas in determining its concentration risk:

- Investments As mentioned in 4.2.1 above, the Company's Market Risk Committee monitor the adherence to our established set of investment guidelines which includes restrictions on areas such as asset class concentrations, business sector concentrations, the duration of investments against our insurance liabilities, the level of assets held with single obligors with a credit rating lower than AAA and the overall average credit rating target of the investment portfolio. These controls limit our risk of exposure to a single counterparty. The concentration risk for the financial assets is well monitored and substantially unchanged to prior year.
- Types of insured events As outlined in Note 4.1 the Company seeks to manage the risk of being overly focused on type of insurance cover through the use of pre-bind rules and authorities to manage significant within-line and cross-line exposures, as well as Realistic Disaster Scenario runs to determine whether aggregate exposures are being adequately managed within the parameters of approved business plans for each line of business. The value of outstanding claims arising from insurance contracts by line of business is summarised in Note 22.3.
- Product Concentration As mentioned above in Note 4.1, the Company regularly run
  exposure concentration analyses as part of general portfolio modelling. The Company achieves
  good product diversification across a wide range of lines of business an analysis for this is
  outlined in Note 8.
- Geographical area As outlined in Note 4.1 the Company seeks to manage the risk of being overly focused in a specific geographical area through the use of pre-bind rules and authorities to manage significant within-line and cross-line exposures, as well as Realistic Disaster Scenario runs to determine whether aggregate exposures are being adequately managed within the parameters of approved business plans for each line of business. For the Lexington division all the business is written in the UK with a risk location in the U.S.A. The value of outstanding claims arising from insurance contracts by line of geography is summarised in Note 22.4.
- **Currency** As mentioned in Note 4.1, the Company's Treasury Department has processes and procedures in place in order to review, assess and, if necessary, take action on foreign exchange rate movements. Further details of the currency sensitivity are included in Note 7.

Annual Report and Financial Statements 30 November 2021

Notes to the Financial Statements for the year ended 30 November 2021

### 5 CAPITAL RISK MANAGEMENT

The Company maintains robust and sufficient capital to ensure the safety and stability of the Company whilst meeting regulatory, rating agency and other business needs.

The Company is regulated by the UK regulator, the Prudential Regulatory Authority ("PRA") under the Solvency II regime. Solvency II is a comprehensive programme of regulatory requirements for insurers covering authorisation, corporate governance, supervisory reporting, public disclosure and risk assessment and management, as well as solvency and reserving. Entities have the option to calculate their Solvency Capital Requirement ("SCR") using either the Standard Formula, as prescribed in the regulations, or through an internally developed capital model (the latter must be approved by the PRA).

The table below provides an analysis of the Own Funds of the Company under Solvency II.

	30 November	30 November
	2021	2020
<u> </u>	£'m	£'m
Basic own funds	7	
Ordinary share capital (gross of own shares)	15.3	15.3
Share premium account related to ordinary share capital	1,063.7	1,063.7
Reconciliation reserve	511.5	332.6
An amount equal to the value of net deferred tax assets	77.0	79.3
Total basic own funds	1,667.5	1,490.9
Ancillary own funds - letters of credit	400.0	400.0
Total own funds	2,067.5	1,890.9
Available and eligible own funds		
Total available own funds to meet the SCR	2,067.5	1,890.9
Total eligible own funds to meet the SCR	2,067.5	1,890.9
Solvency Capital Requirement - Internal Model *	1,419.1	1,366.4
Ratio of eligible own funds to SCR *	145.7%	138.4%

<sup>\*</sup> these numbers are unaudited

As at 30 November 2021; the Own Funds was £2,067.5million (2020: £1,890.9 million) providing a coverage ratio of 145.7% (2020: 138.4%) against the SCR. The Company was in full compliance with the SCR throughout the year. The Solvency Capital Requirement – Internal Model calculation is out of scope for audit.

The capital objectives of the Company are included in the Capital Plan which is a complete and comprehensive analysis of AIGUK's planned capital sources and uses over a 3 year period to year end 2024. The target capital level for the Company is to hold sufficient capital to meet the internal model SCR and withstand any stress scenarios.

### 6 FAIR VALUE MEASUREMENT

The Company carries certain of its financial instruments at fair value. The fair value of a financial instrument is the amount that would be received from the sale of an asset or paid to transfer a liability in an orderly arm's length transaction between willing and knowledgeable market participants at the measurement date.

The degree of judgement used in measuring the fair value of financial instruments generally correlates with the level of observable valuation inputs. Financial instruments with quoted prices in active markets generally have more pricing observability and less judgement is used in measuring fair value. Conversely, financial instruments for which no quoted prices are available have less observability and are measured at fair value using valuation models or other pricing techniques that require more judgement. Pricing observability is affected by a number of factors, including the type of financial instrument, whether the financial instrument is new to the market and not yet established, and the characteristics specific to the transaction, liquidity and general market conditions.

Annual Report and Financial Statements 30 November 2021

Notes to the Financial Statements for the year ended 30 November 2021

# 6.1 Fair Value Hierarchy

Financial assets recorded at fair value in the Balance Sheet are measured and classified in a hierarchy for disclosure purposes consisting of three levels based on the characteristics of inputs available in the marketplace that are used to measure the fair values as noted below:

- Level 1: Financial assets included in this category are measured at fair value with reference to publicly available quoted prices in active markets that the Company has the ability to access for identical assets. A financial instrument is regarded as being quoted in an active market if quoted prices are readily available from an exchange, dealer, broker, pricing service or regulatory agency and the prices quoted represent actual and regularly occurring market transactions conducted at an arm's length basis. Level 1 assets held by the Company include certain government and governmental agency securities, and actively traded derivative contracts.
- Level 2: Financial assets included in this category are measured at fair value based on inputs other than quoted prices included in Level 1 above, that are observable for the asset either directly or indirectly. Level 2 inputs include quoted market prices for similar assets in active markets, and other inputs other than quoted prices that are observable for the asset, such as interest rates and yield curves that are observable at commonly quoted intervals. Assets measured at Level 2 include certain government and governmental agency securities, most investment grade and high yield corporate bonds, certain residential mortgage backed securities ("RMBS"), commercial mortgage backed securities ("CMBS") and collateralised debt obligations/asset backed securities ("CDO/ABS") and certain derivative contracts.
- Level 3: Financial assets included in this category are measured at fair value based on prices provided by brokers derived from valuation techniques (models) that use significant inputs that are unobservable. These measurements include circumstances in which there is little, if any, market activity for the asset or liability. Assets measured at Level 3 include certain RMBS, CMBS and CDO/ABS, corporate bonds, and certain derivative contracts. The Company's non-financial instrument assets that are measured at fair value on a non-recurring basis generally are classified as Level 3.

### 6.2 Valuation Methodologies

The following is a description of the valuation methodologies used for instruments carried at fair value:

### 6.2.1 Fixed Maturity Securities

Whenever available, the Company obtains quoted prices in active markets for identical assets at the financial position date to measure fixed maturity securities at fair value in its available-for-sale portfolios. Market price data is generally obtained from dealer markets.

Management is responsible for the determination of the value of the investments carried at fair value and the supporting methodologies and assumptions. The Company employs independent third-party valuation service providers to gather, analyse and interpret market information, and derive fair values based upon relevant methodologies and assumptions for individual instruments. When the Company's valuation service providers are unable to obtain sufficient market observable information upon which to estimate the fair value for a particular security, fair value is determined either by requesting brokers who are knowledgeable about these securities to provide a quote, which is generally non-binding, or by employing widely accepted internal valuation models.

Valuation service providers typically obtain data about market transactions and other key valuation model inputs from multiple sources and using widely accepted valuation models provide a single fair value measurement for individual securities for which a fair value has been requested under the terms of service agreements. The inputs used by the valuation service providers include, but are not limited to, market prices from recently completed transactions and transactions of comparable securities, benchmark yields, interest rate yield curves, credit spreads, currency rates, quoted prices for similar securities and other market observable information as applicable. The valuation models take into account, among other things, market observable information as of the measurement date as well as the specific attributes of the security being valued including its term, interest rate, credit rating, industry sector, and when applicable, collateral quality and other security or issuer-specific information. When

Annual Report and Financial Statements 30 November 2021

Notes to the Financial Statements for the year ended 30 November 2021

market transactions or other market observable data is limited, the extent to which judgement is applied in determining fair value is greatly increased.

The Company has processes designed to ensure that the values received are accurately recorded, that the data inputs and the valuation techniques utilised are appropriate and consistently applied, and that the assumptions are reasonable and consistent with the objective of determining fair value. The Company assesses the reasonableness of individual security values received from valuation service providers through various analytical techniques. In addition, the Company may validate the reasonableness of fair values by comparing information obtained from the Company's valuation service providers to other third-party valuation sources for selected securities. The Company also validates prices for selected securities obtained from brokers through reviews by members of management who have relevant expertise and who are independent of those charged with executing investing transactions.

The methodology described above is relevant for all fixed maturity securities. The following paragraphs set out certain procedures unique to specific classes of securities.

### 6.2.2 Fixed Maturity Securities Issued by Government Entities

For most debt securities issued by government entities the Company obtains fair value information from independent third-party valuation service providers, as limited quoted prices in active markets are available for debt securities issued by government entities. The fair values received from these valuation service providers may be based on a market approach using matrix pricing, which considers a security's relationship to other securities for which a quoted price in an active market may be available, or alternatively based on an income approach which uses valuation techniques to convert future cash flows to a single present value amount.

### 6.2.3 Fixed Maturity Securities Issued by Corporate Entities

For most debt securities issued by corporate entities, the Company obtains fair value information from third-party valuation service providers. For certain corporate debt securities, the Company obtains fair value information from brokers.

### 6.2.4 RMBS/CMBS/CDOs and Other ABS

Third-party valuation service providers also provide fair value information for the majority of the Company's investments in RMBS, CMBS, CDOs and other ABS. Where pricing is not available from valuation service providers, the Company obtains fair value information from brokers. Broker prices may be based on an income approach, which converts expected future cash flows to a single present value amount, with specific consideration of inputs relevant to structured securities, including ratings, collateral types, geographic concentrations, underlying loan vintages, loan delinquencies, and weighted average coupons and maturities. Broker prices may also be based on a market approach that considers recent transactions involving identical or similar securities. When the volume or level of market activity for an investment in RMBS, CMBS, CDOs or other ABS is limited, certain inputs used to determine fair value may not be observable in the market.

#### 6.2.5 Equity Securities

Equity securities held by the Company relate to investments in real estate investment funds and private equity funds and these are held at fair value.

#### 6.2.6 Short Term Investments

Short Term Investments are held at amortised cost in line with their classification as loans and receivables under IAS 39. Amortised cost is calculated using the effective interest method, which allocates interest income/expense over the relevant period by applying the effective interest rate to the carrying amount of the instrument. The effective interest rate is the rate that exactly discounts estimated future cash payments or receipts through the expected life of the financial instrument to the net carrying amount of the financial instrument. These are classified as Short Term Deposits and are reported within Note 20.1.

Annual Report and Financial Statements 30 November 2021

Notes to the Financial Statements for the year ended 30 November 2021

### 6.2.7 Loans Receivables

The Company holds Loans Receivable at amortised cost in line with their classification as loans and receivables under IAS 39. Amortised cost is calculated using the effective interest method, which allocates interest income/expense over the relevant year by applying the effective interest rate to the carrying amount of the asset. The effective interest rate is the rate that exactly discounts estimated future cash payments or receipts through the expected life of the financial instrument to the net carrying amount of the financial instrument.

At 30 November 2021 the estimated fair value of the Loans Receivable held at amortised cost was £287.1 million (2020: £270.1 million) which represents a £0.6 million (2020: £2.1 million) increase on the carrying amount at that date. The carrying amount of the short term investments measured at amortised cost at 30 November 2021 is deemed to be a reasonable estimate of the fair value at that date.

# 6.3 Analysis by Hierarchy

The following table shows an analysis of financial instruments at fair value by each level within the fair value hierarchy:

At 30 November 2021	Level 1 £'m	Level 2 £'m	Level 3 £'m	Total
Assets:	ŁM	ŁM	£m	£'m
Available-for-sale debt securities:	22			
Fixed maturity securities issued by Government entities	67.7	1,689.1	-	1,756.8
Fixed maturity securities issued by corporate entities	: <u>*</u>	2,555.8	34	2,555.8
CMBS		14.3	0 241	14.3
CDO/ABS	:(⊕)	29.4	() <b>=</b> 3	29.4
Total available-for-sale debt securities (Note 17)	67.7	4,288.6	300	4,356.3
Available-for-sale equity securities				
Equity instruments	1.5		35.3	35.3
Total available-for-sale equity securities (Note 17)			35.3	35.3
Total Assets	67.7	4,288.6	35.3	4,391.6
	Level 1	Level 2	Level 3	Total
At 30 November 2020	£'m	£'m	£'m	£'m
Assets:				
Available-for-sale debt securities:				
Fixed maturity securities issued by Government				
entities	9.0	1,647.1	-	1,656.1
Fixed maturity securities issued by corporate entities		2,507.3	1=1	2,507.3
CMBS	22	32.6	181	32.6
Total available-for-sale debt securities (Note 17)	9.0	4,187.0		4,196.0
Available-for-sale equity securities				
Equity instruments		=	77.0	77.0
Total available-for-sale equity securities (Note 17)	क्रि		77.0	77.0

Annual Report and Financial Statements 30 November 2021

Notes to the Financial Statements for the year ended 30 November 2021

#### 6.4 Transfers Between Hierarchies

#### Transfers of Level 1 and Level 2 Assets and Liabilities

The Company's policy is to record transfers of assets and liabilities between Level 1 and Level 2 at their fair values as of the end of each reporting period, consistent with the date of the determination of fair value. Assets are transferred out of Level 1 when they are no longer transacted with sufficient frequency and volume in an active market. During the year ended 30 November 2021 there was a transfer of £9.2m from Level 1 to Level 2. There were no transfers from Level 1 to Level 2 in the prior year. Conversely, assets are transferred from Level 2 to Level 1 when transaction volume and frequency are indicative of an active market. During the years ended 30 November 2021 and 2020, there were no transfers of assets from Level 2 to Level 1.

### Reconciliation of Movements in Level 3 Financial Investments at Fair Value

A reconciliation of the movements during the year of financial assets measured using inputs not based on observable market data is shown below:

	30 November	30 November
	2021	2020
	£'m	£'m
Fair value at beginning of year (1 December)	77.0	76.7
Additions	3.5	<del>2</del> 1
Disposals	(110.9)	* vs. 900
Total gains and losses recognised in profit and loss for the year	79.3	-
Total gains and losses recognised in other comprehensive income	(13.6)	0.3
Fair value at end of year (30 November)	35.3	77.0

Both observable and unobservable inputs may be used to determine the fair values of positions classified in Level 3 in the tables above. As a result, the net unrealised gains and losses on instruments held at 30 November 2021 and 2020 may include changes in fair value that were attributable to both observable (e.g. changes in market interest rates) and unobservable inputs (e.g. changes in unobservable long-dated volatilities). During the years ended 30 November 2021 and 2020, there were no transfers from Level 1 or Level 2 to Level 3 or from Level 3 to Level 1 or Level 2.

#### Transfers of Level 3 Assets and Liabilities

The Company's policy is to transfer assets and liabilities into Level 3 when a significant input cannot be corroborated with market observable data. This may include circumstances in which market activity has dramatically decreased and transparency to underlying inputs cannot be observed, current prices are not available and substantial price variances in quotations among market participants exist. Assets are transferred out of Level 3 when circumstances change such that significant inputs can be corroborated with market observable data. This may be due to a significant increase in market activity for the asset, a specific event, one or more significant input(s) becoming observable, or when a long-term interest rate significant to a valuation becomes short-term and thus observable. There have not been any transfers in the year (refer to table above).

### 6.5 Sensitivity to Changes in Unobservable Inputs

The Company considers unobservable inputs to be those for which market data is not available and that are developed using the best information available to the Company about the assumptions that market participants would use when pricing the asset or liability. Relevant inputs vary depending on the nature of the instrument being measured at fair value. Sensitivity analysis is performed on the significant unobservable inputs and their impact on the fair value measurements. The effect of a change in a particular assumption in our sensitivity analysis is considered independently of changes in any other assumptions. In practice, simultaneous changes in assumptions may not always have a linear effect on the inputs. Inter-relationships may also exist between observable and unobservable inputs.

Annual Report and Financial Statements 30 November 2021

Notes to the Financial Statements for the year ended 30 November 2021

# **7 EXCHANGE RATES**

The Company has operations reported in US dollars ("USD"). The results during the year have been translated into pound sterling at the average rate for the year and their assets and liabilities at the closing rate for the year. The USD rates are set out below:

			2021	2020
USD		#		
Average rate (GBP 1 equals)	25		\$1.346	\$1.320
Closing rate (GBP 1 equals)			\$1.328	\$1,335

### **Currency Sensitivity Analysis**

The Company performs a sensitivity analysis on its main currencies held by applying a +10/-10 percent impact. The results of this analysis are shown below:

#### As At 30 November 2021

	USD	GBP	EUR	Other	Total
	£'m	£'m	£'m	£'m	£'m
Total equity by currency	949.9	914.9	103.2	(70.6)	1,897.4

10% increase	10% increase	10% decrease	10% decrease
in GBP / USD	in GBP / EUR	in GBP / USD	in GBP / EUR
rate	rate	rate	rate
€'m	€'m	€'m	€'m
(85.8)	(9.5)	104.9	11.6

#### As At 30 November 2020

	USD	GBP	EUR	Other	Total
	£'m	£'m	£'m	£'m	£'m
Total equity by currency	820.3	1,010.2	46.1	(48.6)	1,828.0

10% increase	10% decrease	10% decrease
in GBP / EUR	in GBP / USD	in GBP / EUR
rate	rate	rate
€'m	€'m	€'m
(4.4)	90.6	5.4
	in GBP / EUR rate €'m	€'m €'m

# American International Group UK Limited Annual Report and Financial Statements 30 November 2021

Notes to the Financial Statements for the year ended 30 November 2021

# **8 ANALYSIS OF TECHNICAL ACCOUNT**

Ya.	Accident and Health	Motor (Third Party Liability)	Motor (Other Classes)	Marine, Aviation and Transport	Fire and Other Damage to Property	Third Party Liability	Credit and Suretyship	Assistance Mi	scellaneous	Total
For the year ended 30 November 2021	£'m	£'m	£'m	£'m	£'m	£'m	£'m	£'m	£'m	£'m
Gross - Direct Business	100.8	71.0	6.5	206.7	534.9	741.3	39.5	3.2	31.1	1,735.0
Gross - Reinsurance accepted	2.5	6.6	0.0	121.8	486.2	88.2	0.2		4.6	710.4
Total Gross Premiums Written	103.3	77.6	6.5	328.5	1,021.1	829.5	39.7	3.5	35.7	2,445.4
Gross premiums earned	97.2	79.6	6.6	313.6	991.5	749.8	40.3	6,5	40.8	2,325.9
Gross claims incurred	(30.6)	(96.3)	(5.0)	(149.5)	(593.3)	(535.3)	(2.5)	4.2	(13.9)	(1,422.2)
Gross operating expenses	(32.7)	(14.3)	(3.0)	(61.5)	(206.7)	(166.1)			(11.0)	(499.1)
Reinsurance balance	(10.4)	54.5	0.5	(90.4)	(227.6)	(63.2)			(4.8)	(369.4)
Net technical account balance before allocated investment return	23.5	23.5	(0.9)	12.2	(36.1)	(14.8)	10.3	6.4	11.1	35.2
Allocated investment return transferred from the non-technical account										178,1
Balance on technical account for general business										213.3

	Accident and Health	Motor (Third Party Liability)	Motor (Other Classes)	Aviation	Fire and Other Damage to Property	Third Party Liability			Miscellane ous	Total
For the year ended 30 November 2020	£'m	£'m	£'m	£'m	£'m	£'m	£'m	£'m	£m	£'m
Gross - Direct Business	93,9	80.2	6.7	199.3	490.9	623.7	40.8	11.3	36.7	1,583,5
Gross - Reinsurance accepted	1.8	7.4		152.1	416.7	81.4	1.0	0.3	5.5	666.2
Total Gross Premiums Written	95.7	87.6	6.7	351.4	907.6	705.1	41.8	11.6	42.2	2,249.7
Gross premiums earned	99.0	98.0	6.4	351.6	868.6	702.2	46.8	8.5	39.5	2,220.6
Gross claims incurred	(75.9)	(140.2)	(4.8)	(203.5)	(177.0)	(611.4)	(38.5)	(23.3)	(31.3)	(1,305.9)
Gross operating expenses	(34.1)	(23.5)	(1.8)	(74.9)	(130.6)	(143.4)	(17.9)	(4.7)	(9.0)	(439.9)
Reinsurance balance	8.6	41.4	0.0	(53.5)	(541.6)	(52.6)	(19.7)	2.3	2.4	(612.7)
Net technical account balance before allocated investment return	(2.4)	(24.3)	(0.2)	19.7	19.4	(105.2)	(29.3)	(17.2)	1.6	(137.9)
Allocated investment return transferred from the non-technical account										113.3
Balance on technical account for general business										(24.6)

# 9 NET OPERATING EXPENSES

# 9.1 Acquisition Costs

	30 November	30 November
	2021	2020
	£'m	£'m
Commissions	304.2	261.0
Other Acquisitions Costs	90.7	84.4
	394.9	345.4

Annual Report and Financial Statements 30 November 2021

Notes to the Financial Statements for the year ended 30 November 2021

# 9.2 Change in Deferred Acquisition Costs

	30 Novemb	er 2021	30 November 2020		
	Gross	Net	Gross	Net	
	£'m	£'m	£'m	£'m	
Opening balance	145.9	89.1	138.7	78.0	
Movement in the year	9.0	(15.1)	7.2	11.1	
Closing balance	154.9	74.0	145.9	89.1	

# 9.3 Administrative Expenses

	30 November	30 November
	2021	2020
	£'m	£'m
Staff costs	104.5	109.4
Professional fees	13.6	11.1
Premises	9.5	9.9
Depreciation and amortisation	10.9	12.2
Travel	0.3	1.1
П	5.9	2.6
Audit fee	1.7	1.8
Other expenses	(33.2)	(42.5)
	113.2	105.6

The Other Expenses includes a reallocation of some of the administrative expenses to Other Acquisition Costs and Unallocated Loss Adjusted Expenses.

# 10 INCOME FROM OTHER INVESTMENTS

# 10.1 Income Analysis

41	30 November 2021	30 November 2020
	 £'m	£'m
Interest income from debt securities:		
Available-for-sale financial assets	101.7	107.1
Interest income:		
From loans and receivables	4.0	5.4
From cash and cash equivalents	0.3	1.1
	106.0	113.6

# 10.2 Allocated Investment Return Transferred to the General Business Technical Account

The Company makes a reallocation of the total investment return on investments less related expenses from the non-technical account to the technical account to reflect the fact that these investments are wholly held to support our general insurance technical provisions and associated equity.

Annual Report and Financial Statements 30 November 2021

Notes to the Financial Statements for the year ended 30 November 2021

	30 November	30 November
	2021	2020
	£'m	£'m
Investment income	200.8	131.1
Investment expenses and charges	(22.7)	(17.8)
Allocated investment return transferred to the general	178.1	113.3
business technical account	170.1	115.5

The Company made this change in the 2020 Financial Statements to better reflect how its investment portfolio supports the general insurance business which we believe now provides more accurate information to the users of these financial statements.

# 11 OTHER INCOME

				30 November	30 N	ovember
				2021		2020
				£'m		£'m
Rental income from property	(2)			0.2		0.2
Policy fee income				7.9	io.	8.1
Net foreign exchange gains				6.7		10.2
		5		14.8		18.5

# 12 TAX ON PROFIT ON ORDINARY ACTIVITIES

# 12.1 Analysis of tax charge in the year

		30 November	30 November
		2021	2020
		£'m	£'m
Current tax:			
For the current year		25.6	3€6
Adjustments in respect of previous years		3.3	3.5
Total current tax		28.9	3.5
Deferred tax:			
Effect of taxation treatment of technical reserves		(3.7)	(3.7)
Capital allowances lower than/(in excess of) depreciation	1	(0.6)	0.6
Net operating losses		23.0	0.8
Effect of taxation treatment for pension		0.1	-
Effect of changes in tax rate		8.4	(0.5)
Share based payments		-	1.4
Adjustments in respect of previous years		5.1	(0.4)
Total deferred tax charge		32.3	(1.8)
Income tax expense for the year		61.2	1.7

Annual Report and Financial Statements 30 November 2021

Notes to the Financial Statements for the year ended 30 November 2021

# 12.2 Analysis of factors affecting the tax charge for the year

The tax assessed for the year is higher than (2020: higher than) the standard rate of corporation tax for the UK. The differences are explained below:

	30 November	30 November
	2021	2020
	£'m	£'m
Profit/(Loss) on ordinary activities before tax	228.2	(6.1)
Profit/(Loss) on ordinary activities before tax multiplied by standard		
rate of corporation tax in the UK of 19% (2020: 19%)	43.4	(1.2)
Effects of:		, ,
Expenses not deductible for tax purposes	1.1	0.2
Effect of tax rate differences	8.4	(0.5)
Adjustments in respect of previous years	8.3	3.2
Tax charge for the year	61.2	1.7

Changes to the main UK Corporation tax rate were substantially enacted as part of the Finance Act 2021, including an increase of the main rate from 19% to 25% with effect from 1 April 2023. Deferred tax is recognised at the rate which is expected to apply upon realisation/unwinding. Save for the Company's trading losses which are expected to be utilised prior to 1 April 2023 (and thus recognised at 19%), all other balances are recognised at 25%.

12.3 Tax charge to other comprehensive income

8	30 November	30 November
	2021	2020
	£'m	£'m
Current tax:	(5.7)	(5.0)
Total current tax	(5.7)	(5.0)
Deferred tax:		
Items that may be reclassified subsequently to profit and loss	8	
In respect of fair value movements on financial assets	(27.2)	8.3
Total deferred tax	(27.2)	8.3
Tax charge to other comprehensive income	(32.9)	3.3

Annual Report and Financial Statements 30 November 2021

Notes to the Financial Statements for the year ended 30 November 2021

# 13 PROFIT FOR THE YEAR

# 13.1 Charges to profit for the year

	30 November	30 November
	2021	2020
	£'m	£'m
Profit for the year is stated after charging:		<u></u> 5
Amortisation of intangible assets (note 14)	3.9	4.5
Depreciation charge for the year (note 15)	7.0	7.6
Operating leases	·	0.3

# 13.2 Auditors' remuneration

	30 November 2021 £'m	30 November 2020 £'m
	I III	T.III
Fees paid to the Company's Auditors and their associates for the audit of the financial statements	1.5	1.6
Fees paid to the Company's Auditors and their associates for other		
services:		
The audit of Company's subsidiaries	0.1	0.1
Audit related assurance services	0.1	0.1
	1.7	1.8

# 13.3 Employee costs

		- 30	November	30 No	ovember
			2021		2020
			£'m		£'m
Wages and salaries			83.6		87.0
Social security costs			10.3		10.9
Post retirement benefits:					
Defined benefit schemes	- 5			3.19	0.5
Defined contribution schemes			7.6		7.6
Termination benefits			3.0		3.4
			104.5		109.4

### 13.4 Staff numbers

The monthly average staff numbers below include staff directly employed within the United Kingdom as well as those employed by other AIG businesses that support the UK business and whose costs appear in the UK cost base.

	30 November	30 November
	2021	2020
	Number	Number
United Kingdom	1,190	1,207

Annual Report and Financial Statements 30 November 2021

Notes to the Financial Statements for the year ended 30 November 2021

### 13.5 Directors' emoluments

	30 November 2021	30 November 2020
	£'m	£'m
Aggregate emoluments:	2.7	2.6
Aggregate value of contributions in respect of money purchase pension scheme	π.	i <del>, e</del> s
Aggregate value of contributions in respect of long term incentive schemes	0.6	0.5
Highest paid director:		
Emoluments of the highest paid director	1.5	1.4
Contributions to money purchase pension scheme of the highest paid director	<u> </u>	12

For both years presented, no directors were members of the defined benefit pension scheme operated by the Company.

# 14 INTANGIBLE ASSETS

		Acquired		
	Software	brands and		
	development	other	Goodwill	Total
51 e	£'m	£'m	£'m	£'m
Cost				
Balance at 1 December 2019	23.6	3.9	-	27.5
Additions	8.5	· ·	<u> </u>	8.5
Transfers in on group restructuring	(0.3)	-	<u> </u>	(0.3)
Disposals	0.3	÷		0.3
Balance at 30 November 2020	32.1	3.9		36.0
Additions	2.9	0.2	3,5	6.6
Transfers in from group	0.5	-	======================================	0.5
Disposals	(0.1)		<u>.</u>	(0.1)
Foreign exchange movements		(0.4)	E	(0.4)
Balance at 30 November 2021	35.4	3.7	3.5	42.6
Americation and impairment				
Amortisation and impairment Balance at 1 December 2019	20.4	1.2		21.6
	0.1	1.2	:50	0.1
Disposals	4.1	0.4	9 <b>.</b> 7%	4.5
Amortisation charge for the year  Balance at 30 November 2020	24.6		5#X.	26.2
Additions		1.6	) <del>-</del> 3	20.2
	0.0	-		0.4
Disposals	0.1	0.4	0.5	0.1
Amortisation charge for the year	3.0	0.4	0.5	3.9
Balance at 30 November 2021	27.7	2.0	0.5	30.2
Carrying amount	Œ.			
At 30 November 2021	7.7	1.7	3.0	12.4
At 30 November 2020	7.5	2.3		9.8

Hospital Plan Insurance Services ("HPIS") administered insurance business within the UK on behalf of the company. As part of the AIG corporate initiative to simplify its legal entity structure, it was agreed that the Company would directly administer the insurance business and the HPIS business was sold to

Company Registration No: 10737370

Page 90 of 109

Annual Report and Financial Statements 30 November 2021

Notes to the Financial Statements for the year ended 30 November 2021

AIGUK on 1 March 2021. A goodwill of £3.5m arose on the acquisition of the business of HPIS and will be amortised over its useful economic life of 5 years. HPIS and its parent HPIS Ltd were placed into liquidation on 10 March 2021 and 11 March 2021 respectively.

The total amortisation charge shown above for £3.9 million can be found within Note 13.1.

# 15 PROPERTY AND EQUIPMENT

The Company's land and buildings are stated at their revalued amounts, representing the fair value at the date of revaluation, less any subsequent depreciation and accumulated impairment losses. The Company's land and buildings in London and Croydon were last valued by CBRE Limited as at 30 November 2019. The valuation methods utilised include the comparable method which compares the subject asset with similar assets for which information is available, and the hard core traditional method, which measures the value of property by an estimate of current market rental value plus any capital costs for fittings. The valuations have been adjusted by taking consideration of interest rates and yield curves observable, as well as implied risk and mitigating factors. Since the last formal valuation, the Company has considered any factors that may have impacted the fair value and determined there are no indicators that suggest any material change in the carrying value.

		Leasehold improvements	
	Land and	and Fixtures	
	buildings	& Fittings	Total
	£'m	£'m	£'m
Cost or valuation			
Balance at 1 December 2019	108.6	42.9	151.5
Transfers in on group restructuring		4.3	4.3
Disposals	-	0.0	-
Movements in fair value	-	0.3	0.3
Balance at 30 November 2020	108.6	47.5	156.1
Additions		1.7	1.7
Disposals		(1.1)	. (1.1)
Adjustment to cost	(12.5)	= : <del>-</del> c	(12.5)
Balance at 30 November 2021	96.1	48.1	144.2
Accumulated depreciation			
Balance at 1 December 2019	12.5	28.0	40.5
Transfers in on group restructuring		0.1	0.1
Charge for the year	3.2	4.4	7.6
Balance at 30 November 2020	15.7	32.5	48.2
Disposals	-	(0.4)	(0.4)
Adjustment to cost	(12.5)		(12.5)
Charge for the year	2.5	4.5	7.0
Balance at 30 November 2021	5.7	36.6	42.3
Carning amount			
Carrying amount At 30 November 2021	90.4	11.5	101.9
At 30 November 2021 At 30 November 2020	92.9	15.0	107.9
At 00 NOVEMBER 2020	92.9	13.0	107.8

Company Registration No: 10737370

Page 91 of 109

Annual Report and Financial Statements 30 November 2021

Notes to the Financial Statements for the year ended 30 November 2021

# 16 INVESTMENT IN GROUP UNDERTAKINGS AND PARTICIPATING INTERESTS

The second secon	2021	2020
	£'m	£'m
At beginning of year (1 December)	19.0	19.1
Transfers in on group restructuring	30	ş.
Disposal	<b>3</b> )	(0.1)
At end of year (30 November)	19.0	19.0
Cost and net book value of investment	19.0	19.0

The Company owns 100% (2020: 100%) of the ordinary share capital of AIG Europe (Services) Limited.

			Proportion of ov	vnership
Subsidiary	Principal activity	Registered office	2021	2020
AIG Europe (Services) Limited	Administrative services	The AIG Building, 58 Fenchurch Street, London EC3M 4AB	100.0%	100.0%

# 17 OTHER FINANCIAL INVESTMENTS

# 17.1 Analysis of fair value

				Unrealised	
		<b>Amortised</b>	Unrealised	losses and	
		cost or cost	gains	impairment	Total
		£'m	£'m	£'m	£'m
At 30 November 2021					
Available-for-sale debt securities:	77				1.0
Government and governmental agencies		1,746.9	18.8	(8.9)	1,756.8
Corporate debt		2,536.5	43.1	(23.8)	2,555.8
CMBS		13.5	8.0	S#:	14.3
CDO/ABS		29.4	-	( <del></del>	29.4
Total debt securities at available-for-sale		4,326.3	62.7	(32.7)	4,356.3
Available-for-sale equity instruments:					
Equity instruments		26.3	9.0	(e	35.3
Total equity securities at available-for-sale	_	26.3	9.0	(4)	35.3
Total debt securities and equity securities		4,352.6	71.7	(32.7)	4,391.6
Loans and Receivables:					
Loan participations		286.5	<del></del> 0	89	286.5
Total loans and receivables at cost		286.5		<b>19</b> 9 €	286.5
Total		4,639.1	71.7	(32.7)	4,678.1

Annual Report and Financial Statements 30 November 2021

Notes to the Financial Statements for the year ended 30 November 2021

			Unrealised	
	Amortised	Unrealised	losses and	
	cost or cost	gains	impairment	Total
	£'m	£'m	£'m	£'m
At 30 November 2020				
Available-for-sale debt securities:				
Government and governmental agencies	1,601.4	55.0	(0.3)	1,656.1
Corporate debt	2,402.4	106.1	(1.2)	2,507.3
CMBS	32.0	1.0	(0.4)	32.6
Total debt securities at available-for-sale	4,035.8	162.1	(1.9)	4,196.0
Available-for-sale equity instruments:				•
Equity instruments	54.2	22.8	8#8	77.0
Total equity securities at available-for-sale	54.2	22.8		77.0
Total debt securities and equity securities	4,090.0	184.9	(1.9)	4,273.0
Loans and Receivables:	- v			
Loan participations	268.0	蔓	-	268.0
Total loans and receivables at cost	268.0		5.8	268.0
Total	4,358.0	184.9	(1.9)	4,541.0

Included in the analysis of fair value of financial investments are tied assets required for regulatory purposes as restricted assets against insurance liabilities. The debt securities pledged as restricted assets are held in separate custodian accounts; however, as substantially all of the risks and rewards of ownership of these investments have been retained by the Company, the investments have not been derecognised. The total amount of debt securities pledged at 30 November 2021 was £330.6 million (2020: £314.7 million).

# 17.2 Impairment of financial investments – evaluating investments for impairment

### Fixed maturity securities

The evaluation of impairment of fixed maturity securities is a two-step process. First, AIG performs an impairment review of the debt security on an instrument-by-instrument basis at each Statement of Financial Position date. The aim of this review is to determine whether there is objective evidence that impairment exists for a fixed maturity security. Secondly, if there is objective evidence of impairment, AIG measures and records the impairment loss in that reporting year. A fixed maturity security is impaired and impairment losses are recognised at the Statement of Financial Position date only if there is objective evidence of impairment as a result of a past event that occurred subsequent to the initial recognition of the asset.

It may not always be possible to identify a single, discrete event that causes an impairment. Rather, the combined effect of several events may cause an impairment. The loss event must have a reliably measurable effect on the present value of estimated future cash flows and be supported by current observable data. Losses expected as a result of future events (as opposed to past events), no matter how likely, are not recognised. That is, the impairment model for fixed maturity income securities is based on the "incurred loss" model and not on an "expected loss" model.

Objective evidence includes observable data that comes to AIG's attention as the holder of the security. Indicators that a fixed maturity security is impaired include:

- Significant financial difficulty of the issuer or obligor;
- A breach of contract, such as a default or delinquency in interest or principal payments;
- A lender, for economic or legal reasons relating to the issuer's financial difficulty, granting to the issuer a concession that the lender would not otherwise consider;

Annual Report and Financial Statements 30 November 2021

Notes to the Financial Statements for the year ended 30 November 2021

- It becoming probable that the issuer will enter bankruptcy or other financial reorganisation;
- The disappearance of an active market for that security because of financial difficulties;
- Changes in the issuer's financial environment evidenced by changes in factors such as liquidity;
- Worsening credit rating, profitability, cash flow, debt/equity ratio and level of dividend payment;
- Length of time fair value has been below cost; and
- Subsequent sales of similar securities at a loss.

The disappearance of an active market or the downgrade of an entity's credit rating is not in itself evidence of impairment, although it may be evidence of impairment when considered with other information.

For available for sale fixed maturity securities, if there is objective evidence that an impairment loss on the security has been incurred and a decline in the fair value of an AFS security has been recognised in OCI, the cumulative loss that has been recognised in OCI is be reclassified to profit or loss (i.e. realised capital gains and losses). The cumulative loss is the difference between the amortised cost and the current fair value of the security, less any impairment loss on the security previously recognised in profit or loss (i.e. realised capital gains and losses).

# **18 REINSURERS SHARE OF TECHNICAL PROVISIONS**

In the ordinary course of business, the Company places reinsurance with affiliated and unaffiliated reinsurance and insurance companies in order to manage ongoing risk exposures. A variety of traditional reinsurance products are used in connection with the Company's risk management strategy. These products include excess of loss treaties which are designed to limit exposure to potentially substantial losses, and quota share treaties which cover specific lines of business. Facultative reinsurance is also used to manage large policy specific individual risk exposures. The Company utilises catastrophe reinsurance treaties to manage its exposure to losses resulting from natural catastrophes and other events which may result in significant losses.

Ceded premiums for prospective reinsurance contracts are considered prepaid insurance premiums and are recognised as a reduction of premiums earned over the contract period, which approximates the period of risk over which insurance protection is provided, in proportion to the coverage received. Amounts recoverable from reinsurers are estimated in a manner consistent with the loss reserves associated with the reinsurance and presented as a component of reinsurance assets.

	30 November	30 November
(#)	2021	2020
	£'m	£'m
Reinsurers' share of provisions for claims	41	
Claims reported	812.8	757.1
Claims incurred but not reported	843.2	778.9
Loss adjustment expenses	24.6	27.8
Total	1,680.6	1,563.8
Reinsurers' share of unearned premiums	474.5	408.7
Total reinsurance assets	2,155.1	1,972.5
	ia ia	
Amounts to be settled within one year	578.9	529.0
Amounts to be settled after one year	1,576.2	1,443.5
Total	2,155.1	1,972.5

Annual Report and Financial Statements 30 November 2021

Notes to the Financial Statements for the year ended 30 November 2021

# 19 OTHER DEBTORS - INCLUDING INSURANCE RECEIVABLES

	30 November	30 November
	2021	2020
	£'m	£'m
Debtors arising out of direct insurance operations:		
Due from policyholders	828.3	718.0
Due from related parties	61.0	27.5
	889.3	745.5
Debtors arising out of reinsurance operations		
Due from policyholders	79.6	28.7
Due from related parties	136.3	110.0
	215.9	138.7
Other debtors:		
Other	(9.8)	16.9
Other - due from related parties	84.1	34.2
	74.3	51.1
Total debtors	1,179.5	935.3
Amounts to be settled within one year	1,145.3	915.5
Amounts to be settled after one year	34.2	19.8
	1,179.5	935.3

# **20 OTHER ASSETS**

# 20.1 Cash at bank and in-hand

	30 November	30 November	
	2021	2020	
	£'m	£'m	
Cash at bank	187.0	187.4	
Short term deposits	6.3	10.6	
	193.3	198.0	

The effective interest rate on short-term deposits with credit institutions was 4.24% (2020: 0.30%) and has an average maturity of 18.1 days (2020: 13.6 days).

### 20.2 Other

	30 November	30 November
	2021	2020
<u> </u>	£'m	£'m
Amounts due from Brokers on investments	281.1	5.7
Third Party Claims Advances	38.7	46.7
Pension asset (note 20.3)	32.0	29.0
Other Assets	9.8	3.7
	361.6	85.1

The Amounts due from Brokers on Investments has been driven by an open receivable relating to a duration shortening USD trade which transacted at the year end.

Annual Report and Financial Statements 30 November 2021

Notes to the Financial Statements for the year ended 30 November 2021

#### 20.3 Pension asset

The Company operates two pension plans in association with other group companies operating in the UK, a defined benefit plan (The AIG Pension Plan) and a defined contribution plan (The AIG Retirement Savings Plan). New entrants join The AIG Retirement Savings Plan, as the AIG Pension Plan is closed to new employees and future accrual. The pension plans are administered by an external administrator, with trustees comprising representatives of the employer, staff and pensioner members. The assets are held under a self-administered Trust Fund and are separate from the Company's assets.

The AIG Pension Plan (hereafter referred to as "the UK Plan"), is a group plan for UK based employees. The plan closed to future accrual on 31 October 2012. Since that date the service cost payable by the Company has been limited to the administration expenses for the UK Plan only. For the year-end 30 November 2021, administration expenses are reported as a separate line item in the pension expense. The Company paid administration expenses and deficit contributions of £0.4 million (2020: £0.4 million). A link to salary has been maintained for active members of the UK Plan at the closure. All active employees accrue benefits on a defined contribution basis in The AIG Retirement Savings Plan.

The UK Plan provides a pension at retirement based on salary and service. It is governed by Trustees and a Trust Deed and Rules. The Pensions Regulator in the UK sets out additional requirements which Trustees and the Company must comply with including funding requirements and reporting. Fluctuations in interest rates, investment returns and inflation as well as member longevity present risks to the Company in the future.

The last formal funding valuation for the UK Plan was carried out as at 5 April 2019. A roll-forward valuation was performed at 30 November 2021 which showed a surplus of assets over liabilities at that time of £32 million. The Company also makes payments to the Plan of £36.5k each month in respect of administration expenses.

The investment strategy is set by the Trustees in consultation with the Company.

The following disclosures are presented in accordance with FRS 102.

#### **Membership Details**

30 November 2021		30 November 2020		
Membership details and plan position	Number of Members	£'m	Number of Members	£'m
Active members	19	(14.4)	19	(13.6)
Deferred members	280	(61.2)	280	(63.1)
Pensioners	329	(77.0)	329	(73.1)
	628	(152.6)	628	(149.8)
Plan assets	545	184.6		178.8
Net asset - funded pension plan		32.0	ic .	29.0

#### Movement in the Plan

The following table discloses the movement in the pension plan-

Annual Report and Financial Statements 30 November 2021

Notes to the Financial Statements for the year ended 30 November 2021

	Plan liabilities	Plan assets	Net asset
Movement in the UK plan	£'m	£'m	£'m
Net asset at 1 December 2019	(144.8)	170.4	25.6
Transfers in on group restructuring	(0.4)	2	(0.4)
Interest expense on plan liabilities	(2.8)	=	(2.8)
Benefits paid	4.7	(4.7)	¥0
Settlement payments		2	•
Effect of changes in assumptions	(10.3)	2	(10.3)
Effect of experience adjustments	3.8	€	3.8
Interest income on plan assets	A. 8 .	3.3	3.3
Employer contributions	× æ	0.4	0.4
Administrative expenses	. <del></del>	(0.6)	(0.6)
Return on plan assets		10.0	10.0
Net asset at 30 November 2020	(149.8)	178.8	29.0
Gain on plan changes	-	*	5 <b>4</b> (0
Interest expense on plan liabilities	(2.3)	- +	(2.3)
Benefits paid	7.3	(7.3)	\$ <u>#</u> \$
Effect of changes in assumptions	(7.4)	3 <b>≟</b> 2	(7.4)
Effect of experience adjustments	(0.4)		(0.4)
Interest income on plan assets		2.8	2.8
Employer contributions	(A)	0.3	0.3
Administrative expenses	<u>(2)</u>	(0.4)	(0.4)
Return on plan assets		10.4	10.4
Net asset at 30 November 2021	(152.6)	184.6	32.0

### **Actuarial Assumptions**

Liabilities have been determined using the projected unit credit method to discount the best estimate of future cash flows to be paid out of the plan. This takes into consideration the accrued benefits at the date of valuation of the plan and makes an allowance for projected future earnings (where applicable). The calculation of the plan liabilities is dependent upon a number of actuarial assumptions and changes in these assumptions can materially affect the measurement of the pension obligations.

#### **Valuations and Assumptions**

The valuations calculated for the purposes of FRS 102 have been based upon the most recent full actuarial valuation, updated in accordance with the requirements of FRS 102 to determine the liabilities and assets of the plan at 30 November 2021 and 2020.

The main actuarial assumptions that have a material impact on the valuation of the scheme liabilities under FRS 102 are (per annum):

,	30 November 2021	30 November 2020
Actuarial assumptions	%	%
Pensionable salary increases	2.25%	2.25%
Pension increases	3.00%	3.00%
Inflation rate	RPI: 3.00%	RPI: 3.00%
initation rate .	CPI: 2.25%	CPI: 2.25%
Discount rate	1.56%	1.56%
Mortality assumption	99% Males S3PA Light Tables / 85% Females Middle Tables S3PA CMI projections (2018 model) converging to long term rate of 1.75% p.a. for Males and 1.5% p.a. for Females (Sk = 7.5)	99% Males S3PA Light Tables / 85% Females S3PA Middle Tables with CMI projections (2018 model) converging to long term rate of 1.75% p.a. for Males and 1.5% p.a. for Females (Sk = 7.5)

### Mortality

The following table shows the average life expectancy at 30 November 2021 and 2020:

Annual Report and Financial Statements 30 November 2021

Notes to the Financial Statements for the year ended 30 November 2021

	30 November	30 No	ovember
	2021		2020
Mortality table	Years		Years
Life expectancy/pension duration at age 65 of a male me	mber		
Retiring today ·	23.9		23.9
Retiring in 25 years	26.3		26.3
Life expectancy/pension duration at age 65 of a female m	nember		
Retiring today	25.3		25.3
Retiring in 25 years	27.5		27.5

### **Sensitivity to Key Assumptions**

The discount rate and mortality are the two assumptions that have the most significant impact on the value of the plan's liabilities. In addition, the sensitivity to the inflation assumption has also been considered. The following table sets out the increase/(decrease) in plan liabilities for movements in these assumptions as at the year end.

	30 November	30 November
	2021	2020
Sensitivity table	£'m	£'m
Defined benefit obligation	149.8	149.8
Discount rate		
0.25% increase	146.4	143.6
0.25% decrease	159.3	156.4
Inflation rate		
0.25% increase	157.5	154.5
0.25% decrease	148.0	145.3
Member age assumed to be one year younger than actual age	158.3	155.1

Each sensitivity analysis considers the change in one assumption at a time leaving the other assumptions unchanged. This approach shows the isolated effect of changing one individual assumption but does not take into account that some assumptions are related, except for the inflation assumption which has a knock-on impact on pension increases. The method used to carry out the sensitivity analysis is the same as in the prior year.

### Pension Credit/(Charge)

30 November	30 November
2021	2020
£'m	£'m
-	0.4
2.3	2.8
(2.8)	(3.3)
(0.5)	(0.1)
0.4	0.6
(0.1)	0.5
	2021 £'m - 2.3 (2.8) (0.5) 0.4

	30 November	30 November
Analysis of amounts credited to/(charged to) Other Comprehensive	2021	2020
Income	£'m	£'m
Actual return on those assets	10.4	10.0
Effect of experience adjustments	(0.4)	3.8
Effect of changes in assumptions	(7.4)	(10.3)
Total pension credit/(charge)	2.6	3.5

Annual Report and Financial Statements 30 November 2021

Notes to the Financial Statements for the year ended 30 November 2021

For the year ended 30 November 2021, expected employer contributions into the plan are £0.4 million.

#### **Plan Assets**

The assets of the plan are held separately from those of the Company, being invested with external investment managers, to meet long term pension liabilities of past and present members. The investment managers make investment decisions based on guidelines laid down by the Trustees/Board (as applicable).

The following table provides an analysis of the fair value and composition of the plan assets:

		30 November	30 November
		2021	2020
Plan assets - quoted	Þ	£'m	£'m
Debt securities		143.9	150.2
Equity instruments		39.3	23.2
Cash and cash equivalents	2	1.4	3.6
Real estate			1.8
Total		184.6	178.8

# 21 CAPITAL AND RESERVES

# 21.1 Called up share capital and share premium

		<ul> <li>Share capital</li> </ul>	Share premium
Ordinary shares at £1 each	Number	£'m	£'m
At 1 December 2019	15,319,873	15.3	1,063.7
Transfer in on group restructuring		:00	
At 30 November 2020	15,319,873	15.3	1,063.7
Shares issued in year		:=0:	
At 30 November 2021	15,319,873	15.3	1,063.7

The Company has issued and allotted 15,319,873 fully paid ordinary shares of £1 each. There is a single class of ordinary shares. There are no restrictions on the distribution of dividends and the repayment of capital.

### 21.2 Other reserves

Other Reserves	Currency translation reserve £'m	AFS fair value reserve £'m	Other £'m	Total other reserves
At 1 December 2019				£'m
	(17.3)	92.5	(7.9)	67.3
Fair value gains and losses	147	61.9	-	61.9
Foreign exchange movements	(26.3)	*		(26.3)
Other Reserves	-	· .	(16.8)	(16.8)
At 30 November 2020	(43.6)	154.4	(24.7)	86.1
Fair value gains and losses	₹.	(102.7)	÷	(102.7)
Foreign exchange movements	5.4		9	5.4
Other Reserves	*	#	(5.5)	(5.5)
At 30 November 2021	(38.2)	51.7	(30.2)	(16.7)

Annual Report and Financial Statements 30 November 2021

Notes to the Financial Statements for the year ended 30 November 2021

Currency translation reserve relates to foreign exchange gains and losses, and associated tax, arising from translation of the Company's Lexington business division results and financial position from its functional currency of US dollar to the Company's presentational currency of GBP.

AFS Fair Value Reserve includes mark-to-market valuation gains and losses on available for sale investments and associated tax.

Other reserves relates to the other comprehensive income and associated tax not reported in other reserve categories (and excluding actuarial gains and losses on defined benefit schemes). This includes return of capital contributions relating to equity-settled share-based payment awards issued by AIG Inc. This is a separate transaction to the initial share-based payment award which is recorded within Retained Earnings

### 21.3 Profit and loss account

	£'m
At 1 December 2019	663.1
Loss for the year	(7.8)
Other comprehensive income	3.5
Equity settled share based payment schemes	4.1
At 30 November 2020	662.9
Profit for the year	167.0
Other comprehensive income	2.6
Equity settled share based payment schemes	2.6
At 30 November 2021	835.1

### 22 TECHNICAL PROVISIONS

The Company establishes claim reserves, which are estimates of future payments of reported and unreported claims and claim adjustment expenses, with respect to insured events that have occurred. Reserving is a complex process dealing with uncertainty, requiring the use of informed estimates and judgements. Any changes in estimates or judgements are reflected in the results of operations in the year in which estimates and judgements are changed.

Significant delays may occur in the notification and settlement of claims, and a substantial measure of experience and judgement is involved in assessing outstanding liabilities, the ultimate cost of which cannot be known with certainty as of the financial position date. The reserves for claims and claims adjustment expenses are determined on the basis of information currently available; however, it is inherent in the nature of the business written that the ultimate liabilities may vary as a result of subsequent developments.

Annual Report and Financial Statements 30 November 2021

Notes to the Financial Statements for the year ended 30 November 2021

# 22.1 Analysis of technical provisions

An analysis of the gross and net provisions is shown below:

	30 November	30 November
	2021	2020
Gross basis	£'m	£'m
Claims reported	1,982.8	1,990.4
Claims incurred but not reported (IBNR)	2,619.1	2,343.8
Loss adjustment expenses	92.8	93.3
Claims outstanding including IBNR and LAE	4,694.7	4,427.5
Unearned premiums	1,200.3	1,082.2
Gross basis	5,895.0	5,509.7
1 12 3		
Recoverable from reinsurers		
Claims reported	812.8	757.1
Claims incurred but not reported (IBNR)	843.2	778.9
Loss adjustment expenses	24.6	27.8
Claims outstanding including IBNR and LAE	1,680.6	1,563.8
Unearned premiums	474.5	408.7
Recoverable from reinsurers	2,155.1	1,972.5
Net basis		
Claims reported	1,170.0	1,233.3
Claims incurred but not reported (IBNR)	1,775.9	1,564.9
Loss adjustment expenses	68.2	65.5
Claims outstanding including IBNR and LAE	3,014.1	2,863.7
Unearned premiums	725.8	673.5
Net basis	3,739.9	3,537.2

Included within claims incurred but not reported (IBNR) above is £68 million (2020: £62 million) of unallocated loss adjustment expenses.

Outstanding claims provisions based on undiscounted estimates of future claims payments totalling £190.0 million (2020: 190.3 million) are subject to discounting under AIG policy. Discount rates of 3.5% (2020: 3.5%) for Periodical Payment Orders and 1.2% (2020: 1.5%) on Future Policy Benefits were applied in 2021 resulting in discounted reserves of £84.1 million (2020: 91.9 million).

Annual Report and Financial Statements 30 November 2021

Notes to the Financial Statements for the year ended 30 November 2021

# 22.2 Movements in technical provisions – claims

Gross £'m 4,427.5 (1,156.1) 1,121.2 301.0 1.1 4,694.7	Reinsurance £'m (1,563.8) 473.0 (470.1) (115.9) (3.8)	Net £'m 2,863.7 (683.1) 651.1 185.1
4,427.5 (1,156.1) 1,121.2 301.0 1.1	(1,563.8) 473.0 (470.1) (115.9)	2,863.7 (683.1) 651.1
(1,156.1) 1,121.2 301.0 1.1	(470.1) (115.9)	(683.1) 651.1
1,121.2 301.0 1.1	(470.1) (115.9)	
301.0 1.1	(115.9)	
301.0 1.1	(115.9)	
1.1	` ,	185.1
	(3.8)	
4.694.7	(0.0)	(2.7)
.,	(1,680.6)	3,014.1
2,075.6	(837.4)	1,238.2
2,619.1	(843.2)	1,775.9
4,694.7	(1,680.6)	3,014.1
	v	2
Gross	Reinsurance	Net
£'m	£'m	£'m
4,572.3	(1,805.8)	2,766.5
		ii ii
		- 4
(1,446.4)	546.1	(900.3)
1,398.3	(534.7)	863.6
(92.4)	243.0	150.6
(4.3)	(12.4)	(16.7)
4,427.5	(1,563.8)	2,863.7
	(784.9)	1,298.8
2,083.7	, /	
2,083.7 2,343.8	(778.9)	1,564.9
	4,572.3 (1,446.4) 1,398.3 (92.4) (4.3) 4,427.5	4,572.3       (1,805.8)         (1,446.4)       546.1         1,398.3       (534.7)         (92.4)       243.0         (4.3)       (12.4)         4,427.5       (1,563.8)

# 22.3 Claims Reserve by Line of Business

	Accident and Health	Motor (Third Party Liability)	Motor (Other Classes)	Marine, Aviation and Transport	Fire and Other Damage to Property	Third Party Liability	Credit and Suretyship	Assistance	Miscellaneous	Total
	£'m	£'m	£'m	£'m	£'m	£'m	£'m	£'m	£'m	£'m
2021 Claims Reserve (Gross)	71.3	231.6	9.1	533.1	824.6	2,880.1	83.1	1.2	60-6	4,694.7
2021 Claims Reserve	64.3	106.6	7.4	301.9	360.2	2,083.2	29,9	8.0	59.8	3,014.1
2020 Claims Reserve (Gross)	82.0	299.3	7.8	549.7	704.2	2,612.8	96.1	6.7	68.9	4,427.5
2020 Claims Reserve	73.3	177.7	6.5	311.3	318.3	1,878.2	36.8	4.8	56.8	2,863.7

Annual Report and Financial Statements 30 November 2021

Notes to the Financial Statements for the year ended 30 November 2021

# 22.4 Claims Reserve by Risk Location

	30 November 2021	30 November 2020
~	£'m	£'m
United Kingdom	2,063.2	1,894.8
United States of America	594.1	570.0
Other	356.8	398.9
92	3,014.1	2,863.7

# 22.5 Sensitivity Analysis

Although AlGUK takes all reasonable steps to ensure that it has appropriate information regarding its claim exposures, given the uncertainty in establishing claims provisions, it is likely that the final outcome will be different from the original liability established.

Claims provision is made for the full cost of settling outstanding claims at the balance sheet date, including claims incurred but not yet reported at that date, net of salvage and subrogation recoveries. Outstanding claims provisions are not discounted for the time value of money except for claims to be settled by Periodical Payment Orders (PPOs) established under the UK Courts Act 2003 and Future Policy Benefits relating to long-duration contracts.

The ultimate process by which the actual carried reserves are determined takes into account both the actuarial point estimate and numerous other internal and external factors such as claims initiatives and economic conditions. Sensitivity analysis is conducted so that senior management understand the key areas of uncertainties which could potentially lead to the final actual outcome being materially different. Sensitivity testing, alongside scenario testing and stress testing, is performed regularly as part of a continuing exercise of examining and reviewing the materiality and importance of our data, methods, assumptions, and expert judgements. Deterministic analyses are used to measure statistical variances from best estimate assumptions including, but not limited to:

- Business volumes
- General operating expenses
- Gross and RI commissions
- Gross and RI premium rates
- Speed of claims payments
- Claims inflation
- Large loss frequency
- Multi-line events
- Man-made and natural catastrophes
- Prior year reserve development
- Reinsurance recoveries

To monitor the sensitivities on AIGUK's risk profile, profitability and capital adequacy, AIGUK performs a range of tests on both a UK GAAP and Solvency II basis.

#### **Emerging Risks**

In addition, AIGUK also monitors external developments or trends that have the potential to materially impact the performance of AIG businesses, operations and/or investments at scale. The sources of these can be political, regulatory, social, economic, financial, environmental, and technological, among others. Current emerging risks include:

• Climate Change - Climate change continues to challenge the business in 2021. Given the requirements of the Paris agreement are now increasingly enshrined in national law - to reach 'net-zero'

Company Registration No: 10737370 Page 103 of 109

Annual Report and Financial Statements 30 November 2021

Notes to the Financial Statements for the year ended 30 November 2021

emissions by 2050 - this may present significant challenges for several sectors (including energy production and distribution, manufacturing, transport, construction and agriculture) to pivot their operations to achieve the required low carbon emissions.

- Inflation AIGUK has a significant exposure to long term future inflation, through its long tail lines of business and PPOs. The average duration of our liabilities has been extending in recent years, with more than 30% of claims taking more than 5 years to finalise (mainly from financial, casualty and PPO lines).
- Pandemic The outbreak of Covid-19, that began in China in late 2019 was declared a global pandemic by the WHO on 11 March 2020. The Covid-19 pandemic has had a material impact on both underwriting and investments (particularly investment volatility). On the economic front, even the more optimistic forecasts only see UK GDP return to Q4 2019 levels at the end of this year, leaving a two-year growth pause and a very significant gap in government finances to be remedied, at a time of rising inflation pressures and ongoing economic re-structuring.
- Cyber Cyber insurance has increasingly been in the headlines in 2021, driven by high profile and frequent ransomware attacks, accelerating pricing (aided by an increase in demand and pullback in capacity), continued scrutiny from a variety of sources (including regulators, legislators, and Boards), and more. All of which have contributed to Cyber becoming one of the fastest growing lines of business in the industry.
- Social Unrest Recent years have seen an increase in civil unrest in many countries across Europe, Africa, the Middle East and Southeast Asia, with widespread unrest in places that did not seem especially vulnerable to political violence. Events in Ukraine have also challenged previous assumptions about the causes and drivers of unrest and dispute between different communities and nations.
- Terrorism The risk of terrorism has evolved with new methods making it difficult to assess and predict, especially for probabilistic stochastic methods of Man-Made Catastrophe modelling. Recent developments include the growing number of low-key, unsophisticated attacks and the shift in target for these attacks towards non-obvious areas such as workplaces and secondary cities.
- Economic Downturn Covid-19 has severely impacted the global economy, with over a third of the world population being placed on lockdown to prevent the spread of the disease, it has caused severe depreciations in investment markets and vast reductions in consumer activity worldwide.
- Environmental Pollution According to the UN Environment Programme, environmental degradation causes nearly one in four of all deaths worldwide, or 12.6 million people a year, and the widespread destruction of key ecosystems. In addition to the impact on health and environment, pollution also extracts a high economic cost estimated at over \$4.6 trillion (equivalent to 6.2 % global economic output) each year in welfare losses due to pollution.
- Retail Disruption The severe impact of the COVID-19 crisis on the retail industry continues to reverberate more than a year after the pandemic struck the globe. Forced to shutter stores overnight and rapidly escalate their shift to e-commerce, retailers have watched temporary effects, such as grocery hoarding and apparel overstock, gradually give way to new consumer behaviours and business practices that may permanently reshape the industry. As the impact of the COVID-19 crisis starts to clear, the retail landscape looks transformed, with the disruption giving some companies a massive performance jolt as others have been devastated.

Annual Report and Financial Statements 30 November 2021

Notes to the Financial Statements for the year ended 30 November 2021

			=			e to actual r	eserves	Variance	e to actual i	eserves
		25th percentile	75th percentile	90th percentile	25th percentile	75th percentile	90th percentile	25th percentile	75th percentile	90th percentile
Reserves	£'m	£'m	£'m	£'m	£'m	£'m	£'m	%	%	%
Total reserves at 30 November 2021	3,014.1	2,768.5	3,226.3	3,477,0	(245.6)	212,2	462.9	-8.1%	7.0%	15.4%
Total reserves at 30 November 2020	2,863.7	2,639.3	3,062.3	3,285.3	(224.4)	198.6	421.6	-7.8%	6.9%	14.7%

The percentiles shown in the table above are based on our Economic Capital Model which uses reserve risk distributions and correlation assumptions to produce these outputs. In the insurance risk parameterisation process, reserve risk distributions (100,000 simulations) are produced at a line of business level using the claim triangles data. These reserve distributions (by line of business) are then aggregated into total reserve distribution and discussed with the business experts such as Underwriters and Actuaries which provides insights into the business/risk profile and the common risk drivers between the lines of business.

# 22.6 Loss development tables

The loss development tables presented below show the cumulative provisions for insurance claims, whether reported or not, and related loss adjustment expenses arising for each accident year from 2009 onwards. The historical net insurance claims provision for all outstanding claims arising for accident years prior to 2009 are shown cumulatively as one figure in the right hand column. All amounts shown in the tables have been stated at constant exchange rates based on the rates prevailing at 30 November 2021.

The top half of each table shows the estimated ultimate insurance claims losses and related loss adjustment expenses for each accident year presented as at the end of each reporting year. Movements in these provisions arise as additional information becomes available upon which more accurate estimates of the ultimate insurance claims losses can be made.

The lower half of each table shows the cumulative amounts paid against those claims provisions at the end of each reporting year.

Insurance Claims - Gross											
	2012	2013	2014	2015	2016	2017	2018	2019	2020	2021	Total
Accident year	E'm	£'m	£'m	£'m	£'m						
Estimate of ultimate claims costs											
At end of accident year	1,434.2	1,333.5	1,455.5	1,278.7	1,655.0	1,396.2	1,698.1	1,394.7	1,406.6	1,317.2	
One year later	1,275,8	1,217.0	1,366.9	1,341.8	1,605.5	1,491.9	2,291.3	1,380.6	1,400.7	-	
Tw o years later	1,176,9	1,150.1	1,360.1	1,432.2	1,605.7	1,461.7	2,147.9	1,460.2	-		
Three years later	1,206.3	1,112.7	1,419.3	1,487.4	1,566.7	1,518.2	2,145.6	-	-	-	
Four years later	1,203.8	1,177.4	1,658.9	1,502.7	1,621.1	1,533.2	-	-	-	-	
Five years later .	1,230.0	1,173.1	1,598.9	1,521.7	1,621.5		-	-	-	-	
Six years later	1,231.5	1,210.2	1,558.1	1,511.7	(E)	- 6	*	€.	(4)	-	
Seven years later	1,262.9	1,203.9	1,582.9	-			*			2	
Eight years later	1,248.7	1,189.3	-	-		43	≈	2	-		
Nine years later	1,246.5	-	-	-		=5	95 ¥		*	34	
Cumulative claims payments	-	-	-	-	200	*:	₩.	2		14	
At end of accident year	249.0	238.9	378.1	250.2	338.0	229.9	319.2	342.0	249.9	198.8	
One year later	602.5	551.0	760.6	639.8	837.4	665.7	1,063.8	623.3	566.1	- 02	
Tw o years later	771.5	739.1	1,130.4	865.8	1,061.0	905.3	1,411.9	817.6	-	-	
Three years later	893.6	861.7	1,221.5	1,009.5	1,211.1	1,090.0	1,544.1			-	
Four years later	990.4	964_0	1,336.5	1,199.2	1,292.6	1,209.5		-		-	
Five years later	1,042.8	1,041.5	1,389.2	1,301,2	1,348.3	- V	-	-	-	-	
Six years later	1,114.5	1,093.7	1,403.6	1,328.8		100				2	
Seven years later	1,174-4	1,102.1	1,444.2	-	-	1.6			- 3		
Eight years later	1,189.4	1,112.2	_	-		1.2	¥	<b>\$</b>	¥	-	
Nine years later	1,196.2	-	-		: 2	147	5.		0		
Current estimate of cumulative claims	1,246.5	1,189.3	1,582.9	1,511.7	1,621.5	1,533.2	2,145.6	1,460.2	1,400.7	1,317.2	15,008.8
Cumulative payments to date	(1,196.2)	(1,112.2)	(1,444.2)	(1,328.8)	(1,348.3)	(1,209.5)	(1,544.1)	(817.6)	(566.1)	(198.8)	(10,765.8)
Claims liability outstanding	50.3	77.1	138.7	182.9	273.2	323.7	601.5	642.6	834.6	1,118.4	4,243.0
Claims liability for prior years											451.7
Total liability included in Balance SI	neet										4,694.7

Annual Report and Financial Statements 30 November 2021

Notes to the Financial Statements for the year ended 30 November 2021

Insurance Claims - Net of Reinsura					2010						
A1.4 A	2012	2013	2014	2015	2016	2017	2018	2019	2020	2021	Total
Accident year	£'m	£'m	£'m								
Estimate of ultimate claims costs	202.2							700 7	242.0	700.0	
At end of accident year	836.9	901.2	921.2	969,7	935,5	988.2	1,022,3	793.7	812.6	760.0	
One year later	787.8	822,7	868,3	990,5	971,9	989.2	1,072,8	784_1	788.1	-	
Tw o years later	724.3	777.8	892.8	1,064,4	1,020,5	970.2	1,119.9	819.6	-		
Three years later	729.4	757.2	929.7	1,092.2	1,018,9	1,052,1	1,144.6	- 5	2	-	
Four years later	724.0	805.4	950.0	1,087.7	1,065,6	1,080.2	*	E)	2	-	
Five years later	732.2	796.1	927.9	1,133.2	1,066.9	-		20	2	2	
Six years later	736.6	828.5	889.1	1,129.3		-	20	- 2	~		
Seven years later	744.4	825,2	915.8	-	3	-	23	20	2		
⊟ght years later	739.3	816.5		-			2	22	2		
Nine years later	739.7	12		-		100	20	22	2	8	
Cumulative claims payments	-					· ·	21	20	2	1	
At end of accident year	156.6	159.2	166.2	191.6	183.4	170.0	200.2	195.5	159.7	111.8	
One year later	358.1	360.6	413.0	477.3	465.8	457.7	495.2	369.4	322.5		
Tw o years later	466.4	496.1	619.6	654.1	626.5	626.9	649.8	458.4			
Three years later	550.0	591.1	690.8	763.3	740.6	764.7	748.0	-3	- 6		
Four years later	603.1	658.3	747.6	880.3	813.2	855.7	-	- 2	- 3		
Five years later	634.0	716.1	789.3	971.1	848.7		•		8		
Six years later	677.0	753.1	803.7	994.7			-		8		
Seven years later	692.5	759.8	834.7							2	
Eight years later	698.2	767.2		(4)					<u> </u>	-	
Nine years later	703.1	- 3					-				
Current estimate of cumulative claims	739.7	816.5	915.8	1,129.3	1,066.9	1,080.2	1,144.6	819.6	788.1	760.0	9,260.7
Cumulative payments to date	(703.1)	(767.2)	(834.7)	(994.7)	(848.7)	(855.7)	(748.0)	(458.4)	(322.5)	(111.8)	(6,644.8)
Claims liability outstanding	36.6	49.3	81.1	134.6	218.2	224.5	396.6	361.2	465.6	648.2	2,615.9
Claims liability for prior years											398.2
Total liability included in Balance Sh	eet										3,014.1

# 22.7 Movements in technical provisions – unearned premiums

	Gross	Reinsurance	Net
At 30 November 2021	1,200.3	(474.5)	725.8
Foreign exchange movements	(1.4)	(0.7)	(2.1)
Less: premiums earned during the year	(2,325.9)	1,145.2	(1,180.7)
Premiums written during the year	2,445.4	(1,210.3)	1,235.1
At 1 December 2020	1,082.2	(408.7)	673.5
Premiums - movement in 2021	£'m	£'m	£'m
in the second second	Gross	Reinsurance	Net

	Gross	Reinsurance	Net
Premiums - movement in 2020	£'m	£'m	£'m
At 1 December 2019	1,057.4	(397.7)	659.7
Premiums written during the year	2,249.7	(1,062.5)	1,187.2
Less: premiums earned during the year	(2,220.6)	1,051.2	(1,169.4)
Foreign exchange movements	(4.3)	0.3	(4.0)
At 30 November 2020	1,082.2	(408.7)	673.5

# 23 CURRENT AND DEFERRED TAXATION

# 23.1 Current tax

		15	30 November	30 November	
Current tax			2021	2020	
	3		£'m	£'m	
Current tax asset				4.5	
Current tax liability			(6.3)		
Net current tax	V		(6.3)	4.5	

Current tax assets and liabilities are recoverable/payable within one year.

Annual Report and Financial Statements 30 November 2021

Notes to the Financial Statements for the year ended 30 November 2021

# 23.2 Analysis of deferred tax

	30 November	30 November
	2021	2020
Net deferred tax breakdown	£'m	£'m
Insurance reserves	0.0	(3.8)
Property, plant and equipment	9.0	5.8
Pensions and similar obligations	(8.0)	(5.5)
Other assets/(liabilities)	(9.9)	(29.5)
Losses		29.1
Net deferred tax (liability)/asset	(8.9)	(3.9)

Deferred tax assets and liabilities are recoverable/payable after more than one year

The Company has unrecognised deferred tax in respect of further gross losses carried forward of £14m (2020: £14m). The losses originated in Fuji International Company Limited and had been transferred to AIGUK in the year ended 30 November 2018. No deferred tax has been recognised in respect of the losses as their utilisation is uncertain.

# **24 CREDITORS**

		30 November	30 November
		2021	2020
	¥(	£'m	£'m
Insurance payables arising out of direct insurance operations:			
Due to intermediaries		117.1	79.2
		117.1	79.2
Insurance payables arising out of reinsurance operations			
Due to policyholders		256.7	196.3
Due to related parties		154.2	133.7
		410.9	330.0
Other creditors including tax and social security			
Due to related parties		256.2	181.2
Other		209.2	48.1
Assets held as collateral - related parties		2.8	3.7
	*	468.2	233.0
Total creditors		996.2	642.2
Amounts to be settled within one year		993.4	638.5
Amounts to be settled more than one year		2.8	3.7
		996.2	642.2

# 25 CONTINGENT LIABILITIES

The ultimate parent company, AIG Inc. offers a share-based payment scheme whereby share-based awards are given to certain employees and directors of AIGUK. These are granted by AIG Inc and the shares have a vesting period of three years, after which recipients still employed by AIG are entitled to receive their shares.

Annual Report and Financial Statements 30 November 2021

Notes to the Financial Statements for the year ended 30 November 2021

As the Company itself is not a party to these awards and has no obligation to discharge the share-based payment awards as they vest, they are classified as equity-settled share-based payments in the Financial Statements of the Company. There is no liability during the vesting period as there is no certainty that settlement will occur being that the vesting requirement is that the employee remains an employee at the vesting date and this is not within the control of the Company. On this basis, the obligation only crystalises at the vesting date when the conditions have been satisfied. For this reason, this is disclosed as a contingent liability.

# **26 GUARANTEES AND COLLATERAL**

During the year the Company has been party to various guarantees against the non-payment of contractual obligations, and as a requirement to write public tender business in the US and South Africa. These include automatically extending standby letters of credit which are callable on demand and are issued on the Company's behalf to guarantee the obligations under the respective contract terms including that of another AIG Group company AIG South Africa Ltd. As the likelihood of payments being made under these arrangements is currently remote no associated liabilities have been recognised in the Balance Sheet at 30 November 2021 (30 November 2020: £nil).

A charge, in favour of J.P. Morgan Chase Bank NA, London Branch (the 'Custodian') exists over any cash or securities held by the Custodian as security for:

- a. all obligations of the Company to reimburse the Custodian for any irrevocable commitments to pay for or deliver securities incurred by the Custodian in carrying out instructions under the relevant Custodian Agreement; and
- b. all other present and future obligations to repay the Custodian.

In addition to the above, there is an agreement where collateral is held in trust with Investors Services Trust, Deutsche Bank Trust Company Americas, and the Bank of New York Mellon valued at £330.6 million (30 November 2020: £314.7 million):

# 27 OPERATING LEASE COMMITMENTS

At 30 November 2021, the Company had annual commitments in respect of non-cancellable operating leases. The Company is committed to payments in 2022 which are expected to be £1.5 million (2020: £1.6 million). The total of future minimum lease payments under non-cancellable operating leases on land and buildings is £7.7 million (2020: £2.9 million), as analysed in the table below:

	Later than one year and					
Future minimum lease payments	Not	later than in one year £'m	ot later than five years £'m	Later than five years £'m	Total £'m	
At 30 November 2021		1.5	2.9	3.3	7.7	
At 30 November 2020		1.6	1.3	3.3	6.2	

The above include the 2020 and 2021 lease amounts due to City Of London in respect of lease for the land on which the Fenchurch Street Office is located.

The Company expects to receive total future sublease payments of £4.8 million (2020: £5.1 million) in relation to non-cancellable operating leases on properties. An amount of £1.5m expected in one year and £3.3m between 2 to 5 years.

Annual Report and Financial Statements 30 November 2021

Notes to the Financial Statements for the year ended 30 November 2021

# 28 PARENT UNDERTAKINGS

The Company is a wholly owned subsidiary of AIG Holdings Europe Limited, an entity incorporated in the United Kingdom and registered as 09976229 which owns 100% (2020: 100%) of the share capital.

The ultimate parent undertaking and controlling party is American International Group Inc. ('AIG Inc.'), a company incorporated in the State of Delaware, United States of America. The Company is consolidated into the financial statements of AIG Inc. which forms the smallest and largest group to consolidate these financial statements at 30 November 2021. The registered address of AIG Inc. is 175 Water Street, New York, NY10038. Copies of the ultimate parent company's consolidated financial statements may be obtained from The Secretary, American International Group UK Limited, The AIG Building, 58 Fenchurch Street, London EC3M 4AB.

# 29 EVENTS AFTER THE REPORTING YEAR

Effective from 1st December 2021, the Company introduced an Adverse Development Cover ("ADC") between AIGUK and National Union Fire Insurance Company of Pittsburgh PA. The ADC will protect the Company against a deterioration in the claims reserves by more than a pre-determined amount and so will reduce reserve risk and rebalance the risk profile.

### Other Events after the Reporting Year

Following the Russian invasion of Ukraine on 24 February 2022, the impact of the current economic and political uncertainty on individuals and businesses could lead to policyholder claims across a number of classes of business. The Company has potential exposure to this in various classes of business, including but not limited to Marine, Aviation, Transport, Fire and other damage to property, Third Party Liability, Credit and Assistance. There is a high degree of uncertainty in relation to the value of potential insured losses.

There has also been volatility in financial markets due to this event. Whilst there is uncertainty as to the future economic impact of this event, the Company does not hold any investments directly in Russia or Ukraine.

Company Registration No: 10737370

Page 109 of 109